SIEMENS

Data sheet

3UF7121-1AA01-0



Current/voltage measuring module for dry-running protection of centrifugal pumps in hazardous areas; set current 3 ... 40 A, voltage measurement up to 690 V, width 45 mm, straight-through transformer

product brand name	SIRIUS
product designation	Current/voltage measuring module
General technical data	
product function	
current measurement	Yes
 voltage measurement 	Yes
 active power measurement 	Yes
 energy measurement 	Yes
 frequency measurement 	Yes
 active power monitoring for pump dry-run according to Ignition protection type Ex b 	Yes
measuring procedure for current measurement	TRMS
current measuring range extension with external current transformers	Yes
measuring procedure for voltage measurement	TRMS
measurable supply voltage between the line conductors at AC maximum rated value	690 V
line conductors and neutral conductors internal resistance for voltage measurement	RC-based voltage divider
product component	
 input for thermistor connection 	No
consumed active power	0.5 W
insulation voltage	
 with degree of pollution 3 at AC rated value 	690 V
for wires of main circuit according to IEC 60947-1 rated value	6 kV
surge voltage resistance rated value	6 000 V
protection class IP	IP20
shock resistance according to IEC 60068-2-27	15g / 11 ms; with basic unit snapped on
Substance Prohibitance (Date)	05/28/2009
SVHC substance name	Blei - 7439-92-1 Bleimonoxid (Bleioxid) - 1317-36-8 2-Methyl-1-(4-methylthiophenyl)-2-morpho - 71868-10-5
certificate of suitability	
• IECEx	Yes; IECEx PTB 18.0004X
 according to ATEX directive 2014/34/EU 	BVS 06 ATEX F001, PTB 18 ATEX 5003 X
 according to UKCA 	ITS21UKEX0464, ITS21UKEX0455X
explosion device group and category according to ATEX directive 2014/34/EU	II (2) G, II (2) D, I (M2) / I (1G/M2), II (1/2) G, II (1G/2D)
Electromagnetic compatibility	
EMC emitted interference according to IEC 60947-1	class A
EMC immunity according to IEC 60947-1	corresponds to degree of severity 3
conducted interference	

 due to burst according to IEC 61000-4-4 	2 kV
 due to conductor-earth surge according to IEC 61000-4-5 	2 kV
 due to conductor-conductor surge according to IEC 61000-4-5 	1 kV
field-based interference according to IEC 61000-4-3	10 V/m
Inputs/ Outputs	
number of outputs as contact-affected switching element	0
Protective and monitoring functions	
product function	
 power factor monitoring 	Yes
ground-fault monitoring	Yes
voltage detection	Yes
trip class	CLASS 5E
product function	
current detection	Yes
 overload protection 	Yes
Precision	
measuring precision	
of frequency measurement	+/- 1.5 %, 2.25 A 80 A, 0.85 x 110 V 1.1 x 690 V (line-to-line voltages), cos
· · · · · · · · · · · · · · · · · · ·	phi (0.51), 50/60 Hz, 25 °C
for current measurement 1	+/- 1.5 %, in range 2.25 A 80 A, in range 0.85 x 110 V 1.1 x 690 V (line-to-line voltages), 50/60 Hz, 25 $^\circ C$
• for current measurement 2	+/- 3%, in range 80 A 320 A, in range 0.85 x 110 V 1.1 x 690 V (line-to-line voltages), 50/60 Hz, 25 $^\circ\text{C}$
 for voltage measurement 1 	+/- 1.5 %, in range 0.85 x 110 V 1.1 x 690 V (line-to-line voltages), 50/60 Hz, 25 $^\circ\mathrm{C}$
• at cos phi-measurement 1	+/- 1.5 %, 7.5 A 230 A, 0.85 x 110 V 1.1 x 690 V (line-to-line voltages), cos phi (0.51), 50/60 Hz, 25 $^\circ\text{C}$
• at cos phi-measurement 2	+/- 5%, 80 A 320 A, 0.85 x 110 V 1.1 x 690 V (line-to-line voltages), cosphi (0.51), 50/60 Hz, 25 $^\circ C$
 at active power measurement 1 	+/- 5%, 7.5 A 230 A, 0.85 x 110 V 1.1 x 690 V (line-to-line voltages), cosphi (0.51), 50/60 Hz, 25 $^\circ\text{C}$
• at active power measurement 2	+/- 10%, 80 A 320 A, 0.85 x 110 V 1.1 x 690 V (line-to-line voltages), cosphi (0.51), 50/60 Hz, 25 $^\circ\mathrm{C}$
 at energy measurement 1 	+/- 5%, 2.25 A 80 A, 0.85 x 110 V 1.1 x 690 V (line-to-line voltages), cosphi (0.51), 50/60 Hz, 25 $^\circ\text{C}$
 at energy measurement 2 	+/- 10%, 80 A 320 A, 0.85 x 110 V 1.1 x 690 V (line-to-line voltages), cosphi (0.51), 50/60 Hz, 25 $^\circ\text{C}$
 at apparent power measurement 1 	+/- 3%, 2.25 A 80 A, 0.85 x 110 V 1.1 x 690 V (line-to-line voltages), cos- phi (0.51), 50/60 Hz, 25 °C
at apparent power measurement 2	+/- 5 %, 80 A 320 A, 0.85 x 110 V 1.1 x 690 V (line-to-line voltages), cos phi (0.51), 50/60 Hz, 25 °C
accuracy of ground-fault monitoring	In the range 30 % 120 %/Is: +/- 10 % (Class CI-A), in range 15 % 30 % le: +/- 25 % (Class CI-B), both values acc. to IEC 60947-1 Annex T
temperature drift per °C	0.01 %/°C; Reference temperature: 25°C
measured variable frequency	45 65 Hz
Installation/ mounting/ dimensions	
mounting position	any
fastening method	screw and snap-on mounting
height	84 mm
width	45 mm
depth	64 mm
required spacing	00 mm
• top	30 mm
• bottom	30 mm
• left	0 mm
• right	0 mm
diameter of inlet opening	7.5 mm
diameter of inlet opening for current measurement	7.5 mm
Connections/ Terminals	
type of electrical connection at the measurement inputs for voltage	screw-type terminals
type of connectable conductor cross-sections at the measurement inputs for voltage	$4v_{1}(0.05 - 0.5 \text{ mm}^{2}) 0v_{1}(0.05 - 4.0 \text{ mm}^{2})$
 finely stranded with core end processing 	1x (0.25 2.5 mm²), 2x (0.25 1.0 mm²)

• solid	1x (0.25 2.5 mm ²), 2x (0.25 1.0 mm ²)
 for AWG cables solid for AWG cables stranded 	1x (24 14), 2x (24 18)
for AWG cables stranded	1x (20 14), 2x (20 16)
tightening torque at the measurement inputs for voltage	0.5 0.6 N·m
tightening torque [lbf·in] at the measurement inputs for voltage	4.4 5.3 lbf·in
Ambient conditions	
installation altitude at height above sea level	
• 1 maximum	2 000 m
• 2 maximum	3 000 m; max. +50 °C (no protective separation)
• 3 maximum	4 000 m; max. +40 °C (no protective separation)
ambient temperature	
during operation	-25 +60 °C
during storage	-40 +80 °C
during transport	-40 +80 °C
environmental category	
during operation according to IEC 60721	3K6 (no formation of ice, no condensation, relative humidity 10 95%), 3C3 (no salt mist), 3S2 (sand must not get into the devices), 3M6
during storage according to IEC 60721	1K6 (no condensation, relative humidity 10 95%), 1C2 (no salt mist), 1S2 (sand must not get into the devices), 1M4
during transport according to IEC 60721	2K2, 2C1, 2S1, 2M2
relative humidity during operation	10 95 %
Short-circuit protection	
product function short circuit protection	No
Galvanic isolation	
(electrically) protective separation according to IEC 60947-1	All circuits with protective separation (double creepage paths and clearances), the information in the "Protective Separation" test report, No. A0258, must be observed (link see further information)
Main circuit	
number of poles for main current circuit	3
adjustable current response value current of the current- dependent overload release	3 40 A
operating voltage	
• at AC	
— at 50 Hz rated value	110 690 V
— at 60 Hz rated value	110 690 V
operating frequency rated value	50 60 Hz
Control circuit/ Control	
type of voltage	AC
inrush current maximum	400 A; 10 x lo
Approvals Certificates	
General Product Approval	
Cenfirmation EG-Konf.	
EMC For use in hazardous locations	
	Explosion Protection Certificate
Test Certificates	Marine / Shipping
Type Test Certific- Special Test Certific- Special Test Certific- ates/Test Report ate ate	ertific- ABS

Subject to change without notice © Copyright Siemens



Confirmation

Further information

Siemens has decided to exit the Russian market (see here).

https://press.siemens.com/global/en/pressrelease/siemens-wind-down-russian-business

Siemens is working on the renewal of the current EAC certificates.

Please contact your local Siemens office on the status of validity of the EAC certification if you intend to import or offer to supply these products to an EAC relevant market (other than the sanctioned EAEU member states Russia or Belarus).

Information on the packaging

https://support.industry.siemens.com/cs/ww/en/view/109813875

Information- and Downloadcenter (Catalogs, Brochures,...)

https://www.siemens.com/ic10

Industry Mall (Online ordering system)

https://mall.industry.siemens.com/mall/en/en/Catalog/product?mlfb=3UF7121-1AA01-0

Cax online generator

http://support.automation.siemens.com/WW/CAXorder/default.aspx?lang=en&mlfb=3UF7121-1AA01-0

Service&Support (Manuals, Certificates, Characteristics, FAQs,...)

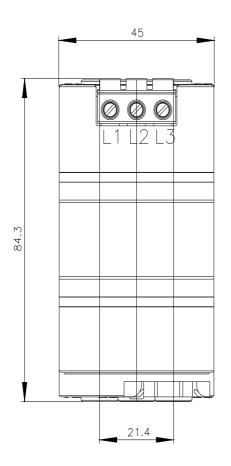
https://support.industry.siemens.com/cs/ww/en/ps/3UF7121-1AA01-0

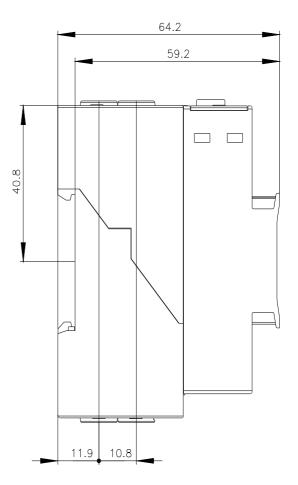
Image database (product images, 2D dimension drawings, 3D models, device circuit diagrams, EPLAN macros, ...)

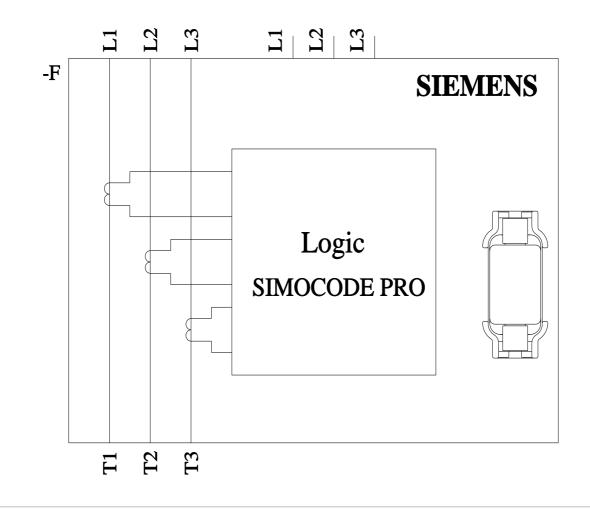
http://www.automation.siemens.com/bilddb/cax_de.aspx?mlfb=3UF7121-1AA01-0&lang=en

Test report No. A0258, protective separation

https://support.industry.siemens.com/cs/ww/en/view/109748152







last modified:

8/16/2023 🖸