## **Data sheet**



holder, 3-way, plastic, 1 NO+1 NC, LED module, blue, 6-24 V AC/DC, screw terminal

product brand name	SIRIUS ACT	
product designation	Holders	
design of the product	holder for plastic	
product type designation	3SU1	
manufacturer's article number		
of supplied contact module	3SU1400-1AA10-1FA0	
of supplied contact module at position 1	3SU1400-1AA10-1FA0	
of supplied LED module	3SU1401-1BG50-1AA0	
<ul> <li>of the supplied holder</li> </ul>	3SU1500-0AA10-0AA0	
Actuator		
design of the actuating element	3-way with module	
number of contact modules	1	
Holder		
material of the holder	Plastic	
Display		
number of LED modules	1	
General technical data		
product function positive opening	Yes	
product component		
• diode	Yes	
lamp transformer	No	
• light source	Yes	
series resistor	No	
insulation voltage rated value	320 V	
degree of pollution	3	
surge voltage resistance rated value	4 kV	
protection class IP of the terminal	IP20, clamping screw tightened	
shock resistance		
<ul> <li>according to IEC 60068-2-27</li> </ul>	sinusoidal half-wave 15g / 11 ms	
for railway applications according to EN 61373	Category 1, Class B	
vibration resistance		
• according to IEC 60068-2-6	10 500 Hz: 5g	
for railway applications according to EN 61373	Category 1, Class B	
operating frequency maximum	3 600 1/h	
mechanical service life (operating cycles) typical	10 000 000	
thermal current	10 A	
reference code according to IEC 81346-2	U	
continuous current of the C characteristic MCB	10 A; for a short-circuit current smaller than 400 A	
continuous current of the quick DIAZED fuse link	10 A	
continuous current of the DIAZED fuse link gG	10 A	

Substance Prohibitance (Date)	10/01/2014		
SVHC substance name	Bleimonoxid (Bleioxid) - 1317-36-8		
	2-Methyl-1-(4-methylthiophenyl)-2-morpho - 71868-10-5 2,2',6,6'-Tetrabrom-4,4'-isopropylidendi - 79-94-7		
operating voltage			
• at AC			
— at 50 Hz rated value	6 24 V		
— at 60 Hz rated value	6 24 V		
at DC rated value	6 24 V		
Power Electronics			
contact reliability	One maloperation per 100 million (17 V, 5 mA), one maloperation per 10 million (5 V, 1 mA)		
Control circuit/ Control			
inrush current of LED module maximum	2 A		
Auxiliary circuit			
design of the contact of auxiliary contacts	Silver alloy		
number of NC contacts for auxiliary contacts	1		
number of NO contacts for auxiliary contacts	1		
operational current at AC-15 at 230 V rated value	6 A		
Connections/ Terminals			
type of electrical connection			
of modules and accessories	Screw-type terminal		
type of connectable conductor cross-sections	S. S. T. GPO Communication		
solid with core end processing	2x (0.5 0.75 mm²)		
solid without core end processing     finally stranded with ears and processing	2x (1.0 1.5 mm²)		
finely stranded with core end processing	2x (0.5 1.5 mm²)		
finely stranded without core end processing	2x (1,0 1,5 mm²)		
• for AWG cables	_ 2x (18 14)		
tightening torque of the screws in the bracket	1 1.2 N⋅m		
tightening torque			
with screw-type terminals	0.8 0.9 N·m		
Lamp			
type of light source	LED		
color of the light source	blue		
light intensity	280 710 mcd		
Ambient conditions			
ambient temperature			
during operation	-25 +70 °C		
during storage	-40 +80 °C		
environmental category during operation according to IEC 60721	$3\text{M6},3\text{S2},3\text{B2},3\text{K6}$ (with relative air humidity of 10 $\dots$ 95%, no condensation in operation permitted)		
Environmental footprint			
Environmental Product Declaration(EPD)	Yes		
Global Warming Potential [CO2 eq] total	0.787 kg		
Global Warming Potential [CO2 eq] during manufacturing	0.566 kg		
Global Warming Potential [CO2 eq] during operation	0.235 kg		
global warming potential [CO2 eq] after end of life	-0.015 kg		
Installation/ mounting/ dimensions			
fastening method	front plate mounting		
<ul> <li>of modules and accessories</li> </ul>	Front plate mounting		
height	40 mm		
width	30 mm		
	round		
shape of the installation opening	30 mm		
shape of the installation opening installation width	30 mm		
	30 mm 71.8 mm		
installation width			
installation width installation depth	71.8 mm		





Confirmation







Test Certificates	other	Environment
-------------------	-------	-------------

Type Test Certificates/Test Report

Special Test Certificate

Confirmation
Environmental Confirmations

## Further information

Siemens has decided to exit the Russian market (see here).

https://press.siemens.com/global/en/pressrelease/siemens-wind-down-russian-business

Siemens is working on the renewal of the current EAC certificates.

Please contact your local Siemens office on the status of validity of the EAC certification if you intend to import or offer to supply these products to an EAC relevant market (other than the sanctioned EAEU member states Russia or Belarus).

Information on the packaging

https://support.industry.siemens.com/cs/ww/en/view/109813875

Information- and Downloadcenter (Catalogs, Brochures,...)

https://www.siemens.com/ic10

Industry Mall (Online ordering system)

https://mall.industry.siemens.com/mall/en/en/Catalog/product?mlfb=3SU1501-1AG50-1FA0

Cax online generator

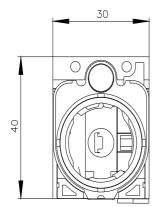
http://support.automation.siemens.com/WW/CAXorder/default.aspx?lang=en&mlfb=3SU1501-1AG50-1FA0

Service&Support (Manuals, Certificates, Characteristics, FAQs,...)

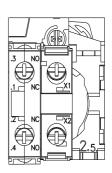
https://support.industry.siemens.com/cs/ww/en/ps/3SU1501-1AG50-1FA0

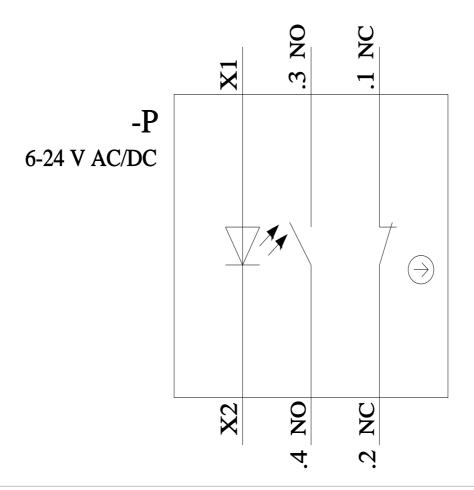
Image database (product images, 2D dimension drawings, 3D models, device circuit diagrams, EPLAN macros, ...)

http://www.automation.siemens.com/bilddb/cax\_de.aspx?mlfb=3SU1501-1AG50-1FA0&lang=en









last modified: 11/8/2023 🖸