SIEMENS

Data sheet

3SU1501-1AG20-1CA0



holder, 3-way, plastic, 1 NC, LED module, red, 6-24 V AC/DC, screw terminal

product brand name	SIRIUS ACT
product designation	Holders
design of the product	holder for plastic
product type designation	3SU1
manufacturer's article number	
of supplied contact module	3SU1400-1AA10-1CA0
 of supplied contact module at position 1 	3SU1400-1AA10-1CA0
of supplied LED module	3SU1401-1BG20-1AA0
of the supplied holder	3SU1500-0AA10-0AA0
Actuator	
design of the actuating element	3-way with module
number of contact modules	1
Holder	
material of the holder	Plastic
Display	
number of LED modules	1
General technical data	
product function positive opening	Yes
product component	
• diode	Yes
lamp transformer	No
• light source	Yes
series resistor	No
insulation voltage rated value	320 V
degree of pollution	3
surge voltage resistance rated value	4 kV
protection class IP of the terminal	IP20
shock resistance	
• according to IEC 60068-2-27	sinusoidal half-wave 15g / 11 ms
for railway applications according to EN 61373	Category 1, Class B
vibration resistance	
• according to IEC 60068-2-6	10 500 Hz: 5g
for railway applications according to EN 61373	Category 1, Class B
operating frequency maximum	3 600 1/h
mechanical service life (operating cycles) typical	10 000 000
thermal current	10 A
reference code according to IEC 81346-2	U
continuous current of the C characteristic MCB	10 A; for a short-circuit current smaller than 400 A
continuous current of the quick DIAZED fuse link	10 A
continuous current of the DIAZED fuse link gG	10 A

Substance Prohibitance (Date)	10/01/2014		
SVHC substance name	Bleimonoxid (Bleioxid) - 1317-36-8 2-Methyl-1-(4-methylthiophenyl)-2-morpho - 71868-10-5 2,2',6,6'-Tetrabrom-4,4'-isopropylidendi - 79-94-7		
operating voltage			
• at AC			
— at 50 Hz rated value	6 24 V		
— at 60 Hz rated value	6 24 V		
at DC rated value	6 24 V		
Power Electronics			
contact reliability	One maloperation per 100 million (17 V, 5 mA), one mal	operation per 10 million	
	(5 V, 1 mA)	operation per 10 million	
Control circuit/ Control			
inrush current of LED module maximum	2 A		
Auxiliary circuit			
design of the contact of auxiliary contacts	Silver alloy		
number of NC contacts for auxiliary contacts	1		
number of NO contacts for auxiliary contacts	0		
operational current at AC-15 at 230 V rated value	6 A		
Connections/ Terminals			
type of electrical connection			
of modules and accessories	Screw-type terminal		
type of connectable conductor cross-sections			
solid with core end processing	2x (0.5 0.75 mm²)		
solid without core end processing	2x (1.0 1.5 mm²)		
finely stranded with core end processing	2x (0.5 1.5 mm²)		
	2x (1,0 1,5 mm²)		
finely stranded without core end processing for AWC applies			
• for AWG cables	2x (18 14)		
tightening torque of the screws in the bracket	1 1.2 N·m		
tightening torque	0.0 0.0 N		
with screw-type terminals	0.8 0.9 N·m		
Lamp			
type of light source	LED .		
color of the light source	red		
light intensity	450 1 120 mcd		
Ambient conditions			
ambient temperature			
 during operation 	-25 +70 °C		
during storage	-40 +80 °C		
environmental category during operation according to IEC 60721	3M6, 3S2, 3B2, 3K6 (with relative air humidity of 10 9 operation permitted)	5%, no condensation in	
Environmental footprint	operation permitted)	_	
	Vac		
Environmental Product Declaration(EPD)		Yes	
Global Warming Potential [CO2 eq] total		0.787 kg	
Global Warming Potential [CO2 eq] during manufacturing	0.566 kg		
Global Warming Potential [CO2 eq] during operation	0.235 kg		
global warming potential [CO2 eq] after end of life	-0.015 kg	-0.015 kg	
Installation/ mounting/ dimensions			
fastening method	front plate mounting	front plate mounting	
of modules and accessories	Front plate mounting	Front plate mounting	
height	40 mm	40 mm	
width	30 mm		
shape of the installation opening	round		
installation width	30 mm		
installation depth	49.8 mm		
thickness of the front plate usable	1 6 mm		
Approvals Certificates			
General Product Approval		Declaration of Conformity	



Confirmation









Declaration of Conformity

Test Certificates

other

Environment



Special Test Certificate

Type Test Certificates/Test Report Confirmation

Environmental Confirmations

Further information

Siemens has decided to exit the Russian market (see here).

https://press.siemens.com/global/en/pressrelease/siemens-wind-down-russian-business

Siemens is working on the renewal of the current EAC certificates.

Please contact your local Siemens office on the status of validity of the EAC certification if you intend to import or offer to supply these products to an EAC relevant market (other than the sanctioned EAEU member states Russia or Belarus).

Information on the packaging

https://support.industry.siemens.com/cs/ww/en/view/109813875

Information- and Downloadcenter (Catalogs, Brochures,...)

https://www.siemens.com/ic10

Industry Mall (Online ordering system)

https://mall.industry.siemens.com/mall/en/en/Catalog/product?mlfb=3SU1501-1AG20-1CA0

Cax online generator

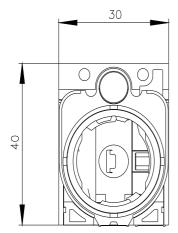
http://support.automation.siemens.com/WW/CAXorder/default.aspx?lang=en&mlfb=3SU1501-1AG20-1CA0

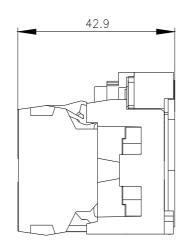
Service&Support (Manuals, Certificates, Characteristics, FAQs,...)

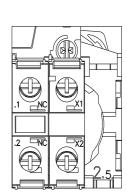
https://support.industry.siemens.com/cs/ww/en/ps/3SU1501-1AG20-1CA0

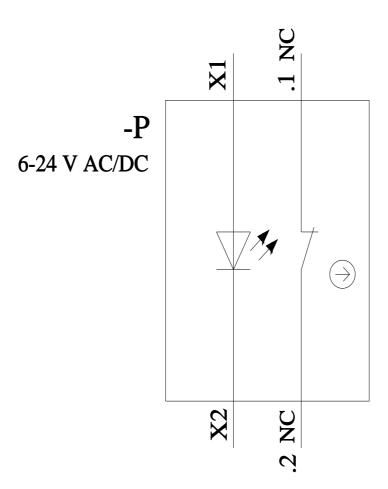
Image database (product images, 2D dimension drawings, 3D models, device circuit diagrams, EPLAN macros, ...)

http://www.automation.siemens.com/bilddb/cax_de.aspx?mlfb=3SU1501-1AG20-1CA0&lang=en









last modified: 11/8/2023 🖸