SIEMENS

Data sheet

3SU1501-1AG00-1FA0



holder, 3-way, plastic, 1 NO+1 NC, LED module, amber, 6-24 V AC/DC, screw terminal

product brand name	SIRIUS ACT	
product designation	Holders	
design of the product	holder for plastic	
product type designation	3SU1	
manufacturer's article number		
 of supplied contact module 	<u>3SU1400-1AA10-1FA0</u>	
 of supplied contact module at position 1 	<u>3SU1400-1AA10-1FA0</u>	
 of supplied LED module 	<u>3SU1401-1BG00-1AA0</u>	
 of the supplied holder 	<u>3SU1500-0AA10-0AA0</u>	
Actuator		
design of the actuating element	3-way with module	
number of contact modules	1	
Holder		
material of the holder	Plastic	
Display		
number of LED modules	1	
General technical data		
product function positive opening	Yes	
product component		
• diode	Yes	
lamp transformer	No	
light source	Yes	
series resistor	No	
insulation voltage rated value	320 V	
degree of pollution	3	
surge voltage resistance rated value	4 kV	
protection class IP of the terminal	IP20, clamping screw tightened	
shock resistance		
 according to IEC 60068-2-27 	sinusoidal half-wave 15g / 11 ms	
 for railway applications according to EN 61373 	Category 1, Class B	
vibration resistance		
 according to IEC 60068-2-6 	10 500 Hz: 5g	
 for railway applications according to EN 61373 	Category 1, Class B	
operating frequency maximum	3 600 1/h	
mechanical service life (operating cycles) typical	10 000 000	
thermal current	10 A	
reference code according to IEC 81346-2	U	
continuous current of the C characteristic MCB	10 A; for a short-circuit current smaller than 400 A	
continuous current of the quick DIAZED fuse link	10 A	
continuous current of the DIAZED fuse link gG	10 A	

Substance Prohibitance (Date)	10/01/2014	
SVHC substance name	Bleimonoxid (Bleioxid) - 1317-36-8	
	2-Methyl-1-(4-methylthiophenyl)-2-morpho - 71868-10-5 2,2',6,6'-Tetrabrom-4,4'-isopropylidendi - 79-94-7	
operating voltage		
• at AC		
— at 50 Hz rated value	6 24 V	
— at 60 Hz rated value	6 24 V	
• at DC rated value	6 24 V	
Power Electronics		
contact reliability	One maloperation per 100 million (17 V, 5 mA), one maloperation per 10 million (5 V, 1 mA)	
Control circuit/ Control	()	
inrush current of LED module maximum	2 A	
Auxiliary circuit		
design of the contact of auxiliary contacts	Silver alloy	
number of NC contacts for auxiliary contacts	1	
number of NO contacts for auxiliary contacts	1	
operational current at AC-15 at 230 V rated value	6 A	
Connections/ Terminals		
type of electrical connection		
of modules and accessories	Screw-type terminal	
type of connectable conductor cross-sections	olicw-type terminal	
51 51	$2 \times (0.5 - 0.75 \text{ mm}^2)$	
solid with core end processing	2x (0.5 0.75 mm ²)	
 solid without core end processing finally stranded with easy and processing 	2x (1.0 1.5 mm ²)	
finely stranded with core end processing	2x (0.5 1.5 mm ²)	
finely stranded without core end processing	2x (1,0 1,5 mm ²)	
• for AWG cables	2x (18 14)	
tightening torque of the screws in the bracket	1 1.2 N·m	
tightening torque	00 00N	
with screw-type terminals Lamp	0.8 0.9 N·m	
type of light source	LED	
color of the light source	amber	
light intensity	450 1 120 mcd	
Ambient conditions	+30 1 120 mou	
ambient temperature	05 170 °C	
during operation	-25 +70 °C	
• during storage	-40 +80 °C	
environmental category during operation according to IEC 60721	3M6, 3S2, 3B2, 3K6 (with relative air humidity of 10 95%, no condensation in operation permitted)	
Environmental footprint		
Environmental Product Declaration(EPD)	Yes	
Global Warming Potential [CO2 eq] total	0.787 kg	
Global Warming Potential [CO2 eq] during manufacturing	0.566 kg	
Global Warming Potential [CO2 eq] during operation	0.235 kg	
global warming potential [CO2 eq] after end of life	-0.015 kg	
Installation/ mounting/ dimensions		
fastening method	front plate mounting	
 of modules and accessories 	Front plate mounting	
	40 mm	
height	30 mm	
height width		
	round	
width	round 30 mm	
width shape of the installation opening		
width shape of the installation opening installation width	30 mm	
width shape of the installation opening installation width installation depth	30 mm 71.8 mm	



Test Certificates		other	Environment	
<u>Special Test Certific-</u> <u>ate</u>	<u>Type Test Certific-</u> ates/Test Report	Confirmation	Environmental Con- firmations	

Further information

Siemens has decided to exit the Russian market (see here).

https://press.siemens.com/global/en/pressrelease/siemens-wind-down-russian-business

Siemens is working on the renewal of the current EAC certificates.

Please contact your local Siemens office on the status of validity of the EAC certification if you intend to import or offer to supply these products to an EAC relevant market (other than the sanctioned EAEU member states Russia or Belarus).

Information on the packaging

https://support.industry.siemens.com/cs/ww/en/view/109813875

Information- and Downloadcenter (Catalogs, Brochures,...)

https://www.siemens.com/ic10

Industry Mall (Online ordering system)

https://mall.industry.siemens.com/mall/en/en/Catalog/product?mlfb=3SU1501-1AG00-1FA0

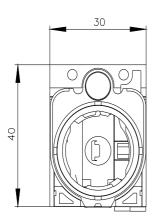
Cax online generator

http://support.automation.siemens.com/WW/CAXorder/default.aspx?lang=en&mlfb=3SU1501-1AG00-1FA0

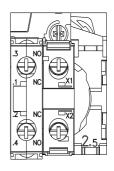
Service&Support (Manuals, Certificates, Characteristics, FAQs,...)

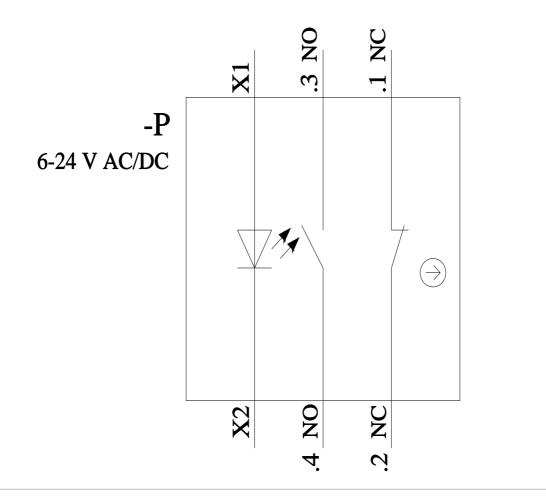
https://support.industry.siemens.com/cs/ww/en/ps/3SU1501-1AG00-1FA0

Image database (product images, 2D dimension drawings, 3D models, device circuit diagrams, EPLAN macros, ...) http://www.automation.siemens.com/bilddb/cax_de.aspx?mlfb=3SU1501-1AG00-1FA0&lang=en









last modified:

11/8/2023 🖸