SIEMENS

Data sheet

3SU1400-2AA10-1CA0



Contact module with 1 contact element, 1 NC, screw-type terminal, for floor mounting, Minimum order quantity 5 or a multiple thereof

product brand name	SIRIUS ACT		
product designation	Contact module		
product type designation	3SU1		
Contact block/ lampholder			
socket design	other		
General technical data			
product function positive opening	Yes		
insulation voltage rated value	500 V		
degree of pollution	3		
type of voltage			
 of the operating voltage 	AC/DC		
 of the input voltage 	AC/DC		
surge voltage resistance rated value	6 kV		
protection class IP			
• of the enclosure	IP40		
of the terminal	IP20		
shock resistance			
 according to IEC 60068-2-27 	sinusoidal half-wave 15g / 11 ms		
 for railway applications according to EN 61373 	Category 1, Class B		
vibration resistance			
 according to IEC 60068-2-6 	10 500 Hz: 5g		
 for railway applications according to EN 61373 	Category 1, Class B		
operating frequency maximum	3 600 1/h		
mechanical service life (operating cycles) typical	10 000 000		
electrical endurance (operating cycles) typical	10 000 000		
thermal current	10 A		
reference code according to IEC 81346-2	S		
continuous current of the C characteristic MCB	10 A		
Substance Prohibitance (Date)	10/01/2014		
operating voltage			
• at AC			
— at 50 Hz rated value	5 500 V		
— at 60 Hz rated value	5 500 V		
at DC rated value	5 500 V		
Power Electronics			
contact reliability	One maloperation per 100 million (17 V, 5 mA), one maloperation per 10 million (5 V, 1 mA)		
Auxiliary circuit			
design of the contact of auxiliary contacts	Silver alloy		
number of NC contacts for auxiliary contacts	1		

 lagging switching 	0
number of NO contacts for auxiliary contacts	0
leading contact	0
operational current at AC-12	•
at 24 V rated value	10 A
at 48 V rated value	10 A
at 110 V rated value	10 A
• at 230 V rated value	8 A
• at 400 V rated value	8 A
operational current at AC-15	
at 24 V rated value	6 A
at 48 V rated value	6 A
at 10 V rated value	6 A
• at 230 V rated value	6 A
• at 400 V rated value	3 A
• at 500 V rated value	1.4 A
operational current at DC-12	
at 24 V rated value	10 A
at 48 V rated value	5 A
at 110 V rated value	2.5 A
• at 230 V rated value	1A
at 400 V rated value	0.3 A
at 500 V rated value	0.3 A
operational current at DC-13	
at 24 V rated value	3 A
at 48 V rated value	1.5 A
at 110 V rated value	0.7 A
• at 230 V rated value	0.3 A
• at 400 V rated value	0.1 A
• at 500 V rated value	0.1 A
Connections/ Terminals	screw-type terminals
Connections/ Terminals type of electrical connection	screw-type terminals
Connections/ Terminals type of electrical connection type of connectable conductor cross-sections	
Connections/ Terminals type of electrical connection type of connectable conductor cross-sections • solid with core end processing	screw-type terminals 2x (0.5 0.75 mm²) 2x (1.0 1.5 mm²)
Connections/ Terminals type of electrical connection type of connectable conductor cross-sections • solid with core end processing • solid without core end processing	2x (0.5 0.75 mm²) 2x (1.0 1.5 mm²)
Connections/ Terminals type of electrical connection type of connectable conductor cross-sections • solid with core end processing	2x (0.5 0.75 mm ²) 2x (1.0 1.5 mm ²) 2x (0.5 1.5 mm ²)
Connections/ Terminals type of electrical connection type of connectable conductor cross-sections • solid with core end processing • solid without core end processing • finely stranded with core end processing	2x (0.5 0.75 mm²) 2x (1.0 1.5 mm²)
Connections/ Terminals type of electrical connection type of connectable conductor cross-sections • solid with core end processing • solid without core end processing • finely stranded with core end processing • finely stranded without core end processing • finely stranded without core end processing	2x (0.5 0.75 mm ²) 2x (1.0 1.5 mm ²) 2x (0.5 1.5 mm ²) 2x (1,0 1,5 mm ²) 2x (18 14)
Connections/ Terminals type of electrical connection type of connectable conductor cross-sections • solid with core end processing • solid without core end processing • finely stranded with core end processing • finely stranded without core end processing • finely stranded without core end processing • for AWG cables	2x (0.5 0.75 mm ²) 2x (1.0 1.5 mm ²) 2x (0.5 1.5 mm ²) 2x (1,0 1,5 mm ²)
Connections/ Terminals type of electrical connection type of connectable conductor cross-sections • solid with core end processing • solid without core end processing • finely stranded with core end processing • finely stranded without core end processing • for AWG cables tightening torque with screw-type terminals	2x (0.5 0.75 mm ²) 2x (1.0 1.5 mm ²) 2x (0.5 1.5 mm ²) 2x (1,0 1,5 mm ²) 2x (18 14)
Connections/ Terminals type of electrical connection type of connectable conductor cross-sections • solid with core end processing • solid without core end processing • finely stranded with core end processing • finely stranded without core end processing • for AWG cables tightening torque with screw-type terminals Ambient conditions	2x (0.5 0.75 mm ²) 2x (1.0 1.5 mm ²) 2x (0.5 1.5 mm ²) 2x (1,0 1,5 mm ²) 2x (18 14)
Connections/ Terminals type of electrical connection type of connectable conductor cross-sections • solid with core end processing • solid without core end processing • finely stranded with core end processing • finely stranded with core end processing • finely stranded without core end processing • for AWG cables tightening torque with screw-type terminals Ambient conditions ambient temperature	2x (0.5 0.75 mm ²) 2x (1.0 1.5 mm ²) 2x (0.5 1.5 mm ²) 2x (1,0 1,5 mm ²) 2x (18 14) 0.8 0.9 N·m
Connections/ Terminals type of electrical connection type of connectable conductor cross-sections • solid with core end processing • solid without core end processing • finely stranded with core end processing • finely stranded with core end processing • for AWG cables tightening torque with screw-type terminals Ambient conditions ambient temperature • during operation	2x (0.5 0.75 mm ²) 2x (1.0 1.5 mm ²) 2x (0.5 1.5 mm ²) 2x (1,0 1,5 mm ²) 2x (18 14) 0.8 0.9 N⋅m
Connections/ Terminals type of electrical connection type of connectable conductor cross-sections • solid with core end processing • solid without core end processing • finely stranded with core end processing • finely stranded without core end processing • finely stranded without core end processing • for AWG cables tightening torque with screw-type terminals Ambient conditions ambient temperature • during operation • during storage environmental category during operation according to IEC 60721	2x (0.5 0.75 mm ²) 2x (1.0 1.5 mm ²) 2x (0.5 1.5 mm ²) 2x (1,0 1,5 mm ²) 2x (18 14) 0.8 0.9 N·m -25 +70 °C -40 +80 °C
Connections/ Terminals type of electrical connection type of connectable conductor cross-sections • solid with core end processing • solid without core end processing • finely stranded with core end processing • finely stranded without core end processing • for AWG cables tightening torque with screw-type terminals Ambient conditions ambient temperature • during operation • during storage environmental category during operation according to IEC 60721 Environmental footprint	2x (0.5 0.75 mm ²) 2x (1.0 1.5 mm ²) 2x (0.5 1.5 mm ²) 2x (1,0 1,5 mm ²) 2x (18 14) 0.8 0.9 N·m -25 +70 °C -40 +80 °C 3M6, 3S2, 3B2, 3C3 (without salt spray), 3K6 (with relative humidity of 10
Connections/ Terminals type of electrical connection type of connectable conductor cross-sections • solid with core end processing • solid without core end processing • finely stranded with core end processing • finely stranded without core end processing • for AWG cables tightening torque with screw-type terminals Ambient conditions ambient temperature • during operation • during storage environmental category during operation according to IEC 60721	2x (0.5 0.75 mm ²) 2x (1.0 1.5 mm ²) 2x (0.5 1.5 mm ²) 2x (1,0 1,5 mm ²) 2x (18 14) 0.8 0.9 N·m -25 +70 °C -40 +80 °C 3M6, 3S2, 3B2, 3C3 (without salt spray), 3K6 (with relative humidity of 10
Connections/ Terminals type of electrical connection type of connectable conductor cross-sections • solid with core end processing • solid without core end processing • finely stranded with core end processing • finely stranded without core end processing • for AWG cables tightening torque with screw-type terminals Ambient conditions ambient temperature • during operation • during storage environmental category during operation according to IEC 60721 Environmental footprint	2x (0.5 0.75 mm ²) 2x (1.0 1.5 mm ²) 2x (0.5 1.5 mm ²) 2x (1,0 1,5 mm ²) 2x (18 14) 0.8 0.9 N·m -25 +70 °C -40 +80 °C 3M6, 3S2, 3B2, 3C3 (without salt spray), 3K6 (with relative humidity of 10 95%, no condensation in operation permitted)
Connections/ Terminals type of electrical connection type of connectable conductor cross-sections • solid with core end processing • solid without core end processing • finely stranded with core end processing • finely stranded with core end processing • finely stranded without core end processing • for AWG cables tightening torque with screw-type terminals Ambient conditions ambient temperature • during operation • during storage environmental category during operation according to IEC 60721 Environmental Product Declaration(EPD)	2x (0.5 0.75 mm ²) 2x (1.0 1.5 mm ²) 2x (0.5 1.5 mm ²) 2x (1,0 1,5 mm ²) 2x (18 14) 0.8 0.9 N·m -25 +70 °C -40 +80 °C 3M6, 3S2, 3B2, 3C3 (without salt spray), 3K6 (with relative humidity of 10 95%, no condensation in operation permitted) Yes
Connections/ Terminals type of electrical connection type of connectable conductor cross-sections • solid with core end processing • solid without core end processing • finely stranded with core end processing • finely stranded without core end processing • finely stranded without core end processing • for AWG cables tightening torque with screw-type terminals Ambient conditions ambient temperature • during operation • during storage environmental category during operation according to IEC 60721 Environmental footprint Environmental Product Declaration(EPD) Global Warming Potential [CO2 eq] total Global Warming Potential [CO2 eq] during manufacturing Global Warming Potential [CO2 eq] during operation	2x (0.5 0.75 mm ²) 2x (1.0 1.5 mm ²) 2x (0.5 1.5 mm ²) 2x (1,0 1,5 mm ²) 2x (1,8 14) 0.8 0.9 N·m -25 +70 °C -40 +80 °C 3M6, 3S2, 3B2, 3C3 (without salt spray), 3K6 (with relative humidity of 10 95%, no condensation in operation permitted) Yes 0.787 kg 0.566 kg 0.235 kg
Connections/ Terminals type of electrical connection type of connectable conductor cross-sections • solid with core end processing • solid without core end processing • finely stranded with core end processing • finely stranded without core end processing • finely stranded without core end processing • for AWG cables tightening torque with screw-type terminals Ambient conditions ambient temperature • during operation • during storage environmental category during operation according to IEC 60721 Environmental Product Declaration(EPD) Global Warming Potential [CO2 eq] total Global Warming Potential [CO2 eq] during operation global warming potential [CO2 eq] after end of life	2x (0.5 0.75 mm ²) 2x (1.0 1.5 mm ²) 2x (0.5 1.5 mm ²) 2x (1,0 1,5 m ²) 2x
Connections/ Terminals type of electrical connection type of connectable conductor cross-sections • solid with core end processing • solid without core end processing • finely stranded with core end processing • finely stranded without core end processing • finely stranded without core end processing • for AWG cables tightening torque with screw-type terminals Ambient conditions ambient temperature • during operation • during storage environmental category during operation according to IEC 60721 Environmental footprint Environmental Product Declaration(EPD) Global Warming Potential [CO2 eq] total Global Warming Potential [CO2 eq] during manufacturing Global Warming Potential [CO2 eq] during operation	2x (0.5 0.75 mm ²) 2x (1.0 1.5 mm ²) 2x (0.5 1.5 mm ²) 2x (1,0 1,5 mm ²) 2x (1,8 14) 0.8 0.9 N·m -25 +70 °C -40 +80 °C 3M6, 3S2, 3B2, 3C3 (without salt spray), 3K6 (with relative humidity of 10 95%, no condensation in operation permitted) Yes 0.787 kg 0.566 kg 0.235 kg
Connections/ Terminals type of electrical connection type of connectable conductor cross-sections • solid with core end processing • solid without core end processing • finely stranded with core end processing • finely stranded without core end processing • finely stranded without core end processing • for AWG cables tightening torque with screw-type terminals Ambient conditions ambient temperature • during operation • during storage environmental category during operation according to IEC 60721 Environmental Product Declaration(EPD) Global Warming Potential [CO2 eq] total Global Warming Potential [CO2 eq] during operation global warming potential [CO2 eq] after end of life	2x (0.5 0.75 mm ²) 2x (1.0 1.5 mm ²) 2x (0.5 1.5 mm ²) 2x (1,0 1,5 mm ²) 2x (1,8 14) 0.8 0.9 N·m -25 +70 °C -40 +80 °C 3M6, 3S2, 3B2, 3C3 (without salt spray), 3K6 (with relative humidity of 10 95%, no condensation in operation permitted) Yes 0.787 kg 0.566 kg 0.235 kg
Connections/ Terminals type of electrical connection type of connectable conductor cross-sections • solid with core end processing • solid without core end processing • finely stranded with core end processing • finely stranded without core end processing • finely stranded without core end processing • finely stranded without core end processing • for AWG cables tightening torque with screw-type terminals Ambient conditions ambient temperature • during operation • during storage environmental category during operation according to IEC 60721 Environmental Product Declaration(EPD) Global Warming Potential [CO2 eq] total Global Warming Potential [CO2 eq] during manufacturing Global Warming Potential [CO2 eq] during operation global warming potential [CO2 eq] after end of life Installation/ mounting/ dimensions	2x (0.5 0.75 mm ²) 2x (1.0 1.5 mm ²) 2x (0.5 1.5 mm ²) 2x (1,0 1,5 mm ²) 2x (18 14) 0.8 0.9 N·m -25 +70 °C -40 +80 °C 3M6, 3S2, 3B2, 3C3 (without salt spray), 3K6 (with relative humidity of 10 95%, no condensation in operation permitted) Yes 0.787 kg 0.566 kg 0.235 kg -0.015 kg
Connections/ Terminals type of electrical connection type of connectable conductor cross-sections • solid with core end processing • solid without core end processing • finely stranded with core end processing • finely stranded without core end processing • finely stranded without core end processing • finely stranded without core end processing • for AWG cables tightening torque with screw-type terminals Ambient conditions ambient temperature • during operation • during storage environmental category during operation according to IEC 60721 Environmental Product Declaration(EPD) Global Warming Potential [CO2 eq] total Global Warming Potential [CO2 eq] during manufacturing Global Warming Potential [CO2 eq] during operation global warming potential [CO2 eq] after end of life Installation/ mounting/ dimensions fastening method	2x (0.5 0.75 mm ²) 2x (1.0 1.5 mm ²) 2x (0.5 1.5 mm ²) 2x (1,0 1,5 mm ²) 2x (18 14) 0.8 0.9 N·m -25 +70 °C -40 +80 °C 3M6, 3S2, 3B2, 3C3 (without salt spray), 3K6 (with relative humidity of 10 95%, no condensation in operation permitted) Yes 0.787 kg 0.566 kg 0.235 kg -0.015 kg floor mounting
Connections/ Terminals type of electrical connection type of connectable conductor cross-sections • solid with core end processing • solid without core end processing • finely stranded with core end processing • finely stranded without core end processing • finely stranded without core end processing • for AWG cables tightening torque with screw-type terminals Ambient conditions ambient temperature • during operation • during storage environmental category during operation according to IEC 60721 Environmental footprint Environmental Product Declaration(EPD) Global Warming Potential [CO2 eq] total Global Warming Potential [CO2 eq] during operation global warming potential [CO2 eq] during operation global warming potential [CO2 eq] after end of life Installation/ mounting/ dimensions fastening method • of modules and accessories	2x (0.5 0.75 mm ²) 2x (1.0 1.5 mm ²) 2x (0.5 1.5 mm ²) 2x (1,0 1,5 mm ²) 2x (18 14) 0.8 0.9 N·m -25 +70 °C -40 +80 °C 3M6, 3S2, 3B2, 3C3 (without salt spray), 3K6 (with relative humidity of 10 95%, no condensation in operation permitted) Yes 0.787 kg 0.566 kg 0.235 kg -0.015 kg floor mounting Floor mounting Floor mounting Floor mounting Salar mm 9.8 mm
Connections/ Terminals type of electrical connection type of connectable conductor cross-sections • solid with core end processing • solid without core end processing • finely stranded with core end processing • finely stranded without core end processing • finely stranded without core end processing • for AWG cables tightening torque with screw-type terminals Ambient conditions ambient temperature • during operation • during storage environmental category during operation according to IEC 60721 Environmental footprint Environmental Product Declaration(EPD) Global Warming Potential [CO2 eq] total Global Warming Potential [CO2 eq] during operation global warming potential [CO2 eq] after end of life Installation/ mounting/ dimensions fastening method • of modules and accessories height	2x (0.5 0.75 mm ²) 2x (1.0 1.5 mm ²) 2x (0.5 1.5 mm ²) 2x (1,0 1,5 mm ²) 2x (18 14) 0.8 0.9 N·m -25 +70 °C -40 +80 °C 3M6, 3S2, 3B2, 3C3 (without salt spray), 3K6 (with relative humidity of 10 95%, no condensation in operation permitted) Yes 0.787 kg 0.566 kg 0.235 kg -0.015 kg floor mounting Floor mounting Floor mounting Floor mounting 33.2 mm
Connections/ Terminals type of electrical connection type of connectable conductor cross-sections • solid with core end processing • solid with core end processing • finely stranded with core end processing • for AWG cables tightening torque with screw-type terminals Ambient conditions ambient temperature • during operation • during storage environmental category during operation according to IEC 60721 Environmental footprint Environmental Product Declaration(EPD) Global Warming Potential [CO2 eq] total Global Warming Potential [CO2 eq] during manufacturing Global Warming potential [CO2 eq] after end of life Installation/ mounting/ dimensions fastening method • of modules and accessories height width	2x (0.5 0.75 mm ²) 2x (1.0 1.5 mm ²) 2x (0.5 1.5 mm ²) 2x (1,0 1,5 mm ²) 2x (18 14) 0.8 0.9 N·m -25 +70 °C -40 +80 °C 3M6, 3S2, 3B2, 3C3 (without salt spray), 3K6 (with relative humidity of 10 95%, no condensation in operation permitted) Yes 0.787 kg 0.566 kg 0.235 kg -0.015 kg floor mounting Floor mounting Floor mounting Floor mounting Salar mm 9.8 mm
Connections/ Terminals type of electrical connection type of connectable conductor cross-sections • solid with core end processing • solid without core end processing • finely stranded with core end processing • finely stranded without core end processing • finely stranded without core end processing • finely stranded without core end processing • for AWG cables tightening torque with screw-type terminals Ambient conditions ambient temperature • during operation • during storage environmental category during operation according to IEC 60721 Environmental footprint Environmental Product Declaration(EPD) Global Warming Potential [CO2 eq] total Global Warming Potential [CO2 eq] during manufacturing Global Warming Potential [CO2 eq] after end of life Installation/ mounting/ dimensions fastening method • of modules and accessories height width depth suitability for integration • plastic enclosure	2x (0.5 0.75 mm ²) 2x (1.0 1.5 mm ²) 2x (0.5 1.5 mm ²) 2x (1,0 1,5 mm ²) 2x (18 14) 0.8 0.9 N·m -25 +70 °C -40 +80 °C 3M6, 3S2, 3B2, 3C3 (without salt spray), 3K6 (with relative humidity of 10 95%, no condensation in operation permitted) Yes 0.787 kg 0.566 kg 0.235 kg -0.015 kg floor mounting Floor mounting Floor mounting Floor mounting 9.8 mm 27.7 mm Yes
Connections/ Terminals type of electrical connection type of connectable conductor cross-sections • solid with core end processing • solid without core end processing • finely stranded with core end processing • finely stranded without core end processing • for AWG cables tightening torque with screw-type terminals Ambient conditions ambient temperature • during operation • during storage environmental category during operation according to IEC 60721 Environmental footprint Environmental Product Declaration(EPD) Global Warming Potential [CO2 eq] total Global Warming Potential [CO2 eq] during manufacturing Global Warming potential [CO2 eq] after end of life Installation/ mounting/ dimensions fastening method • of modules and accessories height width depth suitability for integration	2x (0.5 0.75 mm²) 2x (1.0 1.5 mm²) 2x (0.5 1.5 mm²) 2x (1,0 1,5 m²) 2x (1,0

eeneral Preddet App					
SP a	<u>Confirmation</u>				KC
General Product Ap- proval	Declaration of Conform	nity	Test Certificates		Marine / Shipping
EHC	CE EG-Konf.	UK CA	Type Test Certific- ates/Test Report	<u>Special Test Certific-</u> <u>ate</u>	ABS
Marine / Shipping			other	Environment	
Lloyd's Register	PRS		<u>Confirmation</u>	Environmental Con- firmations	

General Product Approval

Siemens has decided to exit the Russian market (see here).

https://press.siemens.com/global/en/pressrelease/siemens-wind-down-russian-business

Siemens is working on the renewal of the current EAC certificates.

Please contact your local Siemens office on the status of validity of the EAC certification if you intend to import or offer to supply these products to an EAC relevant market (other than the sanctioned EAEU member states Russia or Belarus).

Information on the packaging

https://support.industry.siemens.com/cs/ww/en/view/109813875

Information- and Downloadcenter (Catalogs, Brochures,...)

https://www.siemens.com/ic10

Industry Mall (Online ordering system)

https://mall.industry.siemens.com/mall/en/en/Catalog/product?mlfb=3SU1400-2AA10-1CA0

Cax online generator

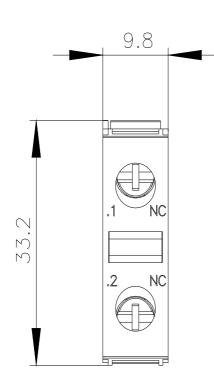
http://support.automation.siemens.com/WW/CAXorder/default.aspx?lang=en&mlfb=3SU1400-2AA10-1CA0

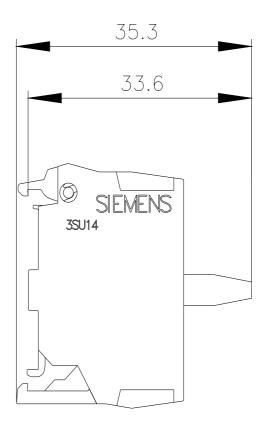
Service&Support (Manuals, Certificates, Characteristics, FAQs,...)

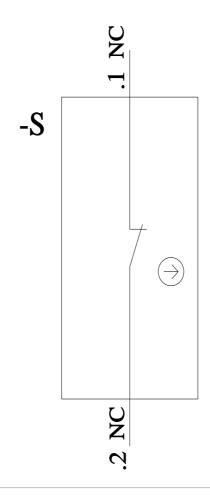
https://support.industry.siemens.com/cs/ww/en/ps/3SU1400-2AA10-1CAC

Image database (product images, 2D dimension drawings, 3D models, device circuit diagrams, EPLAN macros, ...)

http://www.automation.siemens.com/bilddb/cax_de.aspx?mlfb=3SU1400-2AA10-1CA0&lang=en







last modified:

11/8/2023 🖸