3SU1153-0AB60-3FA0

## **Data sheet**



Illuminated pushbutton, 22 mm, round, metal, shiny, white, pushbutton, flat, momentary contact type, with holder, 1 NO+1 NC, LED module with integrated LED 110 V AC, Spring-type terminal

product brand name	SIRIUS ACT
product designation	Illuminated pushbuttons
design of the product	Complete unit
product type designation	3SU1
product line	Metal, shiny, 22 mm
manufacturer's article number	
of supplied contact module at position 1	3SU1400-1AA10-3FA0
of supplied LED module	3SU1401-1BC60-3AA0
of the supplied holder	3SU1550-0AA10-0AA0
of the supplied actuator	3SU1051-0AB60-0AA0
number of command points	1
Actuator	
design of the actuating element	Button, flat
principle of operation of the actuating element	momentary contact type
product extension optional light source	Yes
color of the actuating element	white
material of the actuating element	plastic
shape of the actuating element	round
outer diameter of the actuating element	29.45 mm
number of contact modules	1
Front ring	
product component front ring	Yes
design of the front ring	Standard
material of the front ring	Metal, high gloss
color of the front ring	silver
Holder	
material of the holder	Plastic
Display	
number of LED modules	1
General technical data	
product function positive opening	Yes
product component light source	Yes
insulation voltage rated value	320 V
degree of pollution	3
type of voltage of the operating voltage	AC/DC
surge voltage resistance rated value	4 kV
protection class IP	IP66, IP67, IP69(IP69K)
of the terminal	IP20
degree of protection NEMA rating	1, 2, 3, 3R, 4, 4X, 12, 13
shock resistance	

• according to IEC 60068-2-27	sinusoidal half-wave 15g / 11 ms
vibration resistance	Sind Sold in that Sold is the sold in the
according to IEC 60068-2-6	10 500 Hz: 5g
operating frequency maximum	3 600 1/h
mechanical service life (operating cycles) typical	3 000 000
electrical endurance (operating cycles) typical	10 000 000
thermal current	10 A
reference code according to IEC 81346-2	S
continuous current of the C characteristic MCB	10 A; for a short-circuit current smaller than 400 A
continuous current of the quick DIAZED fuse link	10 A
continuous current of the DIAZED fuse link	10 A
Substance Prohibitance (Date)	10/01/2014
SVHC substance name	Blei - 7439-92-1
Oviic substance name	Bleimonoxid (Bleioxid) - 1317-36-8 2-Methyl-1-(4-methylthiophenyl)-2-morpho - 71868-10-5
operating voltage	
• at AC	
— at 50 Hz rated value	5 500 V
— at 60 Hz rated value	5 500 V
at DC rated value	5 500 V
Power Electronics	
contact reliability	One maloperation per 100 million (17 V, 5 mA), one maloperation per 10 million (5 V, 1 mA)
Supply voltage	
type of voltage of the supply voltage of the light source	AC
supply voltage of the light source at AC	
at 50 Hz rated value	110 V
at 60 Hz rated value	110 V
Control circuit/ Control	
inrush current of LED module maximum	3 A
Auxiliary circuit	
design of the contact of auxiliary contacts	Silver alloy
design of the contact of auxiliary contacts number of NC contacts for auxiliary contacts	Silver alloy 1
	·
number of NC contacts for auxiliary contacts	1
number of NC contacts for auxiliary contacts number of NO contacts for auxiliary contacts	1
number of NC contacts for auxiliary contacts number of NO contacts for auxiliary contacts Connections/ Terminals	1 1
number of NC contacts for auxiliary contacts number of NO contacts for auxiliary contacts Connections/ Terminals type of electrical connection	1 1 spring-loaded terminals
number of NC contacts for auxiliary contacts number of NO contacts for auxiliary contacts  Connections/ Terminals  type of electrical connection  • of modules and accessories	1 1 spring-loaded terminals
number of NC contacts for auxiliary contacts number of NO contacts for auxiliary contacts  Connections/ Terminals  type of electrical connection  • of modules and accessories  type of connectable conductor cross-sections	1 1 spring-loaded terminals Spring-type terminal
number of NC contacts for auxiliary contacts number of NO contacts for auxiliary contacts  Connections/ Terminals  type of electrical connection	1 1 spring-loaded terminals Spring-type terminal  2x (0.25 1.5 mm²)
number of NC contacts for auxiliary contacts number of NO contacts for auxiliary contacts  Connections/ Terminals  type of electrical connection  • of modules and accessories  type of connectable conductor cross-sections  • solid without core end processing  • finely stranded with core end processing	1 1 spring-loaded terminals Spring-type terminal  2x (0.25 1.5 mm²) 2x (0.25 0.75 mm²)
number of NC contacts for auxiliary contacts number of NO contacts for auxiliary contacts  Connections/ Terminals  type of electrical connection  of modules and accessories  type of connectable conductor cross-sections  solid without core end processing  finely stranded with core end processing  finely stranded without core end processing	1 1 spring-loaded terminals Spring-type terminal  2x (0.25 1.5 mm²) 2x (0.25 0.75 mm²) 2x (0.25 1.5 mm²)
number of NC contacts for auxiliary contacts number of NO contacts for auxiliary contacts  Connections/ Terminals  type of electrical connection	1 1 spring-loaded terminals Spring-type terminal  2x (0.25 1.5 mm²) 2x (0.25 0.75 mm²) 2x (0.25 1.5 mm²) 2x (24 16)
number of NC contacts for auxiliary contacts number of NO contacts for auxiliary contacts  Connections/ Terminals  type of electrical connection	1 1 spring-loaded terminals Spring-type terminal  2x (0.25 1.5 mm²) 2x (0.25 0.75 mm²) 2x (0.25 1.5 mm²) 2x (24 16)
number of NC contacts for auxiliary contacts number of NO contacts for auxiliary contacts  Connections/ Terminals  type of electrical connection	1 1 spring-loaded terminals Spring-type terminal  2x (0.25 1.5 mm²) 2x (0.25 0.75 mm²) 2x (0.25 1.5 mm²) 2x (24 16) 1 1.2 N·m
number of NC contacts for auxiliary contacts number of NO contacts for auxiliary contacts  Connections/ Terminals  type of electrical connection  of modules and accessories  type of connectable conductor cross-sections  solid without core end processing  inely stranded with core end processing  inely stranded without core end processing  finely stranded without core end processing  for AWG cables  tightening torque of the screws in the bracket  Lamp  type of light source	1 1 spring-loaded terminals Spring-type terminal  2x (0.25 1.5 mm²) 2x (0.25 0.75 mm²) 2x (0.25 1.5 mm²) 2x (24 16) 1 1.2 N·m
number of NC contacts for auxiliary contacts number of NO contacts for auxiliary contacts  Connections/ Terminals  type of electrical connection	1 1 spring-loaded terminals Spring-type terminal  2x (0.25 1.5 mm²) 2x (0.25 0.75 mm²) 2x (0.25 1.5 mm²) 2x (24 16) 1 1.2 N·m  LED white
number of NC contacts for auxiliary contacts number of NO contacts for auxiliary contacts  Connections/ Terminals  type of electrical connection	1 1 spring-loaded terminals Spring-type terminal  2x (0.25 1.5 mm²) 2x (0.25 0.75 mm²) 2x (0.25 1.5 mm²) 2x (24 16) 1 1.2 N·m  LED white
number of NC contacts for auxiliary contacts number of NO contacts for auxiliary contacts  Connections/ Terminals  type of electrical connection	1 1 spring-loaded terminals Spring-type terminal  2x (0.25 1.5 mm²) 2x (0.25 0.75 mm²) 2x (0.25 1.5 mm²) 2x (24 16) 1 1.2 N·m  LED white
number of NC contacts for auxiliary contacts number of NO contacts for auxiliary contacts  Connections/ Terminals  type of electrical connection	1 1 spring-loaded terminals Spring-type terminal  2x (0.25 1.5 mm²) 2x (0.25 0.75 mm²) 2x (0.25 1.5 mm²) 2x (24 16) 1 1.2 N·m  LED white 900 1 400 mcd
number of NC contacts for auxiliary contacts number of NO contacts for auxiliary contacts  Connections/ Terminals  type of electrical connection	1 1 spring-loaded terminals Spring-type terminal  2x (0.25 1.5 mm²) 2x (0.25 0.75 mm²) 2x (0.25 1.5 mm²) 2x (24 16) 1 1.2 N·m  LED white 900 1 400 mcd
number of NC contacts for auxiliary contacts number of NO contacts for auxiliary contacts  Connections/ Terminals  type of electrical connection	1 1 spring-loaded terminals Spring-type terminal  2x (0.25 1.5 mm²) 2x (0.25 0.75 mm²) 2x (0.25 1.5 mm²) 2x (24 16) 1 1.2 N·m  LED white 900 1 400 mcd  -25 +70 °C -40 +80 °C  3M6, 3S2, 3B2, 3K6 (with relative air humidity of 10 95%, no condensation in
number of NC contacts for auxiliary contacts number of NO contacts for auxiliary contacts  Connections/ Terminals  type of electrical connection	1 1 spring-loaded terminals Spring-type terminal  2x (0.25 1.5 mm²) 2x (0.25 0.75 mm²) 2x (0.25 1.5 mm²) 2x (24 16) 1 1.2 N·m  LED white 900 1 400 mcd  -25 +70 °C -40 +80 °C  3M6, 3S2, 3B2, 3K6 (with relative air humidity of 10 95%, no condensation in
number of NC contacts for auxiliary contacts number of NO contacts for auxiliary contacts  Connections/ Terminals  type of electrical connection	spring-loaded terminals Spring-type terminal  2x (0.25 1.5 mm²) 2x (0.25 0.75 mm²) 2x (0.25 1.5 mm²) 2x (24 16) 1 1.2 N·m  LED white 900 1 400 mcd  -25 +70 °C -40 +80 °C  3M6, 3S2, 3B2, 3K6 (with relative air humidity of 10 95%, no condensation in operation permitted for all devices behind front panel)
number of NC contacts for auxiliary contacts number of NO contacts for auxiliary contacts  Connections/ Terminals  type of electrical connection	spring-loaded terminals Spring-type terminal  2x (0.25 1.5 mm²) 2x (0.25 0.75 mm²) 2x (0.25 1.5 mm²) 2x (24 16) 1 1.2 N·m  LED white 900 1 400 mcd  -25 +70 °C -40 +80 °C  3M6, 3S2, 3B2, 3K6 (with relative air humidity of 10 95%, no condensation in operation permitted for all devices behind front panel)  Yes
number of NC contacts for auxiliary contacts number of NO contacts for auxiliary contacts  Connections/ Terminals  type of electrical connection	spring-loaded terminals Spring-type terminal  2x (0.25 1.5 mm²) 2x (0.25 0.75 mm²) 2x (0.25 1.5 mm²) 2x (24 16) 1 1.2 N·m  LED white 900 1 400 mcd  -25 +70 °C -40 +80 °C 3M6, 3S2, 3B2, 3K6 (with relative air humidity of 10 95%, no condensation in operation permitted for all devices behind front panel)  Yes 0.593 kg
number of NC contacts for auxiliary contacts number of NO contacts for auxiliary contacts  Connections/ Terminals  type of electrical connection	1 1 2 spring-loaded terminals Spring-type terminal  2x (0.25 1.5 mm²) 2x (0.25 0.75 mm²) 2x (0.25 1.5 mm²) 2x (24 16) 1 1.2 N·m  LED white 900 1 400 mcd  -25 +70 °C -40 +80 °C 3M6, 3S2, 3B2, 3K6 (with relative air humidity of 10 95%, no condensation in operation permitted for all devices behind front panel)  Yes 0.593 kg 0.625 kg
number of NC contacts for auxiliary contacts number of NO contacts for auxiliary contacts  Connections/ Terminals  type of electrical connection	spring-loaded terminals Spring-type terminal  2x (0.25 1.5 mm²) 2x (0.25 0.75 mm²) 2x (0.25 1.5 mm²) 2x (24 16) 1 1.2 N·m  LED white 900 1 400 mcd  -25 +70 °C -40 +80 °C 3M6, 3S2, 3B2, 3K6 (with relative air humidity of 10 95%, no condensation in operation permitted for all devices behind front panel)  Yes 0.593 kg 0.625 kg 0.235 kg
number of NC contacts for auxiliary contacts number of NO contacts for auxiliary contacts  Connections/ Terminals  type of electrical connection	spring-loaded terminals Spring-type terminal  2x (0.25 1.5 mm²) 2x (0.25 0.75 mm²) 2x (0.25 1.5 mm²) 2x (24 16) 1 1.2 N·m  LED white 900 1 400 mcd  -25 +70 °C -40 +80 °C 3M6, 3S2, 3B2, 3K6 (with relative air humidity of 10 95%, no condensation in operation permitted for all devices behind front panel)  Yes 0.593 kg 0.625 kg 0.235 kg

of modules and accessories	Front plate mounting
height	40 mm
width	30 mm
shape of the installation opening	round
mounting diameter	22.3 mm
positive tolerance of installation diameter	0.4 mm
mounting height	11 mm
installation width	29.5 mm
installation depth	71.7 mm

## Approvals Certificates

## **General Product Approval**

Declaration of Conformity





Confirmation







Declaration of Conformity

**Test Certificates** 

Marine / Shipping



Special Test Certificate

Type Test Certificates/Test Report







Marine / Shipping

other

Environment



Confirmation

Environmental Confirmations

## Further information

Siemens has decided to exit the Russian market (see here).

https://press.siemens.com/global/en/pressrelease/siemens-wind-down-russian-business

Siemens is working on the renewal of the current EAC certificates.

Please contact your local Siemens office on the status of validity of the EAC certification if you intend to import or offer to supply these products to an EAC relevant market (other than the sanctioned EAEU member states Russia or Belarus).

Information on the packaging

https://support.industry.siemens.com/cs/ww/en/view/109813875

Information- and Downloadcenter (Catalogs, Brochures,...)

https://www.siemens.com/ic10

Industry Mall (Online ordering system)

https://mall.industry.siemens.com/mall/en/en/Catalog/product?mlfb=3SU1153-0AB60-3FA0

Cax online generator

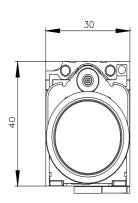
 $\underline{\text{http://support.automation.siemens.com/WW/CAXorder/default.aspx?lang=en\&mlfb=3SU1153-0AB60-3FA0}\\$ 

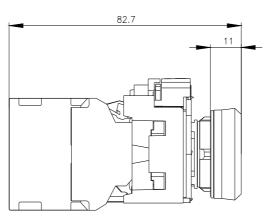
Service&Support (Manuals, Certificates, Characteristics, FAQs,...)

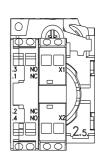
https://support.industry.siemens.com/cs/ww/en/ps/3SU1153-0AB60-3FA0

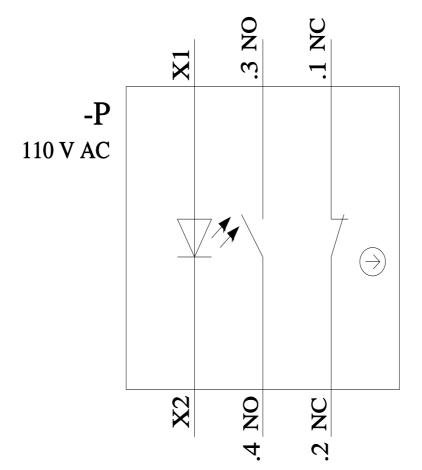
 $Image\ database\ (product\ images,\ 2D\ dimension\ drawings,\ 3D\ models,\ device\ circuit\ diagrams,\ EPLAN\ macros,\ ...)$ 

http://www.automation.siemens.com/bilddb/cax\_de.aspx?mlfb=3SU1153-0AB60-3FA0&lang=en









last modified:

11/8/2023

