## SIEMENS

## Data sheet

## 3SU1150-1HA20-3PH0



EMERGENCY STOP mushroom-type actuator, 22 mm, round, metal, shiny, red, 40 mm, positive latching, according to EN ISO 13850, pull-to-unlatch mechanism, with yellow backing plate, inscription: NOT-HALT, with holder, 1 NC, 1 NC, spring-type terminal

product brand name	SIRIUS ACT		
product designation	EMERGENCY STOP mushroom pushbuttons		
design of the product	Complete unit		
product type designation	3SU1		
product line	Metal, shiny, 22 mm		
manufacturer's article number			
<ul> <li>of supplied contact module at position 1</li> </ul>	<u>3SU1400-1AA10-3CA0</u>		
<ul> <li>of supplied contact module at position 2</li> </ul>	<u>3SU1400-1AA10-3CA0</u>		
of the supplied holder	<u>3SU1550-0AA10-0AA0</u>		
<ul> <li>of the supplied actuator</li> </ul>	<u>3SU1050-1HA20-0AA0</u>		
<ul> <li>of supplied accessory</li> </ul>	<u>3SU1900-0BC31-0AT0</u>		
Enclosure			
number of command points	1		
Actuator			
design of the actuating element	positive latching		
principle of operation of the actuating element	latching		
product extension optional light source	No		
color of the actuating element	red		
material of the actuating element	plastic		
shape of the actuating element	round		
outer diameter of the actuating element	40 mm		
number of contact modules	2		
type of unlocking device	pull-to-unlatch mechanism		
Front ring			
product component front ring	No		
Holder			
material of the holder	Plastic		
Display			
number of LED modules	0		
General technical data			
product function			
positive opening	Yes		
<ul> <li>EMERGENCY OFF function</li> </ul>	Yes		
EMERGENCY STOP function	Yes		
product component light source	No		
insulation voltage rated value	500 V		
degree of pollution	3		
type of voltage of the operating voltage	AC/DC		
surge voltage resistance rated value	6 kV		
protection class IP	IP66, IP67, IP69(IP69K)		

of the terminal	IP20
degree of protection NEMA rating	1, 2, 3, 3R, 4, 4X, 12, 13
shock resistance	
according to IEC 60068-2-27	sinusoidal half-wave 15g / 11 ms
vibration resistance	
according to IEC 60068-2-6	10 500 Hz: 5g
operating frequency maximum	600 1/h
mechanical service life (operating cycles) typical	300 000
electrical endurance (operating cycles) typical	300 000
thermal current	10 A
reference code according to IEC 81346-2	S
continuous current of the C characteristic MCB	10 A; for a short-circuit current smaller than 400 A
continuous current of the quick DIAZED fuse link	10 A
continuous current of the DIAZED fuse link gG	10 A
Substance Prohibitance (Date)	10/01/2014
operating voltage • at AC	
at 50 Hz rated value	5 500.1/
— at 50 Hz rated value	5 500 V 5 500 V
at bC rated value	5 500 V
• at DC rated value Power Electronics	
contact reliability	One maloperation per 100 million (17 V, 5 mA), one maloperation per 10 million
contact renability	(5 V, 1 mA)
Auxiliary circuit	
design of the contact of auxiliary contacts	Silver alloy
number of NC contacts for auxiliary contacts	2
number of NO contacts for auxiliary contacts	0
Connections/ Terminals	
type of electrical connection	
<ul> <li>of modules and accessories</li> </ul>	Spring-type terminal
type of connectable conductor cross-sections	
<ul> <li>solid without core end processing</li> </ul>	2x (0.25 1.5 mm²)
<ul> <li>finely stranded with core end processing</li> </ul>	2x (0.25 0.75 mm²)
<ul> <li>finely stranded without core end processing</li> </ul>	2x (0.25 1.5 mm²)
<ul> <li>for AWG cables</li> </ul>	2x (24 16)
tightening torque of the screws in the bracket	1 1.2 N·m
Safety related data	
proportion of dangerous failures	
<ul> <li>with low demand rate according to SN 31920</li> </ul>	20 %
<ul> <li>with high demand rate according to SN 31920</li> </ul>	20 %
failure rate [FIT] with low demand rate according to SN 31920	100 FIT
B10 value with high demand rate according to SN 31920	100 000
IEC 62061	20
T1 value for proof test interval or service life according to IEC 61508	20 a
Ambient conditions	
ambient temperature	
during operation	-25 +70 °C
• during storage	-40 +80 °C
environmental category during operation according to IEC 60721	3M6, 3S2, 3B2, 3C3, 3K6 (with relative air humidity of 10 95%, no condensation in operation permitted for all devices behind front panel)
Environmental footprint	
Environmental Product Declaration(EPD)	Yes
Global Warming Potential [CO2 eq] total	0.593 kg
Global Warming Potential [CO2 eq] during manufacturing	0.625 kg
Global Warming Potential [CO2 eq] during operation	0.235 kg
Global Warming Potential [CO2 eq] after end of life	
Global Warming Potential [CO2 eq] after end of life Installation/ mounting/ dimensions	0.235 kg -0.267 kg
Global Warming Potential [CO2 eq] after end of life	0.235 kg

height		40 m	m			
width		40 m 30 m				
shape of the installati	on opening	roun				
mounting diameter		22.3				
positive tolerance of i	installation diameter	0.4 r				
mounting height		46.4				
installation width			75 mm			
installation depth		48.6	mm			
Accessories						
number of backing pla	ates	1				
marking of backing pl		EME	RGENCY-STOP			
color of backing plate		Yello	W			
Approvals Certificates						
General Product App	roval				Declaration of Con- formity	
Star Carlor	<u>Confirmation</u>	CCC CCC		EAC	UK CA	
Declaration of Con- formity	Test Certificates		Marine / Shipping			
CE EG-Konf.	<u>Type Test Certific-</u> ates/Test Report	Special Test Certific- ate	ABS	Lloyds Register urs	PRS	
Marine / Shipping	other	Environment				

## **Further information**

Siemens has decided to exit the Russian market (see here).

https://press.siemens.com/global/en/pressrelease/siemens-wind-down-russian-business

Siemens is working on the renewal of the current EAC certificates.

Please contact your local Siemens office on the status of validity of the EAC certification if you intend to import or offer to supply these products to an EAC relevant market (other than the sanctioned EAEU member states Russia or Belarus).

Information on the packaging

https://support.industry.siemens.com/cs/ww/en/view/109813875

Information- and Downloadcenter (Catalogs, Brochures,...)

https://www.siemens.com/ic10 Industry Mall (Online ordering system)

https://mall.industry.siemens.com/mall/en/en/Catalog/product?mlfb=3SU1150-1HA20-3PH0

Cax online generator

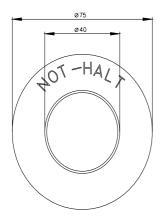
http://support.automation.siemens.com/WW/CAXorder/default.aspx?lang=en&mlfb=3SU1150-1HA20-3PH0

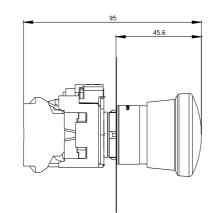
Service&Support (Manuals, Certificates, Characteristics, FAQs,...)

https://support.industry.siemens.com/cs/ww/en/ps/3SU1150-1HA20-3PH0

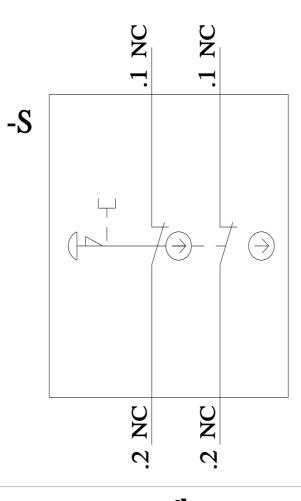
Image database (product images, 2D dimension drawings, 3D models, device circuit diagrams, EPLAN macros, ...)

http://www.automation.siemens.com/bilddb/cax\_de.aspx?mlfb=3SU1150-1HA20-3PH0&lang=en











11/8/2023 🖸

12/5/2023