SIEMENS

Data sheet



Indicator lights, 22 mm, round, plastic, yellow, lens, smooth, with holder, LED module, with integrated LED 230 V AC, screw terminal

product brand name	SIRIUS ACT
product designation	Indicator lights
design of the product	Complete unit
product type designation	3SU1
product line	Plastic, black, 22 mm
manufacturer's article number	
 of supplied LED module 	3SU1401-1BF30-1AA0
 of the supplied holder 	<u>3SU1550-0AA10-0AA0</u>
 of supplied repeater 	3SU1001-6AA30-0AA0
Enclosure	
number of command points	1
Actuator	
product extension optional light source	Yes
color	
 of the actuating element 	yellow
material of the actuating element	plastic
shape of the actuating element	round
outer diameter of the actuating element	29.45 mm
Front ring	
product component front ring	No
Holder	
material of the holder	Plastic
Display	
number of LED modules	1
General technical data	
product component light source	Yes
insulation voltage rated value	320 V
degree of pollution	3
surge voltage resistance rated value	4 kV
protection class IP	IP66, IP67, IP69(IP69K)
of the terminal	IP20
degree of protection NEMA rating	1, 2, 3, 3R, 4, 4X, 12, 13
shock resistance	
• according to IEC 60068-2-27	sinusoidal half-wave 15g / 11 ms
 for railway applications according to EN 61373 	Category 1, Class B
reference code according to IEC 81346-2	P
Substance Prohibitance (Date)	10/01/2014
SVHC substance name	Blei - 7439-92-1 Bleimonoxid (Bleioxid) - 1317-36-8 2-Methyl-1-(4-methylthiophenyl)-2-morpho - 71868-10-5

### ### ### ### ### ### ### ### ### ##	Supply voltage			
■ at 50 Hz rated value ■ at 60 Hz rated value ■ at 60 Hz rated value ■ at 60 Hz rated value ■ 230 W ■ at 60 Hz rated value ■ 230 230 V ■ relative negative tolerance of the supply voltage	type of voltage of the supply voltage of the light source	AC		
* at 60 Hz rated value	supply voltage of the light source at AC			
■ at 60 Hz rated value	at 50 Hz rated value	230 V		
relative negative tolerance of the supply voltage 20 % relative positive tolerance of	at 60 Hz rated value	230 V		
relative positive tolerance of the supply voltage **Tortic Ticribit Control C	at 60 Hz rated value	230 230 V		
inrush current maximum 3 A connections/ Emminds type of electrical connection • of modules and accessories • solid with core end processing • solid without core end processing • solid without core end processing • finely stranded with core with processing • finely stranded with core and processing • finely stranded with core and processing • finely stranded with core and processing • finely stranded with core with processing • finely stranded with core and processing • of modules and accessories • of modules a	relative negative tolerance of the supply voltage	20 %		
inrush current maximum connections/ Terminals type of electrical connection of modules and accessories solid with core end processing solid with core end processing fenely stranded without core end processing for AWG cables for AWG cables for AWG cables ample for the light source color of the light source douring storage and furing operation during storage arrivinmental category during operation according to IEC diobal Warning Potential [CO2 eq] during operation foliable Warning Potential [CO2 eq] during operation foliable Warning Potential [CO2 eq] during operation foliable Warning Potential [CO2 eq] during operation for modules and accessories for installation opening mounting diameter solid with core of installation diameter found substallation width shape of the installation diameter solid with core of the solid with accessories for installation width stallation wether the solid with accessories solid with core of the stallation wether the solid with accessories solid without core end processing 2x (0.5 0.75 mm²) 2x (1.0 1.5 mm²) 2x (1.0	relative positive tolerance of the supply voltage	20 %		
type of electrical connection other of modules and accessories Screw-type terminal scholar of the interest of the light scholar of the interest of the light scholar of the interest of the light scholar	Control circuit/ Control	_		
type of electrical connectation	inrush current maximum	3 A		
type of connectable conductor cross-sections • solid without core end processing • solid without core end processing • finely stranded without core end processing • for AWG cables • for Modules and accessories • for modules and accessories • front plate mounting • for Modules and accessories • front plate mounting • fro	Connections/ Terminals			
solid with core end processing solid without core end processing finely stranded with core end processing finely stranded without core end processing finely stranded with core end processing finely stranded with core end processing finely stranded with core end processing finely stranded without core end processing finely stranded without core end processing finely stranded without end processing finely stranded without end end end processing finely stranded without end	type of electrical connection	other		
• solid with core end processing • solid without core end processing • finely stranded without end end of life • form plate mounting diameter • form plate	 of modules and accessories 	Screw-type terminal		
• solid without core end processing • finely stranded with core end processing • finely stranded without core end processing • finely stranded without core end processing • for AVIG cables 2x (1.0 1.5 mm²) • for AVIG cables 2x (18 14) tightening torque with screw-type terminals anp type of light source cotor of the light source light intensity 900 1 400 mcd mibiont conditions ambient temperature • during operation • during storage environmental category during operation according to IEC 60721 aprixonmental Foduct Declaration(EPD) Solobal Warming Potential [CO2 eq] during operation • of Warming Potential [CO2 eq] during operation • of Warming Potential [CO2 eq] during operation • of Both Warming Potential [CO2 eq] during operation • of Both Warming Potential [CO2 eq] during operation • of Both Warming Potential [CO2 eq] during operation • of modules and accessories height 40 mm width 30 mm shape of the installation opening round mounting diameter 9 23 mm postitive tolerance of installation diameter mounting height installation width 11.8 mm installation distallation diameter mounting height installation diameter of the right warming potential (app to the stallation diameter mounting height installation depth 9 provals Cortificatos	type of connectable conductor cross-sections			
• finely stranded with core end processing • finely stranded without core end processing • for AWG cables 2x (1.01,5 mm²) • for AWG cables 11,2 mm tightening torque of the screws in the bracket 11,2 mm tightening torque with screw-type terminals amp **Type of light source color of the light source LED	 solid with core end processing 	2x (0.5 0.75 mm²)		
• finely stranded without core end processing • for AWC cables 2x (18 14) tightening torque of the screws in the bracket tightening torque with screw-type terminals amp type of light source color of the light source glow light intensity support the screws of the light source eduring operation • during operation • during storage environmental category during operation according to IEC environmental Product Declaration(EPD) Silobal Warming Potential [CO2 eq] during amenifacturing Global Warming Potential [CO2 eq] during operation global warming potential [CO2 eq] during operation e) 0.566 kg Global Warming Potential [CO2 eq] during operation global warming potential [CO2 eq] during operation e) 0.566 kg Global warming potential [CO2 eq] during operation global warming potential [CO2 eq] after end of life of modules and accessories Front plate mounting height front plate mounting front plate mounting mounting diameter global warming potential for installation opening mounting diameter global warming potential for installation diameter global warming potent	 solid without core end processing 	2x (1.0 1.5 mm²)		
* for AWG cables * 2x (18 14) tightening torque of the screws in the bracket 1 1.2 N·m 3 0.9 N·m amp type of light source Color of the light source UED Solor of the light source Uellow Solor of the light source Ool of the light source Uellow Solor of the light source Ool of the light source Ool of the light source Uellow Solor of the light source Ool of the light source Uellow Solor of the light source Ool of the light source Ool of the light source Uellow Solor of the light source Ool of the light source Ool of the light source Ool of the light source Uellow Ool of the light source Uellow Ool of the light source Ool of the light source Ool of the light source Uellow Uellow Ool of the light source Uellow Uellow Ool of the light source Uellow Ool of the light source Uellow Ool of the light source Uellow Ool of the light source Ool of the light source Uellow Ool of the light source Ool of the light source Ool of the light source Uellow Ool of the light source Uellow Ool of the light source Uellow Ool of the light source	 finely stranded with core end processing 	2x (0.5 1.5 mm²)		
tightening torque of the screws in the bracket tightening torque with screw-type terminals army type of light source color of the light source light intensity subject conditions ambient temperature during storage environmental category during operation according to IEC softoal Warming Potential [CO2 eq] total Global Warming Potential [CO2 eq] during manufacturing Global Warming Potential [CO2 eq] during operation statellation/mounting/dimensions front plate mounting front plate mounting width soft mounting diameter environmental categories of the installation opening mounting diameter environmental footprint Environmental Product Declaration(EPD) Yes Global Warming Potential [CO2 eq] during manufacturing 0.586 kg Global Warming Potential [CO2 eq] during manufacturing 0.235 kg global warming potential [CO2 eq] during operation 0.235 kg global warming potential [CO2 eq] after end of life 0.015 kg enstallation/mounting/dimensions environmental footprint 2.3 mm shape of the installation opening mounting diameter 0.4 mm mounting diameter 0.4 mm mounting height 11.8 mm installation width 129.5 mm installation width installation width installation width installation depth 49.7 mm	 finely stranded without core end processing 	2x (1,0 1,5 mm²)		
tightening torque with screw-type terminals amp type of light source color of the light source light intensity gellow light intensity eduring storage environmental category during operation according to IEC anvironmental footprint Environmental Product Declaration(EPD) Global Warming Potential [CO2 eq] during manufacturing global warming Potential [CO2 eq] during operation stallation/mounting/dimensions fastening method of modules and accessories height shape of the installation opening mounting diameter positive tolerance of installation diameter mounting height installation width installation width listing and installation depth speprovals Certificates	• for AWG cables	2x (18 14)		
type of light source LED Sellow LED Sellow LED Sellow Sellow	tightening torque of the screws in the bracket	1 1.2 N·m		
type of light source LED color of the light source yellow light intensity 900 1 400 mcd mbient conditions ambient temperature - during operation -25 +70 °C - during storage -40 +80 °C aminomental category during operation according to IEC 30 MS, 382, 382, 386 (with relative air humidity of 10 95%, no condensation operation permitted for all devices behind front panel) force of the storage of th	tightening torque with screw-type terminals	0.8 0.9 N·m		
color of the light source light intensity 900 1 400 mcd whitent conditions ambient temperature • during operation • during storage environmental category during operation according to IEC 60721 sinvironmental footprint Environmental Product Declaration(EPD) Global Warming Potential [CO2 eq] total Global Warming Potential [CO2 eq] during manufacturing Global Warming Potential [CO2 eq] during operation global warming potential [CO2 eq] during manufacturing Global Warming Potential [CO2 eq] during operation global warming potential [CO2 eq] after end of life -0.015 kg front plate mounting front plate mounting of modules and accessories front plate mounting height 40 mm width 30 mm shape of the installation opening mounting diameter positive tolerance of installation diameter mounting height installation width 29.5 mm installation depth 49.7 mm popprovals Certificates	amp			
light intensity 900 1 400 mcd mbient conditions ambient temperature • during operation • during storage environmental category during operation according to IEC 60721 environmental footprint Environmental Footurint Environmental [CO2 eq] total 0.787 kg Global Warming Potential [CO2 eq] during manufacturing 0.566 kg Global Warming Potential [CO2 eq] during operation 0.235 kg global warming potential [CO2 eq] after end of life 0.015 kg statistication/ mounting/ dimensions fastening method front plate mounting 6.00 mm width 30 mm shape of the installation opening round mounting diameter 2.2.3 mm positive tolerance of installation diameter mounting height 11.8 mm installation width 29.5 mm installation depth 49.7 mm poprovals Certificates	type of light source	LED		
ambient conditions ambient temperature	color of the light source	yellow	yellow	
ambient temperature	light intensity	900 1 400 mcd		
 during operation during storage 40 +80 °C environmental category during operation according to IEC 80721 3M6, 3S2, 3B2, 3K6 (with relative air humidity of 10 95%, no condensation operation permitted for all devices behind front panel) invironmental footprint Environmental Product Declaration(EPD) Yes Global Warming Potential [CO2 eq] total 0.787 kg Global Warming Potential [CO2 eq] during manufacturing 0.566 kg Global Warming Potential [CO2 eq] during operation 0.235 kg global warming potential [CO2 eq] after end of life -0.015 kg installation/mounting/ dimensions front plate mounting e of modules and accessories Front plate mounting height 40 mm width 30 mm shape of the installation opening round mounting diameter 22.3 mm positive tolerance of installation diameter 0.4 mm mounting height 11.8 mm installation width 29.5 mm installation depth 49.7 mm 	Ambient conditions			
environmental category during operation according to IEC and 60721	ambient temperature			
environmental category during operation according to IEC 60721 3M6, 3S2, 3B2, 3K6 (with relative air humidity of 10 95%, no condensation operation permitted for all devices behind front panel) invironmental Froduct Declaration(EPD) Yes Global Warming Potential [CO2 eq] total 0.787 kg Global Warming Potential [CO2 eq] during manufacturing 0.566 kg Global Warming Potential [CO2 eq] during operation 0.235 kg global warming potential [CO2 eq] after end of life -0.015 kg Installation/ mounting/ dimensions fastening method for mounting method of mounting diameter 22.3 mm positive tolerance of installation diameter 0.4 mm mounting height 11.8 mm installation width 29.5 mm installation depth 49.7 mm	during operation	-25 +70 °C		
operation permitted for all devices behind front panel) invironmental Footprint Environmental Product Declaration(EPD) Yes Global Warming Potential [CO2 eq] total 0.787 kg Global Warming Potential [CO2 eq] during manufacturing 0.566 kg Global Warming Potential [CO2 eq] during operation 0.235 kg global warming potential [CO2 eq] after end of life -0.015 kg Istallation/ mounting/ dimensions fastening method of modules and accessories front plate mounting height 40 mm width 30 mm shape of the installation opening mounting diameter 22.3 mm positive tolerance of installation diameter mounting height 11.8 mm installation width 29.5 mm installation depth hyprovals Certificates	during storage	-40 +80 °C		
Environmental Product Declaration(EPD) Global Warming Potential [CO2 eq] total Global Warming Potential [CO2 eq] during manufacturing Global Warming Potential [CO2 eq] during manufacturing Global Warming Potential [CO2 eq] during operation global warming potential [CO2 eq] after end of life -0.015 kg Installation/ mounting/ dimensions fastening method of modules and accessories Front plate mounting Height 40 mm width 30 mm shape of the installation opening mounting diameter positive tolerance of installation diameter mounting height 11.8 mm installation width 29.5 mm installation depth 49.7 mm		3M6, 3S2, 3B2, 3K6 (with relative air humidity of 10 95%, no condensation in		
Global Warming Potential [CO2 eq] total 0.787 kg Global Warming Potential [CO2 eq] during manufacturing 0.566 kg Global Warming Potential [CO2 eq] during operation 0.235 kg global warming potential [CO2 eq] after end of life -0.015 kg Installation/ mounting/ dimensions fastening method front plate mounting • of modules and accessories Front plate mounting height 40 mm width 30 mm shape of the installation opening round mounting diameter 22.3 mm positive tolerance of installation diameter 0.4 mm mounting height 11.8 mm installation width 29.5 mm installation depth 49.7 mm	invironmental footprint			
Global Warming Potential [CO2 eq] during manufacturing Global Warming Potential [CO2 eq] during operation global warming potential [CO2 eq] after end of life -0.015 kg statllation/ mounting/ dimensions fastening method of modules and accessories front plate mounting height 40 mm width 30 mm shape of the installation opening mounting diameter 22.3 mm positive tolerance of installation diameter mounting height 11.8 mm installation width 29.5 mm installation depth 49.7 mm	Environmental Product Declaration(EPD)	Yes		
Global Warming Potential [CO2 eq] during operation global warming potential [CO2 eq] after end of life -0.015 kg stallation/ mounting/ dimensions fastening method of modules and accessories front plate mounting height 40 mm width 30 mm shape of the installation opening mounting diameter 22.3 mm positive tolerance of installation diameter mounting height 11.8 mm installation width 29.5 mm installation depth 49.7 mm	Global Warming Potential [CO2 eq] total	0.787 kg		
global warming potential [CO2 eq] after end of life -0.015 kg fastening method of modules and accessories front plate mounting height 40 mm width 30 mm shape of the installation opening mounting diameter 22.3 mm positive tolerance of installation diameter mounting height 11.8 mm installation width 29.5 mm installation depth 49.7 mm	Global Warming Potential [CO2 eq] during manufacturing	0.566 kg		
fastening method of modules and accessories feight width shape of the installation opening mounting diameter positive tolerance of installation diameter mounting height installation width 29.5 mm installation depth installation depth installation diameter popprovals Certificates	Global Warming Potential [CO2 eq] during operation	0.235 kg		
fastening method of modules and accessories Front plate mounting height 40 mm width 30 mm shape of the installation opening round mounting diameter positive tolerance of installation diameter mounting height 11.8 mm installation width 29.5 mm installation depth 49.7 mm	global warming potential [CO2 eq] after end of life	-0.015 kg		
● of modules and accessories Front plate mounting 40 mm width 30 mm shape of the installation opening mounting diameter 22.3 mm positive tolerance of installation diameter 0.4 mm mounting height 11.8 mm installation width 29.5 mm installation depth 49.7 mm	nstallation/ mounting/ dimensions			
● of modules and accessories Front plate mounting 40 mm width 30 mm shape of the installation opening mounting diameter 22.3 mm positive tolerance of installation diameter 0.4 mm mounting height 11.8 mm installation width 29.5 mm installation depth 49.7 mm	fastening method	front plate mounting		
height 40 mm width 30 mm shape of the installation opening round mounting diameter 22.3 mm positive tolerance of installation diameter 0.4 mm mounting height 11.8 mm installation width 29.5 mm installation depth 49.7 mm	_			
width 30 mm shape of the installation opening round mounting diameter 22.3 mm positive tolerance of installation diameter 0.4 mm mounting height 11.8 mm installation width 29.5 mm installation depth 49.7 mm	height			
shape of the installation opening round mounting diameter 22.3 mm positive tolerance of installation diameter 0.4 mm mounting height 11.8 mm installation width 29.5 mm installation depth 49.7 mm	•			
mounting diameter 22.3 mm positive tolerance of installation diameter 0.4 mm mounting height 11.8 mm installation width 29.5 mm installation depth 49.7 mm				
positive tolerance of installation diameter 0.4 mm mounting height 11.8 mm installation width 29.5 mm installation depth 49.7 mm Approvals Certificates				
mounting height 11.8 mm installation width 29.5 mm installation depth 49.7 mm Approvals Certificates				
installation width 29.5 mm installation depth 49.7 mm Approvals Certificates	•			
installation depth 49.7 mm Approvals Certificates				
Approvals Certificates				
	·			
			Declaration of Con-	





Confirmation







Declaration of Conformity

Test Certificates

Marine / Shipping



Type Test Certificates/Test Report









other I	Environment
---------	-------------

<u>Confirmation</u> <u>Environmental Confirmations</u>

Further information

Siemens has decided to exit the Russian market (see here).

https://press.siemens.com/global/en/pressrelease/siemens-wind-down-russian-business

Siemens is working on the renewal of the current EAC certificates.

Please contact your local Siemens office on the status of validity of the EAC certification if you intend to import or offer to supply these products to an EAC relevant market (other than the sanctioned EAEU member states Russia or Belarus).

Information on the packaging

https://support.industry.siemens.com/cs/ww/en/view/109813875

Information- and Downloadcenter (Catalogs, Brochures,...)

https://www.siemens.com/ic10

Industry Mall (Online ordering system)

https://mall.industry.siemens.com/mall/en/en/Catalog/product?mlfb=3SU1106-6AA30-1AA0

Cax online generator

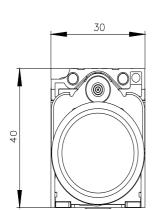
http://support.automation.siemens.com/WW/CAXorder/default.aspx?lang=en&mlfb=3SU1106-6AA30-1AA0

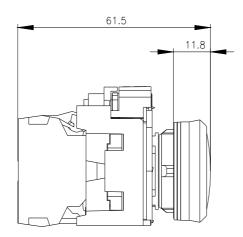
Service&Support (Manuals, Certificates, Characteristics, FAQs,...)

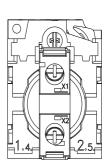
https://support.industry.siemens.com/cs/ww/en/ps/3SU1106-6AA30-1AA0

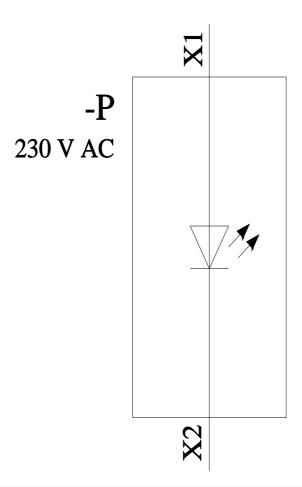
Image database (product images, 2D dimension drawings, 3D models, device circuit diagrams, EPLAN macros, ...)

http://www.automation.siemens.com/bilddb/cax_de.aspx?mlfb=3SU1106-6AA30-1AA0&lang=en









last modified: 11/8/2023 🖸