# **SIEMENS**

## **Data sheet**



Indicator lights, 22 mm, round, plastic, amber, lens, smooth, with holder, LED module with integrated LED 110 V AC, screw terminal

product brand name	SIRIUS ACT
product designation	Indicator lights
design of the product	Complete unit
product type designation	3SU1
product line	Plastic, black, 22 mm
manufacturer's article number	
<ul> <li>of supplied LED module</li> </ul>	3SU1401-1BC00-1AA0
of the supplied holder	3SU1550-0AA10-0AA0
<ul> <li>of supplied repeater</li> </ul>	3SU1001-6AA00-0AA0
Enclosure	
number of command points	1
Actuator	
product extension optional light source	Yes
color	
of the actuating element	amber
material of the actuating element	plastic
shape of the actuating element	round
outer diameter of the actuating element	29.45 mm
Front ring	
product component front ring	No
Holder	
material of the holder	Plastic
Display	
number of LED modules	1
General technical data	
product component light source	Yes
insulation voltage rated value	320 V
degree of pollution	3
surge voltage resistance rated value	4 kV
protection class IP	IP66, IP67, IP69(IP69K)
of the terminal	IP20
degree of protection NEMA rating	1, 2, 3, 3R, 4, 4X, 12, 13
shock resistance	
• according to IEC 60068-2-27	sinusoidal half-wave 15g / 11 ms
<ul> <li>for railway applications according to EN 61373</li> </ul>	Category 1, Class B
reference code according to IEC 81346-2	P
Substance Prohibitance (Date)	10/01/2014
SVHC substance name	Blei - 7439-92-1 Bleimonoxid (Bleioxid) - 1317-36-8 2-Methyl-1-(4-methylthiophenyl)-2-morpho - 71868-10-5

Supply voltage	
type of voltage of the supply voltage of the light source	AC
supply voltage of the light source at AC	
at 50 Hz rated value	110 V
at 60 Hz rated value	110 V
at 60 Hz rated value	110 110 V
relative negative tolerance of the supply voltage	20 %
relative positive tolerance of the supply voltage	20 %
Control circuit/ Control	
inrush current maximum	3 A
Connections/ Terminals	
type of electrical connection	other
of modules and accessories	Screw-type terminal
type of connectable conductor cross-sections	
solid with core end processing	2x (0.5 0.75 mm²)
solid without core end processing	2x (1.0 1.5 mm²)
finely stranded with core end processing	2x (0.5 1.5 mm²)
finely stranded without core end processing	2x (1,0 1,5 mm²)
• for AWG cables	2x (18 14)
tightening torque of the screws in the bracket	1 1.2 N·m
tightening torque with screw-type terminals	0.8 0.9 N·m
amp	3.3 0.0 11 11
type of light source	LED
color of the light source	amber
light intensity	900 1 400 mcd
Ambient conditions	300 1 400 mod
ambient temperature	
during operation	-25 +70 °C
during operation     during storage	-40 +80 °C
environmental category during operation according to IEC 60721	3M6, 3S2, 3B2, 3K6 (with relative air humidity of 10 95%, no condensation in operation permitted for all devices behind front panel)
Environmental footprint	
Environmental Product Declaration(EPD)	Yes
Global Warming Potential [CO2 eq] total	0.787 kg
Global Warming Potential [CO2 eq] during manufacturing	0.566 kg
Global Warming Potential [CO2 eq] during operation	0.235 kg
global warming potential [CO2 eq] after end of life	-0.015 kg
nstallation/ mounting/ dimensions	212.00.19
fastening method	front plate mounting
ractoring motion	Front plate mounting
<ul> <li>of modules and accessories</li> </ul>	
of modules and accessories	
height	40 mm
height width	40 mm 30 mm
height width shape of the installation opening	40 mm 30 mm round
height width shape of the installation opening mounting diameter	40 mm 30 mm round 22.3 mm
height width shape of the installation opening mounting diameter positive tolerance of installation diameter	40 mm 30 mm round 22.3 mm 0.4 mm
height width shape of the installation opening mounting diameter positive tolerance of installation diameter mounting height	40 mm 30 mm round 22.3 mm 0.4 mm 11.8 mm
height width shape of the installation opening mounting diameter positive tolerance of installation diameter mounting height installation width	40 mm 30 mm round 22.3 mm 0.4 mm 11.8 mm 29.5 mm
height width shape of the installation opening mounting diameter positive tolerance of installation diameter mounting height installation width installation depth	40 mm 30 mm round 22.3 mm 0.4 mm 11.8 mm
height width shape of the installation opening mounting diameter positive tolerance of installation diameter mounting height installation width	40 mm 30 mm round 22.3 mm 0.4 mm 11.8 mm 29.5 mm





Confirmation







Declaration of Conformity

**Test Certificates** 

Marine / Shipping



Type Test Certificates/Test Report









other	Environment
otner	Environmen

<u>Confirmation</u> <u>Environmental Confirmations</u>

#### Further information

Siemens has decided to exit the Russian market (see here).

https://press.siemens.com/global/en/pressrelease/siemens-wind-down-russian-business

## Siemens is working on the renewal of the current EAC certificates.

Please contact your local Siemens office on the status of validity of the EAC certification if you intend to import or offer to supply these products to an EAC relevant market (other than the sanctioned EAEU member states Russia or Belarus).

### Information on the packaging

https://support.industry.siemens.com/cs/ww/en/view/109813875

Information- and Downloadcenter (Catalogs, Brochures,...)

https://www.siemens.com/ic10

Industry Mall (Online ordering system)

https://mall.industry.siemens.com/mall/en/en/Catalog/product?mlfb=3SU1103-6AA00-1AA0

Cax online generator

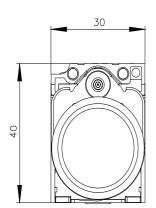
http://support.automation.siemens.com/WW/CAXorder/default.aspx?lang=en&mlfb=3SU1103-6AA00-1AA0

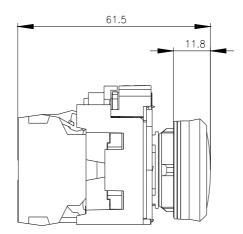
Service&Support (Manuals, Certificates, Characteristics, FAQs,...)

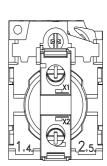
https://support.industry.siemens.com/cs/ww/en/ps/3SU1103-6AA00-1AA0

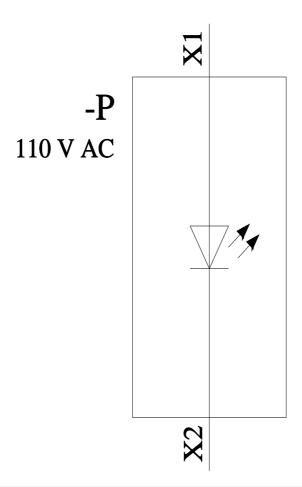
Image database (product images, 2D dimension drawings, 3D models, device circuit diagrams, EPLAN macros, ...)

http://www.automation.siemens.com/bilddb/cax\_de.aspx?mlfb=3SU1103-6AA00-1AA0&lang=en









last modified: 11/8/2023 🖸