SIEMENS

Data sheet



Indicator lights, 22 mm, round, plastic, clear, lens, smooth, with holder, LED module, with integrated LED 24 V AC/DC, Spring-type terminal

product brand name	SIRIUS ACT
product designation	Indicator lights
design of the product	Complete unit
product type designation	3SU1
product line	Plastic, black, 22 mm
manufacturer's article number	
of supplied LED module	3SU1401-1BB60-3AA0
of the supplied holder	3SU1550-0AA10-0AA0
of supplied repeater	3SU1001-6AA70-0AA0
Enclosure	
number of command points	1
Actuator	
product extension optional light source	Yes
color	
 of the actuating element 	clear
material of the actuating element	plastic
shape of the actuating element	round
outer diameter of the actuating element	29.45 mm
Front ring	
product component front ring	No
Holder	
material of the holder	Plastic
Display	
number of LED modules	1
General technical data	
product component light source	Yes
insulation voltage rated value	320 V
degree of pollution	3
surge voltage resistance rated value	4 kV
protection class IP	IP66, IP67, IP69(IP69K)
of the terminal	IP20
degree of protection NEMA rating	1, 2, 3, 3R, 4, 4X, 12, 13
shock resistance	
 according to IEC 60068-2-27 	sinusoidal half-wave 15g / 11 ms
 for railway applications according to EN 61373 	Category 1, Class B
reference code according to IEC 81346-2	Р
Substance Prohibitance (Date)	10/01/2014
SVHC substance name	Bleimonoxid (Bleioxid) - 1317-36-8 2-Methyl-1-(4-methylthiophenyl)-2-morpho - 71868-10-5
Supply voltage	

Innush current maximum 2 A Connections/ Terminals type of electrical connection of modules and accessories solid without core end processing innel y stranded with core end processing of new y stranded without core end processing of AWG cables tightening torque of the screws in the bracket amportupe of light source color of the light source old uring operation during operation during operation during operation during operation offortal category during operation according to IEC 670721 Environmental Footprint Environmental Footprint Environmental Footential [CO2 eqi during manufacturing Global Warming Potential [CO2 eqi during manufacturing Global Warming Potential [CO2 eqi during manufacturing of modules and accessories ferind plate mounting/ dimensions ferind plate mounting/ dimensions ferind plate mounting/ dimensions ferind plate mounting/ dimensions ferind plate mounting dimensions ferind plate mounting dimension end mounting diameter out of the installation diameter out of mounting height installation width inst	* at 50 Hz rated value * at 60 Hz rated value 24 V * at 60 Hz rated value 24 V * 24 V * 24 V * 24 V * 25 V * 24 V * 25 V * 24 V * 25 V	type of voltage of the supply voltage of the light source	AC/DC	
	• at 60 Hz rated value • at 60 Hz rated value • at 60 Hz rated value • rated	supply voltage of the light source at AC		
		at 50 Hz rated value	24 V	
supply voltage of the light source at DC • rated value • rated value rated value rated value rated value rated value rotative negative tolerance of the supply voltage relative positive tolerance of the	supply voltage of the light source at DC • related value • related value 24 24 V relative negative tolerance of the supply voltage 25 % Control circuit Control Inrush current maximum 2 A Connections/ Terminals type of electrical connection • of modules and accessories • solid without core end processing • finely stranded with core end processing • finely stranded without core end processing • for AWG cables 1 12 N m Lamp type of light source color of the light source light intensity 4 Department of the light source subject in the stranger of the server in the bracket - during operation • during storage - during operation • during storage - auting	at 60 Hz rated value	24 V	
• rated value • v	* rated value 24 V 24 24 V 74 rated value 27 24 V 74 rated value 28 24 V 74 rated value 29 25 W 74 V 74 rated value 74 rated value 75 rated 75 rat	at 60 Hz rated value	24 24 V	
rated value relative negative tolerance of the supply voltage relative positive tolerance of the supply voltage 25 % Control Frominals Itype of electrical connection * of modules and accessories type of connectable conductor cress-sections * e solid without core and processing * of modules and accessories type of connectable conductor cress-sections * e solid without core and processing * of new yet stranded with core and processing * of modules and accessories * of new yet stranded with core and yet stranded with core and yet stranded yet	• rated value 24 24 V relative negative tolerance of the supply voltage 30 % relative positive tolerance of the supply voltage 25 %	supply voltage of the light source at DC		
relative negative tolerance of the supply voltage relative positive tolerance of the supply voltage 25 % Control circuit/ Control Inrush current maximum 2 A Connections/ Terminals Type of electrical connection • of modules and accessories spring-type terminal type of connectable conductor cross-sections • solid without core end processing • finely stranded without core end processing • finely stranded without core end processing • finely stranded without core end processing • for AVR cables	relative negative tolerance of the supply voltage 25 % Control circuit/ Control Inrush current maximum 2 A Connections/ Terminals type of electrical connection of the supply voltage 25 % Connections/ Terminals type of electrical connection of the supply voltage 25 % Connections/ Terminals type of connectable conductor cross-sections Spring-type terminal spring 25 % • of modules and accessories Spring-type terminal spring 25 % • of connectable conductor cross-sections Spring-type terminal spring 25 % • of connectable conductor cross-sections Spring-type terminal spring 25 % • for AVIG cables 26 % • for AVIG cables 27 % • for AVIG cables 27 % • for AVIG cables 27 % • for AVIG cables 28 % • for AVIG cables 30 % • for AVIG cables 30 % • for AVIG cables 40 % • for AVIG cabl	rated value	24 V	
relative positive tolerance of the supply voltage 25 % Control circuit/ Control Inrush current maximum 2 A Connections/ Terminals type of electrical connection of modules and accessories spring-type terminal type of connectable conductor cross-sections of solid without core end processing in finely stranded without core end processing of navy (25 1,5 mm²) 2x (22 1,5 mm²) 2x (23 1,5 mm²) 2x (24 18) 1x	relative positive tolerance of the supply voltage Control circuit Control Inrush current maximum 2 A Connections/ Torminals type of electrical connection of modules and accessories spring-type ferminal type of connectable conductor cross-sections • solid without core end processing • finely stranded with core end processing • finely stranded with core end processing • for A/MC cables • for A/MC cables • type of light source color of the light source old relight intensity • during operation • during operation • during operation • during operation • during storage environmental category during operation according to IEC 60721 Environmental Footprint Environmental Footprint Environmental Footprint Environmental (CO2 eq) during operation • of modules and accessories for nodules and accessories for nodules and accessories for the installation opening round mounting diameter 0.4 mm positive tolerance of installation diameter nounting leight 11.8 mm installation width installation depth Approvals Corrificates Declaration of the control	rated value	24 24 V	
Inrush current maximum 2 A	Control circuit/ Control Inrush current maximum 2 A Connections/ Torminals type of electrical connection of modules and accessories solid without core end processing infinely stranded without core end proce	relative negative tolerance of the supply voltage	30 %	
Innush current maximum 2 A Connections/ Terminals type of electrical connection of modules and accessories solid without core end processing innel y stranded with core end processing of new y stranded without core end processing of AWG cables tightening torque of the screws in the bracket amportupe of light source color of the light source old uring operation during operation during operation during operation during operation offortal category during operation according to IEC 670721 Environmental Footprint Environmental Footprint Environmental Footential [CO2 eqi during manufacturing Global Warming Potential [CO2 eqi during manufacturing Global Warming Potential [CO2 eqi during manufacturing of modules and accessories ferind plate mounting/ dimensions ferind plate mounting/ dimensions ferind plate mounting/ dimensions ferind plate mounting/ dimensions ferind plate mounting dimensions ferind plate mounting dimension end mounting diameter out of the installation diameter out of mounting height installation width inst	Inrush current maximum 2 A Connections/ Terminals type of electrical connection of modules and accessories solid without core end processing infinely stranded with core end processing infinely stranded without core end processing infinely stranded with	relative positive tolerance of the supply voltage	25 %	
type of electrical connection of modules and accessories type of connectable conductor cross-sections e solid without core end processing finely stranded without finely stranded with finely stranded without finely stranded with finely stranded without finely stra	type of electrical connection of modules and accessories type of connectable conductor cross-sections • solid without core end processing 2x (0.25 1.5 mm²) • finely stranded without core end processing 2x (0.25 1.5 mm²) • finely stranded without core end processing 2x (0.25 1.5 mm²) • finely stranded without core end processing 2x (0.25 1.5 mm²) • for AWG cables 2x (24 16) • tightening torque of the screws in the bracket 1 1.2 Nm Lamp Type of light source LED color of the light source white light intensity 900 1 400 mod Ambient conditions ambient temperature • during operation 4.25 +70 °C • during storage 40 +80 °C anytomental category during operation according to IEC environmental category during operation according to IEC colorations anytomental footprint Environmental Footprint Environmental Footprint Coloal Warming Potential (CO2 eq) during manufacturing 0.566 kg Global Warming Potential (CO2 eq) during operation 0.235 kg Global Warming Potential (CO2 eq) during operation 0.235 kg Global Warming Potential (CO2 eq) after end of life 0.015 kg Installation/mounting/dimensions fastening method for mounting/dimensions fastening method • of modules and accessories Front plate mounting mounting diameter 22.3 mm positive tolerance of installation diameter 0.4 mm mounting height 11.8 mm Installation width 29.5 mm installation width 49.7 mm Declaration of the conduct of the	Control circuit/ Control		
type of electrical connection of modules and accessories Spring-type terminal type of connectable conductor cross-sections osolid without core end processing infinely stranded without core end processing of finely stranded without core end processing of finely stranded without core end processing of finely stranded without core end processing of for AVIG cables of AVIG cables of the screws in the bracket tightening torque of the screws in the bracket tightening torque of the screws in the bracket LED color of the light source light intensity on 1400 mcd Ambient conditions ambient temperature of utning operation of utning operation of utning operation of utning storage of environmental category during operation according to IEC official Warming Potential (Co2 ce) during manufacturing Global Warming Potential (Co2 ce) during operation of modules and accessories festening method of modules and accessories for intensity onund mounting diameter out of modules and accessories finely strands and control time. The positive toterance of installation diameter out official warming diameter out official warming diameter out official warming diameter out official warming diameter for installation with the screw installation of mounting diameter out official warming diameter out	type of electrical connection of modules and accessories type of connectable conductor cross-sections osolid without core end processing infinely stranded with core end processing of finely stranded without end finely end finely end finely stranded without end finely end finely end finely stranded without end finely en	inrush current maximum	2 A	
• of modules and accessories type of connectable conductor cross-sections • solid without core end processing • finely stranded with core end processing • for AWG cables tightening torque of the screws in the bracket Lamp type of light source color of the light source light intensity ambient temperature • during operation • during storage environmental category during operation according to IEC environmental Foduct Declaration(EPD) Stoblad Warming Potential [CO2 eq] during manufacturing Global Warming Potential [CO2 eq] during operation • outside Marming Potential [CO2 eq] during operation • of modules and accessories festening method • of modules and accessories festening delated with the service and services and ser	• of modules and accessories type of connectable conductor cross-sections • solid without core end processing • finely stranded with core end processing • finely stranded with core end processing • finely stranded without core end processing • finely stranded without core end processing • finely stranded without core end processing • for AWC cables • for AWC cables • to for AWC ables • to for AWC ables • to fight source • LED • color of the light source • LED • white • light intensity • during operation • during storage • during storage • environmental category during operation according to IEC • environmental footprint Environmental Footprint Environmental Footprint Environmental [CO2 eq] during manufacturing Global Warming Potential [CO2 eq] during manufacturing Global Warming Potential [CO2 eq] during manufacturing Global Warming Potential [CO2 eq] during manufacturing José & g Global Warming Potential [CO2 eq] during operation • of modules and accessories fastening method • of modules and accessories fastening method • of modules and accessories front plate mounting mounting diameter positive tolerance of installation diameter nounting height 11. **M** Menual **M** Menua	Connections/ Terminals		
type of connectable conductor cross-sections • solid without core end processing • finely stranded with core end processing • finely stranded without core end processing • for AWG cables • for	type of connectable conductor cross-sections • solid without core end processing • finely stranded without core end processing • finely stranded without core end processing • finely stranded without core end processing • for AWG cables 2x (24 15 mm²) • for AWG cables 2x (24 16) tightening torque of the screws in the bracket 1 1.2 N·m	type of electrical connection	other	
• solid without core end processing • finely stranded with core end processing • finely stranded with core end processing • finely stranded without core end processing • for AWG cables 2x (0.25 1.5 mm²) • for AWG cables 2x (24 16) tightening torque of the screws in the bracket 1 1.2 N·m LED color of the light source LED color of the light source white light intensity 900 1 400 mcd Ambient conditions ambient temperature • during operation • during operation • during storage environmental category during operation according to IEC 60721 Environmental Footprint Environmental Footprint Environmental Footprint Environmental Footprint Environmental CO2 eq during manufacturing Global Warming Potential [CO2 eq] during manufacturing Global Warming Potential [CO2 eq] during operation o of modules and accessories fastening method of of modules and accessories height width shape of the installation opening mounting diameter 0.4 mm mounting leight installation width installation width installation width installation width installation depth 49,7 mm Approvals Certificates	• solid without core end processing • finely stranded with core end processing • finely stranded without core end processing • finely stranded without core end processing • for AWG cables 2x (0.25 1.5 mm²) • for AWG cables 2x (24 16) tightening torque of the screws in the bracket 1 1.2 N·m **The color of the light source color of the light source light intensity	 of modules and accessories 	Spring-type terminal	
• finely stranded with core end processing • finely stranded without core end processing • for AWG cables • for AWG cables tightening torque of the screws in the bracket 1 1.2 N·m type of light source color of the light source light intensity ## 1400 mcd ### 25 +70 °C ### 26 +80 °C ### 25 +70 °C ### 26 +80 °C ### 27 +80 °C ### 27 +80 °C ### 27 +80 °C ### 27 +80 °C ### 26 +80 °C ### 26 +80 °C ### 27 +80 °C ### 27 +80 °C ### 26 +80 °C ### 26 +80 °C ### 27 +80 °C ### 27 +80 °C ### 28 +80 °C ### 29 +80 °C ### 29 +80 °C ### 28 +80 °C ### 28 +80 °C ### 29 +80 °C ### 26 +80 °C ### 27 +80 °C ### 28 +80	• finely stranded with core end processing • finely stranded without core end processing • for AWG cables • for AWG cables 2x (22 1.6) tightening torque of the screws in the bracket 1 1.2 N·m Lemp type of light source color of the light source light intensity 900 1 400 mcd Ambient conditions ambient temperature • during storage • aviconmental category during operation according to IEC 60721 • Sagara Potential (CO2 eq) during manufacturing Global Warming Potential (CO2 eq) during manufacturing Global Warming Potential (CO2 eq) during manufacturing Global Warming Potential (CO2 eq) during operation • of modules and accessories • front plate mounting • of modules and accessories • height width 30 mm shape of the installation diameter positive tolerance of installation diameter positive tolerance of installation diameter positive tolerance of installation diameter mounting fleight 11.8 mm Installation width Installation depth Approvals Certificates Poclaration o Declaration o Declaration o Declaration o Declaration o	type of connectable conductor cross-sections		
• finely stranded without core end processing • for AWG cables tightening torque of the screws in the bracket almp type of light source color of the light source light intensity ambient conditions ambient temperature • during operation • during storage environmental category during operation according to IEC environmental footprint Environmental Froduct Declaration(EPD) Stobal Warming Potential [CO2 eq] during manufacturing Global Warming Potential [CO2 eq] during operation stablishing method • of modules and accessories fastening method • of modules and accessories felight width shape of the installation opening mounting diameter positive tolerance of installation diameter mounting height installation width installation width installation width installation width installation depth Approvals Certificates	• finely stranded without core end processing • for AWG cables 2x (24 16) 1 1.2 N·m 2x (24 16) 1 12 N·m 2x (24 14) 2x (25 17 0°C 2x (25 17	 solid without core end processing 	2x (0.25 1.5 mm²)	
tightening torque of the screws in the bracket 1 1.2 N·m Type of light source LED	tightening torque of the screws in the bracket 1 1.2 N·m type of light source color of the light source light intensity 900 1 400 mcd Ambient temperature during operation during storage -40 +80 °C environmental category during operation according to IEC 60721 environmental Froduct Declaration(EPD) Tenvironmental Product Declaration(EPD) Slobal Warming Potential [CO2 eq] during manufacturing Global Warming Potential [CO2 eq] during manufacturing global warming potential [CO2 eq] during operation global warming potential [CO2 eq] during manufacturing global warming potential [CO2 eq] during operation global warming potential [CO2 eq] during operation global warming potential [CO2 eq] during manufacturing for of modules and accessories height 40 mm width shape of the installation opening mounting diameter mounting diameter mounting diameter mounting height 11.8 mm installation width 11.8 mm installation width 11.8 mm installation width 11.8 mm installation width 11.8 mm installation depth Approvals Certificates Declaration o Declaration o Declaration o	 finely stranded with core end processing 	2x (0.25 0.75 mm²)	
tightening torque of the screws in the bracket LED type of light source color of the light source light intensity mbient conditions ambient temperature during operation during storage environmental category during operation according to IEC 60721 Environmental footprint Environmental Product Declaration(EPD) Global Warming Potential [CO2 eq] during manufacturing Global Warming Potential [CO2 eq] during operation solicibil warming potential [CO2 eq] during operation solicibil warming potential [CO2 eq] during operation operation operation operation operation operation operation solicibil front plate mounting of modules and accessories fastening method of modules and accessories front plate mounting mounting diameter opositive tolerance of installation diameter operation operation 1 1,2 N·m 1 1,2 N·m white librid blepht operation operation operation operation according to IEC 300 25 +70 °C -40 +80 °C -40 +80 °C 340 35, 35, 38, 38, 38, (with relative air humidity of 10 95%, no condensation operation operation permitted for all devices behind front panel) To system operation permitted for all devices behind front panel) To system operation operation permitted for all devices behind front panel) To system operation operation permitted for all devices behind front panel) To system operation operation permitted for all devices behind front panel) To system operation operation permitted for all devices behind front panel) To system operation operation permitted for all devices behind front panel) To system operation operation permitted for all devices behind front panel) To system operation operation permitted for all devices behind front panel) To system operation operation permitted for all devices behind front panel) To system operation permitted for all devices behind front panel) To system operation permitted for all devices behind front panel) To system operation permitted for all devices behind front panel) To system	tightening torque of the screws in the bracket 1 1.2 N·m type of light source color of the light source light intensity 900 1 400 mcd Ambient conditions ambient conditions ambient emperature • during operation • during storage environmental category during operation according to IEC 607 21 Environmental Froduct Declaration(EPD) Yes Global Warming Potential [CO2 eq] total Global Warming Potential [CO2 eq] during amurfacturing Global Warming Potential [CO2 eq] during operation global warming potential [CO2 eq] during operation for on during storage • of modules and accessories height width 30 mm shape of the installation opening mounting diameter positive tolerance of installation diameter mounting height 11.8 mm installation width 19.7 mm Approvals Certificates General Product Approval Declaration of De	 finely stranded without core end processing 	2x (0.25 1.5 mm²)	
type of light source LED color of the light source white white white source source white source source white source who can be source when so the source white source white source white source white source white s	type of light source	• for AWG cables	2x (24 16)	
type of light source color of the light source light intensity 900 1 400 mcd Ambient conditions ambient temperature • during operation • during storage environmental category during operation according to IEC 60721 environmental footprint Environmental Product Declaration(EPD) Yes Global Warming Potential [CO2 eq] total Global Warming Potential [CO2 eq] during manufacturing Global Warming Potential [CO2 eq] during operation global warming potential [CO2 eq] during operation of modules and accessories height width 30 mm shape of the installation depth Approvals Certificates	type of light source color of the light source light intensity 900 1 400 mcd Ambient conditions ambient temperature • during operation • during storage environmental category during operation according to IEC 60721 Environmental Froduct Declaration(EPD) Yes Global Warming Potential [CO2 eq] total Global Warming Potential [CO2 eq] during operation global marming Potential [CO2 eq] during operation font plate mounting fastening method • of modules and accessories fastening method • of modules and accessories festening method • of modules and accessories font plate mounting mounting diameter positive tolerance of installation diameter mounting diameter positive tolerance of installation diameter mounting height installation width 29.5 mm font plate mounting font plate mounting installation width 29.5 mm positive tolerance of installation diameter mounting height installation width 29.5 mm Approvals Certificates Declaration o Declaration o	tightening torque of the screws in the bracket	1 1.2 N·m	
color of the light source light intensity 900 1 400 mcd Ambient conditions ambient emperature • during operation • during storage environmental category during operation according to IEC 60721 Environmental footprint Environmental Product Declaration(EPD) Global Warming Potential [CO2 eq] total Global Warming Potential [CO2 eq] during manufacturing Global Warming Potential [CO2 eq] during operation global warming potential [CO2 eq] after end of life of modules and accessories fastening method of modules and accessories front plate mounting height 40 mm width 30 mm shape of the installation opening mounting diameter positive tolerance of installation diameter mounting height installation width 29.5 mm linstallation depth Approvals Certificates	color of the light source white light intensity 900 1 400 mcd Ambient conditions ambient temperature	Lamp		
Ilight intensity Ambient conditions ambient temperature • during operation • during storage environmental category during operation according to IEC 60721 Environmental footprint Environmental Product Declaration(EPD) (Slobal Warming Potential [CO2 eq] total (Slobal Warming Potential [CO2 eq] during operation Global Warming Potential [CO2 eq] after end of life o 0.235 kg global warming potential [CO2 eq] after end of life o 1.015 kg Installation mounting/ dimensions Front plate mounting width 30 mm shape of the installation diameter positive tolerance of installation diameter mounting height installation width 29.5 mm lastallation depth Approvals Certificates	Ilight intensity Ambient conditions ambient temperature • during operation • during storage environmental category during operation according to IEC 60721 Environmental Footprint Environmental Product Declaration(EPD) Global Warming Potential [CO2 eq] during manufacturing Global Warming Potential [CO2 eq] during operation global warming potential [CO2 eq] after end of life nstallation/mounting/dimensions fastening method • of modules and accessories height width shape of the installation opening mounting diameter positive tolerance of installation diameter mounting height installation depth Approvals General Product Approval -25 +70 °C -26 +70 °C -40 +80 °C 3MG, 352, 382, 3K6 (with relative air humidity of 10 95%, no condense operation permitted for all devices behind front panel) 75	type of light source	LED	
Ambient conditions ambient temperature • during operation • during storage environmental category during operation according to IEC environmental footprint Environmental Product Declaration(EPD) Global Warming Potential [CO2 eq] during manufacturing Global Warming Potential [CO2 eq] during operation Global Warming Potential [CO2 eq] during manufacturing Global Warming Potential [CO2 eq] during operation Global Warming Potential [CO2 eq] during operation Durit kg Global Warming Potential [CO2 eq] during operation Outs kg Global warming potential [CO2 eq] after end of life outs kg fastening method of modules and accessories front plate mounting height 40 mm width shape of the installation opening mounting diameter positive tolerance of installation diameter mounting height 11.8 mm installation width 29.5 mm Installation depth Approvals Certificates	Ambient conditions ambient temperature	color of the light source	white	
ambient temperature	ambient temperature • during operation • during storage environmental category during operation according to IEC 60721 Environmental footprint Environmental Product Declaration(EPD) Global Warming Potential [CO2 eq] total Global Warming Potential [CO2 eq] during annufacturing Global Warming Potential [CO2 eq] during operation global warming potential [CO2 eq] during operation global warming potential [CO2 eq] after end of life nstallation/ mounting/ dimensions fastening method of modules and accessories height width 30 mm shape of the installation opening mounting diameter positive tolerance of installation diameter mounting height installation width 29.5 mm installation width installation depth Approvals Ceneral Product Approval Declaration o	light intensity	900 1 400 mcd	
 • during operation • during storage -40 +80 °C and system and system a	• during operation • during storage • anvironmental category during operation according to IEC 60721 SM6, 3S2, 3B2, 3K6 (with relative air humidity of 10 95%, no condensa operation permitted for all devices behind front panel) Environmental Product Declaration(EPD) Global Warming Potential [CO2 eq] total Global Warming Potential [CO2 eq] during manufacturing Global Warming Potential [CO2 eq] during operation global warming potential [CO2 eq] after end of life -0.015 kg Installation/ mounting/ dimensions fastening method • of modules and accessories height 40 mm width 30 mm shape of the installation opening mounting diameter positive tolerance of installation diameter nounting height 11.8 mm installation width installation depth Approvals Certificates General Product Approval Declaration o	Ambient conditions		
oluring storage environmental category during operation according to IEC 60721 substituting a second permitted for all devices behind front panel) Environmental Footprint Environmental Footprint Environmental Product Declaration(EPD) Global Warming Potential [CO2 eq] total Global Warming Potential [CO2 eq] during manufacturing Global Warming Potential [CO2 eq] during operation global warming potential [CO2 eq] after end of life of modules and accessories fastening method of modules and accessories height width shape of the installation opening mounting diameter positive tolerance of installation diameter mounting height installation width installation width installation depth Approvals Certificates	oluring storage environmental category during operation according to IEC 60721 Sample	ambient temperature		
environmental category during operation according to IEC 60721 Sample operation permitted for all devices behind front panel) Servironmental footprint Environmental Product Declaration(EPD) Global Warming Potential [CO2 eq] total Global Warming Potential [CO2 eq] during manufacturing Global Warming Potential [CO2 eq] during operation Global warming potential [CO2 eq] during operation O.235 kg global warming potential [CO2 eq] after end of life of modules and accessories front plate mounting of modules and accessories height width 30 mm shape of the installation opening mounting diameter positive tolerance of installation diameter mounting height installation width installation width installation depth Approvals Certificates	environmental category during operation according to IEC 60721 SM6, 3S2, 3B2, 3K6 (with relative air humidity of 10 95%, no condense operation permitted for all devices behind front panel) Environmental Froduct Declaration(EPD) Global Warming Potential [CO2 eq] total Global Warming Potential [CO2 eq] during manufacturing Global Warming Potential [CO2 eq] during operation Global Warming Potential [CO2 eq] after end of life -0.015 kg Installation/ mounting/ dimensions fastening method of modules and accessories front plate mounting width 30 mm shape of the installation opening mounting diameter positive tolerance of installation diameter mounting height installation width 29.5 mm installation depth Approvals Declaration o	during operation	-25 +70 °C	
coperation permitted for all devices behind front panel) Environmental Product Declaration(EPD) Global Warming Potential [CO2 eq] total Global Warming Potential [CO2 eq] during manufacturing Global Warming Potential [CO2 eq] during operation Global Warming Potential [CO2 eq] after end of life Journal of mounting dimensions fastening method of modules and accessories front plate mounting width width shape of the installation opening mounting diameter positive tolerance of installation diameter mounting height installation width installation depth Approvals Certificates	coperation permitted for all devices behind front panel) Environmental Product Declaration(EPD) Global Warming Potential [CO2 eq] total Global Warming Potential [CO2 eq] during manufacturing Global Warming Potential [CO2 eq] during operation Global Warming Potential [CO2 eq] during operation Global warming potential [CO2 eq] after end of life -0.015 kg Installation/ mounting/ dimensions fastening method of modules and accessories Front plate mounting width 30 mm shape of the installation opening mounting diameter positive tolerance of installation diameter mounting height 11.8 mm installation width 29.5 mm installation depth Approvals Certificates Declaration o	during storage	-40 +80 °C	
Environmental Product Declaration(EPD) Global Warming Potential [CO2 eq] total Global Warming Potential [CO2 eq] during manufacturing Global Warming Potential [CO2 eq] during operation Global Warming Potential [CO2 eq] during operation Journal of the potential [CO2 eq] after end of life Journal of the potential [CO2 eq] after end of life Journal of the potential of the p	Environmental Product Declaration(EPD) Global Warming Potential [CO2 eq] total Global Warming Potential [CO2 eq] during manufacturing Global Warming Potential [CO2 eq] during operation global warming potential [CO2 eq] after end of life -0.015 kg Installation/ mounting/ dimensions fastening method of modules and accessories front plate mounting height 40 mm width 30 mm shape of the installation opening mounting diameter positive tolerance of installation diameter mounting height 11.8 mm installation width 29.5 mm installation depth Approvals Certificates Pediat Approval Declaration o			5%, no condensation in
Global Warming Potential [CO2 eq] total 0.787 kg Global Warming Potential [CO2 eq] during manufacturing 0.566 kg Global Warming Potential [CO2 eq] during operation 0.235 kg global warming potential [CO2 eq] after end of life -0.015 kg Installation/ mounting/ dimensions fastening method front plate mounting front plate mounting front plate mounting height 40 mm width 30 mm shape of the installation opening round mounting diameter 22.3 mm positive tolerance of installation diameter 0.4 mm mounting height 11.8 mm installation width 29.5 mm installation depth 49.7 mm Approvals Certificates	Global Warming Potential [CO2 eq] total 0.787 kg Global Warming Potential [CO2 eq] during manufacturing 0.566 kg Global Warming Potential [CO2 eq] during operation 0.235 kg global warming potential [CO2 eq] after end of life -0.015 kg Installation/ mounting/ dimensions fastening method front plate mounting of modules and accessories Front plate mounting height 40 mm width 30 mm shape of the installation opening round mounting diameter 22.3 mm positive tolerance of installation diameter 0.4 mm mounting height 11.8 mm installation width 29.5 mm installation depth 49.7 mm Approvals Certificates Declaration o	Environmental footprint		
Global Warming Potential [CO2 eq] during manufacturing Global Warming Potential [CO2 eq] during operation global warming potential [CO2 eq] after end of life -0.015 kg Installation/ mounting/ dimensions fastening method of modules and accessories front plate mounting height 40 mm width 30 mm shape of the installation opening mounting diameter positive tolerance of installation diameter mounting height 11.8 mm installation width 29.5 mm installation depth Approvals Certificates	Global Warming Potential [CO2 eq] during manufacturing Global Warming Potential [CO2 eq] during operation global warming potential [CO2 eq] after end of life -0.015 kg Installation/ mounting/ dimensions fastening method of modules and accessories front plate mounting height 40 mm width 30 mm shape of the installation opening mounting diameter 22.3 mm positive tolerance of installation diameter mounting height 11.8 mm installation width 29.5 mm Installation depth Approvals Certificates General Product Approval	Environmental Product Declaration(EPD)	Yes	
Global Warming Potential [CO2 eq] during operation global warming potential [CO2 eq] after end of life -0.015 kg Installation/ mounting/ dimensions fastening method of modules and accessories Front plate mounting height 40 mm width 30 mm shape of the installation opening mounting diameter 22.3 mm positive tolerance of installation diameter 0.4 mm mounting height 11.8 mm installation width 29.5 mm installation depth Approvals Certificates	Global Warming Potential [CO2 eq] during operation global warming potential [CO2 eq] after end of life -0.015 kg Installation/ mounting/ dimensions fastening method of modules and accessories Front plate mounting height 40 mm width 30 mm shape of the installation opening mounting diameter positive tolerance of installation diameter mounting height 11.8 mm installation width 29.5 mm Approvals Certificates Declaration o	Global Warming Potential [CO2 eq] total	0.787 kg	
global warming potential [CO2 eq] after end of life -0.015 kg Installation/ mounting/ dimensions fastening method • of modules and accessories Front plate mounting height 40 mm width 30 mm shape of the installation opening mounting diameter 22.3 mm positive tolerance of installation diameter mounting height 11.8 mm installation width 29.5 mm installation depth Approvals Certificates	global warming potential [CO2 eq] after end of life Installation/ mounting/ dimensions fastening method of modules and accessories Front plate mounting height 40 mm width 30 mm shape of the installation opening mounting diameter positive tolerance of installation diameter mounting height 11.8 mm installation width 29.5 mm Approvals Certificates Declaration o	Global Warming Potential [CO2 eq] during manufacturing	0.566 kg	
fastening method front plate mounting	Installation/ mounting/ dimensions fastening method	Global Warming Potential [CO2 eq] during operation	0.235 kg	
fastening method	fastening method of modules and accessories Front plate mounting Height 40 mm width 30 mm shape of the installation opening mounting diameter positive tolerance of installation diameter mounting height installation width 29.5 mm installation depth Approvals Certificates Front plate mounting Front plate mounting Front plate mounting Front plate mounting 40 mm 22.3 mm 22.3 mm 22.3 mm 24.7 mm Approvals Certificates Declaration of	global warming potential [CO2 eq] after end of life	-0.015 kg	
fastening method	fastening method	Installation/ mounting/ dimensions		
● of modules and accessories Front plate mounting 40 mm width 30 mm shape of the installation opening round mounting diameter positive tolerance of installation diameter mounting height installation width 29.5 mm installation depth 49.7 mm Approvals Certificates	• of modules and accessories Front plate mounting 40 mm width		front plate mounting	
height 40 mm width 30 mm shape of the installation opening round mounting diameter 22.3 mm positive tolerance of installation diameter 0.4 mm mounting height 11.8 mm installation width 29.5 mm installation depth 49.7 mm Approvals Certificates	height 40 mm width 30 mm shape of the installation opening round mounting diameter 22.3 mm positive tolerance of installation diameter 0.4 mm mounting height 11.8 mm installation width 29.5 mm installation depth 49.7 mm Approvals Certificates Declaration o	-		
width 30 mm shape of the installation opening round mounting diameter 22.3 mm positive tolerance of installation diameter 0.4 mm mounting height 11.8 mm installation width 29.5 mm installation depth 49.7 mm Approvals Certificates	width 30 mm shape of the installation opening round mounting diameter 22.3 mm positive tolerance of installation diameter 0.4 mm mounting height 11.8 mm installation width 29.5 mm installation depth 49.7 mm Approvals Certificates Declaration o			
shape of the installation opening mounting diameter 22.3 mm positive tolerance of installation diameter 0.4 mm mounting height 11.8 mm installation width 29.5 mm installation depth 49.7 mm Approvals Certificates	shape of the installation opening round mounting diameter 22.3 mm positive tolerance of installation diameter 0.4 mm mounting height 11.8 mm installation width 29.5 mm installation depth 49.7 mm Approvals Certificates Declaration o			
mounting diameter 22.3 mm positive tolerance of installation diameter 0.4 mm mounting height 11.8 mm installation width 29.5 mm installation depth 49.7 mm Approvals Certificates	mounting diameter positive tolerance of installation diameter 0.4 mm mounting height 11.8 mm installation width 29.5 mm installation depth 49.7 mm Approvals Certificates Declaration o			
positive tolerance of installation diameter mounting height installation width installation depth Approvals Certificates	positive tolerance of installation diameter mounting height installation width installation depth Approvals Certificates Declaration o			
mounting height installation width 29.5 mm installation depth 49.7 mm Approvals Certificates	mounting height installation width 29.5 mm installation depth 49.7 mm Approvals Certificates Declaration o			
installation width 29.5 mm installation depth 49.7 mm Approvals Certificates	installation width 29.5 mm installation depth 49.7 mm Approvals Certificates Declaration o	•		
installation depth 49.7 mm Approvals Certificates	installation depth 49.7 mm Approvals Certificates Declaration o			
Approvals Certificates	Approvals Certificates General Product Approval Declaration o			
	General Product Approval Declaration o	·	70.7 111111	
	General Product Approval	-pprovais Certificates		



Confirmation









Declaration of Conformity

Test Certificates

Marine / Shipping



Type Test Certificates/Test Report









<u>Confirmation</u> <u>Environmental Confirmations</u>

Further information

Siemens has decided to exit the Russian market (see here).

https://press.siemens.com/global/en/pressrelease/siemens-wind-down-russian-business

Siemens is working on the renewal of the current EAC certificates.

Please contact your local Siemens office on the status of validity of the EAC certification if you intend to import or offer to supply these products to an EAC relevant market (other than the sanctioned EAEU member states Russia or Belarus).

Information on the packaging

https://support.industry.siemens.com/cs/ww/en/view/109813875

Information- and Downloadcenter (Catalogs, Brochures,...)

https://www.siemens.com/ic10

Industry Mall (Online ordering system)

https://mall.industry.siemens.com/mall/en/en/Catalog/product?mlfb=3SU1102-6AA70-3AA0

Cax online generator

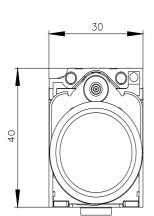
http://support.automation.siemens.com/WW/CAXorder/default.aspx?lang=en&mlfb=3SU1102-6AA70-3AA0

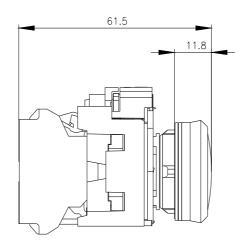
Service&Support (Manuals, Certificates, Characteristics, FAQs,...)

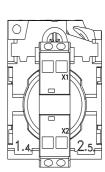
https://support.industry.siemens.com/cs/ww/en/ps/3SU1102-6AA70-3AA0

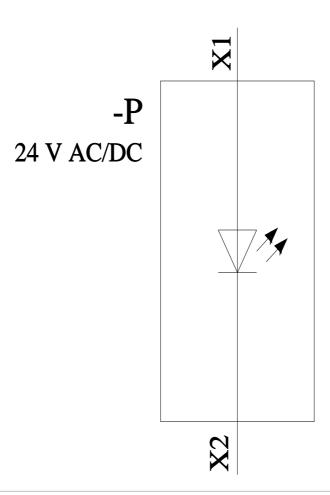
Image database (product images, 2D dimension drawings, 3D models, device circuit diagrams, EPLAN macros, ...)

http://www.automation.siemens.com/bilddb/cax_de.aspx?mlfb=3SU1102-6AA70-3AA0&lang=en









last modified: 11/8/2023 🖸