3SU1102-0AB70-1BA0

## **Data sheet**



Illuminated pushbutton, 22 mm, round, plastic, clear, pushbutton, flat, momentary contact type, with holder, 1 NO, LED module with integrated LED 24 V AC/DC, screw terminal

product brand name	SIRIUS ACT	
product designation	Illuminated pushbuttons	
design of the product	Complete unit	
product type designation	3SU1	
product line	Plastic, black, 22 mm	
manufacturer's article number		
<ul> <li>of supplied contact module at position 1</li> </ul>	3SU1400-1AA10-1BA0	
<ul> <li>of supplied LED module</li> </ul>	3SU1401-1BB60-1AA0	
<ul> <li>of the supplied holder</li> </ul>	3SU1550-0AA10-0AA0	
of the supplied actuator	3SU1001-0AB70-0AA0	
number of command points	1	
Actuator		
design of the actuating element	Button, flat	
principle of operation of the actuating element	momentary contact type	
product extension optional light source	Yes	
color of the actuating element	clear	
material of the actuating element	plastic	
shape of the actuating element	round	
outer diameter of the actuating element	29.45 mm	
number of contact modules	1	
Front ring		
product component front ring	Yes	
design of the front ring	Standard	
material of the front ring	plastic	
color of the front ring	black	
Holder		
material of the holder	Plastic	
Display		
number of LED modules	1	
General technical data		
product function positive opening	No	
product component light source	Yes	
insulation voltage rated value	320 V	
degree of pollution	3	
type of voltage of the operating voltage	AC/DC	
surge voltage resistance rated value	4 kV	
protection class IP	IP66, IP67, IP69(IP69K)	
of the terminal	IP20	
degree of protection NEMA rating	1, 2, 3, 3R, 4, 4X, 12, 13	
shock resistance		

• according to IEC 60068-2-27	sinusoidal half-wave 15g / 11 ms
• for railway applications according to EN 61373	Category 1, Class B
operating frequency maximum	3 600 1/h
mechanical service life (operating cycles) typical	3 000 000
electrical endurance (operating cycles) typical	10 000 000
thermal current	10 A
	S
reference code according to IEC 81346-2 continuous current of the C characteristic MCB	
	10 A; for a short-circuit current smaller than 400 A  10 A
continuous current of the quick DIAZED fuse link continuous current of the DIAZED fuse link gG	10 A
Substance Prohibitance (Date)	10/01/2014
SVHC substance name	Bleimonoxid (Bleioxid) - 1317-36-8
SYNC Substance name	2-Methyl-1-(4-methylthiophenyl)-2-morpho - 71868-10-5
operating voltage	
• at AC	
— at 50 Hz rated value	5 500 V
— at 60 Hz rated value	5 500 V
at DC rated value	5 500 V
Power Electronics	
contact reliability	One maloperation per 100 million (17 V, 5 mA), one maloperation per 10 million
	(5 V, 1 mÅ)
Supply voltage	
type of voltage of the supply voltage of the light source	AC/DC
supply voltage of the light source at AC	
at 50 Hz rated value	24 V
at 60 Hz rated value	24 V
supply voltage 1 of the light source at DC rated value	24 V
Control circuit/ Control	
inrush current of LED module maximum	2 A
Auxiliary circuit	
design of the contact of auxiliary contacts	Silver alloy
number of NC contacts for auxiliary contacts	0
number of NO contacts for auxiliary contacts	1
Connections/ Terminals	
type of electrical connection	screw-type terminals
of modules and accessories	Screw-type terminal
type of connectable conductor cross-sections	
<ul> <li>solid with core end processing</li> </ul>	2x (0.5 0.75 mm²)
<ul> <li>solid without core end processing</li> </ul>	2x (1.0 1.5 mm²)
<ul> <li>finely stranded with core end processing</li> </ul>	2x (0.5 1.5 mm²)
<ul> <li>finely stranded without core end processing</li> </ul>	2x (1,0 1,5 mm²)
for AWG cables	2x (18 14)
tightening torque of the screws in the bracket	1 1.2 N·m
tightening torque with screw-type terminals	0.8 0.9 N·m
Lamp	
type of light source	LED
color of the light source	white
light intensity	900 1 400 mcd
Ambient conditions	
ambient temperature	
during operation	-25 +70 °C
during storage	40 +80 °C
environmental category during operation according to IEC 60721	3M6, 3S2, 3B2, 3K6 (with relative air humidity of 10 95%, no condensation in operation permitted for all devices behind front panel)
Environmental footprint	
Environmental Product Declaration(EPD)	Yes
Global Warming Potential [CO2 eq] total	0.787 kg
Global Warming Potential [CO2 eq] during manufacturing	0.566 kg
Global Warming Potential [CO2 eq] during operation	0.235 kg
global warming potential [CO2 eq] after end of life	-0.015 kg
Installation/ mounting/ dimensions	

fastening method	front plate mounting
<ul> <li>of modules and accessories</li> </ul>	Front plate mounting
height	40 mm
width	30 mm
shape of the installation opening	round
mounting diameter	22.3 mm
positive tolerance of installation diameter	0.4 mm
mounting height	11 mm
installation width	29.5 mm
installation depth	49.7 mm

**Approvals Certificates** 

**General Product Approval** 

Declaration of Conformity



Confirmation









Declaration of Conformity

**Test Certificates** 

Marine / Shipping



Special Test Certificate

Type Test Certificates/Test Report







Marine / Shipping

other

**Environment** 



Confirmation

Environmental Confirmations

## **Further information**

Siemens has decided to exit the Russian market (see here).

https://press.siemens.com/global/en/pressrelease/siemens-wind-down-russian-business

Siemens is working on the renewal of the current EAC certificates.

Please contact your local Siemens office on the status of validity of the EAC certification if you intend to import or offer to supply these products to an EAC relevant market (other than the sanctioned EAEU member states Russia or Belarus).

Information on the packaging

https://support.industry.siemens.com/cs/ww/en/view/109813875

Information- and Downloadcenter (Catalogs, Brochures,...)

https://www.siemens.com/ic10

Industry Mall (Online ordering system)

https://mall.industry.siemens.com/mall/en/en/Catalog/product?mlfb=3SU1102-0AB70-1BA0

Cax online generator

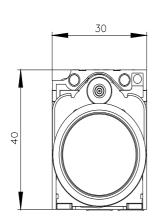
http://support.automation.siemens.com/WW/CAXorder/default.aspx?lang=en&mlfb=3SU1102-0AB70-1BA0

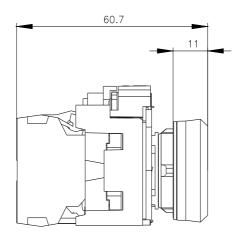
 ${\bf Service \& Support~(Manuals,~Certificates,~Characteristics,~FAQs,...)}$ 

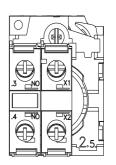
https://support.industry.siemens.com/cs/ww/en/ps/3SU1102-0AB70-1BA0

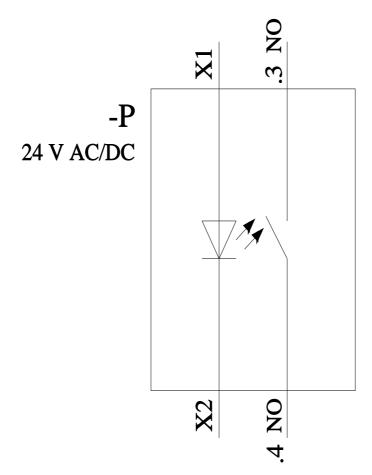
Image database (product images, 2D dimension drawings, 3D models, device circuit diagrams, EPLAN macros, ...)

http://www.automation.siemens.com/bilddb/cax\_de.aspx?mlfb=3SU1102-0AB70-1BA0&lang=en









last modified: 11/8/2023 🖸

