# SIEMENS

### Data sheet

## 3SU1102-0AB20-1FA0



Illuminated pushbutton, 22 mm, round, plastic, red, pushbutton, flat, momentary contact type, with holder, 1 NO+1 NC, LED module with integrated LED 24 V AC/DC, screw terminal

product brand name	SIRIUS ACT				
product designation	Illuminated pushbuttons				
design of the product	Complete unit				
product type designation	3SU1				
product line	Plastic, black, 22 mm				
manufacturer's article number					
<ul> <li>of supplied contact module at position 1</li> </ul>	<u>3SU1400-1AA10-1FA0</u>				
<ul> <li>of supplied LED module</li> </ul>	<u>3SU1401-1BB20-1AA0</u>				
<ul> <li>of the supplied holder</li> </ul>	<u>3SU1550-0AA10-0AA0</u>				
<ul> <li>of the supplied actuator</li> </ul>	<u>3SU1001-0AB20-0AA0</u>				
number of command points	1				
Actuator					
design of the actuating element	Button, flat				
principle of operation of the actuating element	momentary contact type				
product extension optional light source	Yes				
color of the actuating element	red				
material of the actuating element	plastic				
shape of the actuating element	round				
outer diameter of the actuating element	29.45 mm				
number of contact modules	1				
Front ring					
product component front ring	Yes				
design of the front ring	Standard				
material of the front ring	plastic				
color of the front ring	black				
Holder					
material of the holder	Plastic				
Display					
number of LED modules	1				
General technical data					
product function positive opening	Yes				
product component light source	Yes				
insulation voltage rated value	320 V				
degree of pollution	3				
type of voltage of the operating voltage	AC/DC				
surge voltage resistance rated value	4 kV				
protection class IP	IP66, IP67, IP69(IP69K)				
• of the terminal	IP20, clamping screw tightened				
degree of protection NEMA rating	1, 2, 3, 3R, 4, 4X, 12, 13				
shock resistance					

	ainvasidal half verva d.E.e. / 11 ma
according to IEC 60068-2-27	sinusoidal half-wave 15g / 11 ms
for railway applications according to EN 61373	Category 1, Class B
operating frequency maximum	3 600 1/h
mechanical service life (operating cycles) typical	3 000 000
electrical endurance (operating cycles) typical	10 000 000
thermal current	10 A
reference code according to IEC 81346-2	S
continuous current of the C characteristic MCB	10 A; for a short-circuit current smaller than 400 A
continuous current of the quick DIAZED fuse link	10 A
continuous current of the DIAZED fuse link gG	10 A
Substance Prohibitance (Date)	10/01/2014
SVHC substance name	Bleimonoxid (Bleioxid) - 1317-36-8 2-Methyl-1-(4-methylthiophenyl)-2-morpho - 71868-10-5
operating voltage	
• at AC	
— at 50 Hz rated value	5 500 V
— at 60 Hz rated value	5 500 V
• at DC rated value	5 500 V
Power Electronics	
contact reliability	One maloperation per 100 million (17 V, 5 mA), one maloperation per 10 million
	(5  V, 1  mA)
Supply voltage	
type of voltage of the supply voltage of the light source	AC/DC
supply voltage of the light source at AC	
at 50 Hz rated value	24 V
<ul> <li>at 60 Hz rated value</li> </ul>	24 V
supply voltage 1 of the light source at DC rated value	24 V
Control circuit/ Control	
inrush current of LED module maximum	2 A
Auxiliary circuit	
	Silver alloy
design of the contact of auxiliary contacts	
number of NC contacts for auxiliary contacts	1
number of NC contacts for auxiliary contacts number of NO contacts for auxiliary contacts	
number of NC contacts for auxiliary contacts number of NO contacts for auxiliary contacts Connections/ Terminals	1
number of NC contacts for auxiliary contacts number of NO contacts for auxiliary contacts Connections/ Terminals type of electrical connection	1 1 screw-type terminals
number of NC contacts for auxiliary contacts number of NO contacts for auxiliary contacts Connections/ Terminals type of electrical connection • of modules and accessories	1
number of NC contacts for auxiliary contacts number of NO contacts for auxiliary contacts Connections/ Terminals type of electrical connection • of modules and accessories type of connectable conductor cross-sections	1 1 screw-type terminals Screw-type terminal
number of NC contacts for auxiliary contacts         number of NO contacts for auxiliary contacts         Connections/ Terminals         type of electrical connection         • of modules and accessories         type of connectable conductor cross-sections         • solid with core end processing	1 1 screw-type terminals Screw-type terminal 2x (0.5 0.75 mm <sup>2</sup> )
number of NC contacts for auxiliary contacts         number of NO contacts for auxiliary contacts         Connections/ Terminals         type of electrical connection         • of modules and accessories         type of connectable conductor cross-sections         • solid with core end processing         • solid without core end processing	1 1 screw-type terminals Screw-type terminal 2x (0.5 0.75 mm <sup>2</sup> ) 2x (1.0 1.5 mm <sup>2</sup> )
number of NC contacts for auxiliary contacts         number of NO contacts for auxiliary contacts         Connections/ Terminals         type of electrical connection         • of modules and accessories         type of connectable conductor cross-sections         • solid with core end processing	1 1 screw-type terminals Screw-type terminal 2x (0.5 0.75 mm <sup>2</sup> )
number of NC contacts for auxiliary contacts         number of NO contacts for auxiliary contacts         Connections/ Terminals         type of electrical connection         • of modules and accessories         type of connectable conductor cross-sections         • solid with core end processing         • solid without core end processing	1 1 screw-type terminals Screw-type terminal 2x (0.5 0.75 mm <sup>2</sup> ) 2x (1.0 1.5 mm <sup>2</sup> )
number of NC contacts for auxiliary contacts         number of NO contacts for auxiliary contacts         Connections/ Terminals         type of electrical connection         • of modules and accessories         type of connectable conductor cross-sections         • solid with core end processing         • solid without core end processing         • finely stranded with core end processing	1 1 screw-type terminals Screw-type terminal 2x (0.5 0.75 mm <sup>2</sup> ) 2x (1.0 1.5 mm <sup>2</sup> ) 2x (0.5 1.5 mm <sup>2</sup> )
number of NC contacts for auxiliary contacts         number of NO contacts for auxiliary contacts         Connections/ Terminals         type of electrical connection         • of modules and accessories         type of connectable conductor cross-sections         • solid with core end processing         • solid without core end processing         • finely stranded with core end processing         • finely stranded without core end processing	1 1 screw-type terminals Screw-type terminal 2x (0.5 0.75 mm <sup>2</sup> ) 2x (1.0 1.5 mm <sup>2</sup> ) 2x (0.5 1.5 mm <sup>2</sup> ) 2x (1,0 1,5 mm <sup>2</sup> )
number of NC contacts for auxiliary contacts         number of NO contacts for auxiliary contacts         Connections/ Terminals         type of electrical connection         • of modules and accessories         type of connectable conductor cross-sections         • solid with core end processing         • solid without core end processing         • finely stranded with core end processing         • finely stranded without core end processing         • for AWG cables	1 1 screw-type terminals Screw-type terminal 2x (0.5 0.75 mm <sup>2</sup> ) 2x (1.0 1.5 mm <sup>2</sup> ) 2x (0.5 1.5 mm <sup>2</sup> ) 2x (1,0 1,5 mm <sup>2</sup> ) 2x (18 14)
number of NC contacts for auxiliary contacts         number of NO contacts for auxiliary contacts         Connections/ Terminals         type of electrical connection         • of modules and accessories         type of connectable conductor cross-sections         • solid with core end processing         • solid without core end processing         • finely stranded with core end processing         • finely stranded without core end processing         • for AWG cables         tightening torque of the screws in the bracket	1 1 screw-type terminals Screw-type terminal $2x (0.5 0.75 mm^2)$ $2x (1.0 1.5 mm^2)$ $2x (0.5 1.5 mm^2)$ $2x (1,0 1,5 mm^2)$ 2x (18 14) 1 1.2 N m
number of NC contacts for auxiliary contacts         number of NO contacts for auxiliary contacts         Connections/ Terminals         type of electrical connection         • of modules and accessories         type of connectable conductor cross-sections         • solid with core end processing         • solid without core end processing         • finely stranded with core end processing         • finely stranded without core end processing         • for AWG cables         tightening torque of the screws in the bracket         tightening torque with screw-type terminals	1 1 screw-type terminals Screw-type terminal $2x (0.5 0.75 mm^2)$ $2x (1.0 1.5 mm^2)$ $2x (0.5 1.5 mm^2)$ $2x (1,0 1,5 mm^2)$ 2x (18 14) 1 1.2 N m
number of NC contacts for auxiliary contacts         number of NO contacts for auxiliary contacts         Connections/ Terminals         type of electrical connection <ul> <li>of modules and accessories</li> <li>type of connectable conductor cross-sections</li> <li>solid with core end processing</li> <li>solid without core end processing</li> <li>finely stranded with core end processing</li> <li>finely stranded without core end processing</li> <li>of AWG cables</li> </ul> <li>tightening torque of the screws in the bracket</li> <li>tightening torque with screw-type terminals</li> <li>Lamp</li>	1 1 screw-type terminals Screw-type terminal 2x (0.5 0.75 mm <sup>2</sup> ) 2x (1.0 1.5 mm <sup>2</sup> ) 2x (0.5 1.5 mm <sup>2</sup> ) 2x (1,0 1,5 mm <sup>2</sup> ) 2x (1,0 1,2 N·m
number of NC contacts for auxiliary contacts         number of NO contacts for auxiliary contacts         Connections/ Terminals         type of electrical connection         • of modules and accessories         type of connectable conductor cross-sections         • solid with core end processing         • solid without core end processing         • finely stranded with core end processing         • finely stranded without core end processing         • for AWG cables         tightening torque of the screws in the bracket         tightening torque with screw-type terminals         Lamp         type of light source	1 1 screw-type terminals Screw-type terminal 2x (0.5 0.75 mm <sup>2</sup> ) 2x (1.0 1.5 mm <sup>2</sup> ) 2x (0.5 1.5 mm <sup>2</sup> ) 2x (1,0 1,5 mm <sup>2</sup> )
number of NC contacts for auxiliary contacts         number of NO contacts for auxiliary contacts         Connections/Terminals         type of electrical connection         • of modules and accessories         type of connectable conductor cross-sections         • solid with core end processing         • solid without core end processing         • finely stranded with core end processing         • for AWG cables         tightening torque of the screws in the bracket         tightening torque with screw-type terminals         Lamp         type of light source         color of the light source	1 1 screw-type terminals Screw-type terminal 2x (0.5 0.75 mm <sup>2</sup> ) 2x (1.0 1.5 mm <sup>2</sup> ) 2x (0.5 1.5 mm <sup>2</sup> ) 2x (1,0 1,5 mm <sup>2</sup> ) 2x (18 15 mm <sup>2</sup> ) 2x (18 14) 1 1.2 N·m 0.8 0.9 N·m LED red
number of NC contacts for auxiliary contacts         number of NO contacts for auxiliary contacts         Connections/ Terminals         type of electrical connection         • of modules and accessories         type of connectable conductor cross-sections         • solid with core end processing         • solid without core end processing         • finely stranded with core end processing         • for AWG cables         tightening torque of the screws in the bracket         tightening torque with screw-type terminals         Lamp         type of light source         color of the light source         light intensity	1 1 screw-type terminals Screw-type terminal 2x (0.5 0.75 mm <sup>2</sup> ) 2x (1.0 1.5 mm <sup>2</sup> ) 2x (0.5 1.5 mm <sup>2</sup> ) 2x (1,0 1,5 mm <sup>2</sup> ) 2x (18 15 mm <sup>2</sup> ) 2x (18 14) 1 1.2 N·m 0.8 0.9 N·m LED red
number of NC contacts for auxiliary contacts         number of NO contacts for auxiliary contacts         Connections/ Terminals         type of electrical connection <ul> <li>of modules and accessories</li> </ul> type of connectable conductor cross-sections <li>solid with core end processing</li> <li>solid without core end processing</li> <li>finely stranded with core end processing</li> <li>of ro AWG cables</li> tightening torque of the screws in the bracket         tightening torque with screw-type terminals         Lamp         type of light source         color of the light source         light intensity         Ambient conditions	1 1 screw-type terminals Screw-type terminal 2x (0.5 0.75 mm <sup>2</sup> ) 2x (1.0 1.5 mm <sup>2</sup> ) 2x (0.5 1.5 mm <sup>2</sup> ) 2x (1,0 1,5 mm <sup>2</sup> ) 2x (18 15 mm <sup>2</sup> ) 2x (18 14) 1 1.2 N·m 0.8 0.9 N·m LED red
number of NC contacts for auxiliary contacts         number of NO contacts for auxiliary contacts         Connections/ Terminals         type of electrical connection <ul> <li>of modules and accessories</li> <li>type of connectable conductor cross-sections</li> <li>solid with core end processing</li> <li>solid without core end processing</li> <li>finely stranded with core end processing</li> <li>finely stranded without core end processing</li> <li>for AWG cables</li> <li>tightening torque of the screws in the bracket</li> <li>tightening torque with screw-type terminals</li> </ul> <li>Lamp         <ul> <li>type of light source</li> <li>color of the light source</li> <li>light intensity</li> <li>Ambient conditions</li> <li>ambient temperature</li> </ul> </li>	1         1         screw-type terminals         Screw-type terminal         2x (0.5 0.75 mm²)         2x (1.0 1.5 mm²)         2x (0.5 1.5 mm²)         2x (1.0 1,5 mm²)         2x (1.8 14)         1 1.2 N·m         0.8 0.9 N·m         LED         red         450 1 120 mcd
number of NC contacts for auxiliary contacts         number of NO contacts for auxiliary contacts         Connections/ Terminals         type of electrical connection <ul> <li>of modules and accessories</li> <li>type of connectable conductor cross-sections</li> <li>solid with core end processing</li> <li>solid without core end processing</li> <li>finely stranded with core end processing</li> <li>finely stranded without core end processing</li> <li>for AWG cables</li> </ul> <li>tightening torque of the screws in the bracket</li> <li>tightening torque with screw-type terminals</li> <li>Lamp</li> <li>type of light source</li> <li>color of the light source</li> <li>light intensity</li> <li>Ambient conditions</li> <li>ambient temperature         <ul> <li>during operation</li> </ul> </li>	1 1 screw-type terminals Screw-type terminal 2x (0.5 0.75 mm²) 2x (1.0 1.5 mm²) 2x (1.0 1.5 mm²) 2x (1,0 1,5 mm²) 2x (1,0 1,5 mm²) 2x (18 14) 1 1.2 N·m 0.8 0.9 N·m LED red 450 1 120 mcd -25 +70 °C -40 +80 °C 3M6, 3S2, 3B2, 3K6 (with relative air humidity of 10 95%, no condensation in
number of NC contacts for auxiliary contacts         number of NO contacts for auxiliary contacts         Connections/Terminals         type of electrical connection <ul> <li>of modules and accessories</li> <li>type of connectable conductor cross-sections</li> <li>solid with core end processing</li> <li>solid without core end processing</li> <li>finely stranded with core end processing</li> <li>for AWG cables</li> </ul> <li>tightening torque of the screws in the bracket</li> <li>tightening torque with screw-type terminals</li> <li>Lamp</li> <li>type of light source</li> <li>color of the light source</li> <li>light intensity</li> <li>Ambient conditions         <ul> <li>aution goperation</li> <li>during operation</li> <li>during storage</li> <li>environmental category during operation according to IEC 60721</li> </ul> </li>	1 1 screw-type terminals Screw-type terminal 2x (0.5 0.75 mm <sup>2</sup> ) 2x (1.0 1.5 mm <sup>2</sup> ) 2x (0.5 1.5 mm <sup>2</sup> ) 2x (1,0 1,5 mm <sup>2</sup> ) 2x (18 14) 1 1.2 N·m 0.8 0.9 N·m LED red 450 1 120 mcd -25 +70 °C -40 +80 °C
number of NC contacts for auxiliary contacts         number of NO contacts for auxiliary contacts         Connections/ Terminals         type of electrical connection <ul> <li>of modules and accessories</li> <li>type of connectable conductor cross-sections</li> <li>solid with core end processing</li> <li>solid without core end processing</li> <li>finely stranded with core end processing</li> <li>finely stranded without core end processing</li> <li>for AWG cables</li> </ul> <li>tightening torque of the screws in the bracket</li> <li>tightening torque with screw-type terminals</li> <li>Lamp</li> <li>type of light source</li> <li>color of the light source</li> <li>light intensity</li> <li>Ambient conditions         <ul> <li>ambient temperature</li> <li>during storage</li> <li>environmental category during operation according to IEC 60721</li> </ul> </li>	1         1         screw-type terminal         2x (0.5 0.75 mm²)         2x (1.0 1.5 mm²)         2x (0.5 1.5 mm²)         2x (1,0 1,5 mm²)         2x (1,0 1,5 mm²)         2x (1.8 14)         1 1.2 N·m         0.8 0.9 N·m         LED         red         450 1 120 mcd         -25 +70 °C         -40 +80 °C         3M6, 3S2, 3B2, 3K6 (with relative air humidity of 10 95%, no condensation in operation permitted for all devices behind front panel)
number of NC contacts for auxiliary contacts         number of NO contacts for auxiliary contacts         Connections/ Terminals         type of electrical connection <ul> <li>of modules and accessories</li> <li>type of connectable conductor cross-sections</li> <li>solid with core end processing</li> <li>solid without core end processing</li> <li>finely stranded with core end processing</li> <li>finely stranded without core end processing</li> <li>for AWG cables</li> </ul> <li>tightening torque of the screws in the bracket</li> <li>tightening torque with screw-type terminals</li> <li>Lamp</li> <li>type of light source</li> <li>color of the light source</li> <li>light intensity</li> <li>Ambient conditions         <ul> <li>ambient temperature</li> <li>during storage</li> <li>environmental category during operation according to IEC 60721</li> </ul> </li>	1         1         screw-type terminal         2x (0.5 0.75 mm²)         2x (1.0 1.5 mm²)         2x (0.5 1.5 mm²)         2x (1,0 1,5 mm²)         2x (1,0 1,5 mm²)         2x (18 14)         1 1.2 N·m         0.8 0.9 N·m         LED         red         450 1 120 mcd         -25 +70 °C         -40 +80 °C         3M6, 3S2, 3B2, 3K6 (with relative air humidity of 10 95%, no condensation in operation permitted for all devices behind front panel)         Yes
number of NC contacts for auxiliary contacts         number of NO contacts for auxiliary contacts         Connections/ Terminals         type of electrical connection <ul> <li>of modules and accessories</li> <li>type of connectable conductor cross-sections</li> <li>solid with core end processing</li> <li>solid without core end processing</li> <li>finely stranded with core end processing</li> <li>finely stranded without core end processing</li> <li>for AWG cables</li> </ul> <li>tightening torque of the screws in the bracket</li> <li>tightening torque with screw-type terminals</li> <li>Lamp</li> <li>type of light source</li> <li>color of the light source</li> <li>light intensity</li> <li>Ambient conditions         <ul> <li>ambient temperature</li> <li>during operation</li> <li>during storage</li> <li>environmental category during operation according to IEC 60721</li> </ul> </li> <li>Environmental Product Declaration(EPD)</li> <li>Global Warming Potential [CO2 eq] total</li>	1         1         screw-type terminals         Screw-type terminal         2x (0.5 0.75 mm²)         2x (1.0 1.5 mm²)         2x (0.5 1.5 mm²)         2x (1,0 1,5 mm²)         2x (1,0 1,120 mcd         2x (1,0 1,0 m
number of NC contacts for auxiliary contacts         number of NO contacts for auxiliary contacts         Connections/ Terminals         type of electrical connection <ul> <li>of modules and accessories</li> </ul> type of connectable conductor cross-sections <li>solid with core end processing</li> <li>solid without core end processing</li> <li>finely stranded with core end processing</li> <li>finely stranded without core end processing</li> <li>for AWG cables</li> tightening torque of the screws in the bracket         tightening torque of the screws in the bracket         tightening torque with screw-type terminals         Lamp         type of light source         color of the light source         light intensity         Ambient conditions         ambient temperature         of during operation         of during storage         environmental category during operation according to IEC 60721         Environmental Product Declaration(EPD)         Global Warming Potential [CO2 eq] total         Global Warming Potential [CO2 eq] during manufacturing	1         screw-type terminals         Screw-type terminal         2x (0.5 0.75 mm²)         2x (1.0 1.5 mm²)         2x (0.5 1.5 mm²)         2x (1,0 1,5 mm²)         2x (1,0 1,5 mm²)         2x (1,0 1,5 mm²)         2x (18 14)         1 1.2 N·m         0.8 0.9 N·m         LED         red         450 1 120 mcd         -25 +70 °C         -40 +80 °C         3M6, 3S2, 3B2, 3K6 (with relative air humidity of 10 95%, no condensation in operation permitted for all devices behind front panel)         Yes         0.787 kg         0.566 kg
number of NC contacts for auxiliary contacts         number of NO contacts for auxiliary contacts         Connections/ Terminals         type of electrical connection <ul> <li>of modules and accessories</li> <li>type of connectable conductor cross-sections</li> <li>solid with core end processing</li> <li>solid without core end processing</li> <li>finely stranded with core end processing</li> <li>finely stranded with core end processing</li> <li>for AWG cables</li> </ul> <li>tightening torque of the screws in the bracket</li> <li>tightening torque with screw-type terminals</li> <li>Lamp</li> <li>type of light source</li> <li>color of the light source</li> <li>light intensity</li> <li>Ambient conditions         <ul> <li>aubient temperature</li> <li>during operation</li> <li>during storage</li> <li>environmental category during operation according to IEC 60721</li> </ul> </li> <li>Environmental Product Declaration(EPD)</li> <li>Global Warming Potential [CO2 eq] during manufacturing</li> <li>Global Warming Potential [CO2 eq] during operation</li>	1         1         screw-type terminal         2x (0.5 0.75 mm²)         2x (1.0 1.5 mm²)         2x (1.0 1.5 mm²)         2x (1.0 1.5 mm²)         2x (1.0 1.5 mm²)         2x (1.1.5 mm²)
number of NC contacts for auxiliary contacts         number of NO contacts for auxiliary contacts         Connections/ Terminals         type of electrical connection <ul> <li>of modules and accessories</li> </ul> type of connectable conductor cross-sections <li>solid with core end processing</li> <li>solid without core end processing</li> <li>finely stranded with core end processing</li> <li>finely stranded without core end processing</li> <li>for AWG cables</li> tightening torque of the screws in the bracket         tightening torque of the screws in the bracket         tightening torque with screw-type terminals         Lamp         type of light source         color of the light source         light intensity         Ambient conditions         ambient temperature         of during operation         of during storage         environmental category during operation according to IEC 60721         Environmental Product Declaration(EPD)         Global Warming Potential [CO2 eq] total         Global Warming Potential [CO2 eq] during manufacturing	1         screw-type terminals         Screw-type terminal         2x (0.5 0.75 mm²)         2x (1.0 1.5 mm²)         2x (0.5 1.5 mm²)         2x (1,0 1,5 mm²)         red         450 1 120 mcd         2         -25 +70 °C         -40 +80 °C         3M6, 3S2, 3B2, 3K6 (with relative air humidity of 10 95%, no condensation in operation permitted for all devices behind front panel)         Yes         0.787 kg         0.566 kg

fastening method	front plate mounting
<ul> <li>of modules and accessories</li> </ul>	Front plate mounting
height	40 mm
width	30 mm
shape of the installation opening	round
mounting diameter	22.3 mm
positive tolerance of installation diameter	0.4 mm
mounting height	11 mm
installation width	29.5 mm
installation depth	71.7 mm
Approvals Certificates	

**General Product Approval** 

Declaration of Conformity

SP		<u>Confirmation</u>		EHC	CE EG-Konf.
Declaration of Con- formity	Test Certificates		Marine / Shipping		
UK CA	<u>Special Test Certific-</u> <u>ate</u>	Type Test Certific- ates/Test Report	ABS	Llovd's Register urs	PRS
Marine / Shipping	other	Environment			
	<u>Confirmation</u>	Environmental Con- firmations			

#### Further information

Siemens has decided to exit the Russian market (see here). https://press.siemens.com/global/en/pressrelease/siemens-wind-down-russian-business Siemens is working on the renewal of the current EAC certificates. Please contact your local Siemens office on the status of validity of the EAC certification if you intend to import or offer to supply these products to an EAC relevant market (other than the sanctioned EAEU member states Russia or Belarus).

Information on the packaging

https://support.industry.siemens.com/cs/ww/en/view/109813875

Information- and Downloadcenter (Catalogs, Brochures,...)

https://www.siemens.com/ic10

Industry Mall (Online ordering system)

https://mall.industry.siemens.com/mall/en/en/Catalog/product?mlfb=3SU1102-0AB20-1FA0

Cax online generator

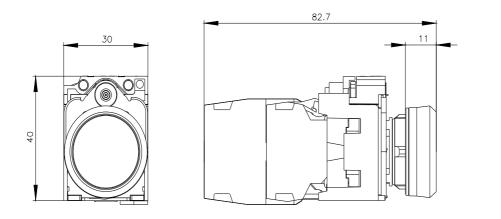
http://support.automation.siemens.com/WW/CAXorder/default.aspx?lang=en&mlfb=3SU1102-0AB20-1FA0

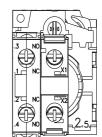
Service&Support (Manuals, Certificates, Characteristics, FAQs,...)

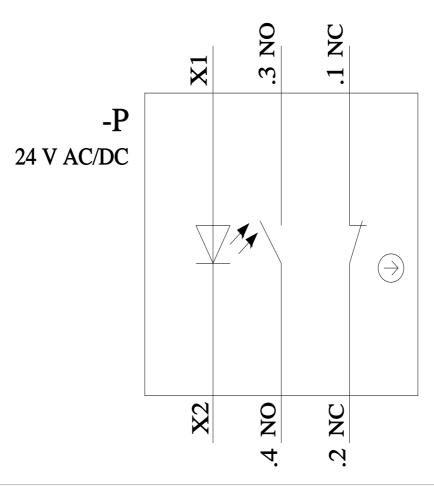
https://support.industry.siemens.com/cs/ww/en/ps/3SU1102-0AB20-1FA0

Image database (product images, 2D dimension drawings, 3D models, device circuit diagrams, EPLAN macros, ...)

http://www.automation.siemens.com/bilddb/cax\_de.aspx?mlfb=3SU1102-0AB20-1FA0&lang=en







#### last modified:

11/8/2023 🖸

11/17/2023

Subject to change without notice © Copyright Siemens