# **SIEMENS**

### **Data sheet**

## 3SU1100-4BF11-1FA0



RONIS key-operated switch, 22 mm, round, plastic, lock number SB30, with 2 keys, 2 switch positions O-I, latching, 10:30h/13:30h, key removal O+I, with holder, 1 NO+1 NC, screw terminal, possible special locks: SB31, 421, 455

product brand name	SIRIUS ACT
product designation	Key-operated switches
design of the product	Complete unit
product type designation	3SU1
product line	Plastic, black, 22 mm
manufacturer's article number	
<ul> <li>of included key</li> </ul>	3SU1950-0FB80-0AA0
<ul> <li>of supplied contact module</li> </ul>	3SU1400-1AA10-1FA0
<ul> <li>of supplied contact module at position 1</li> </ul>	3SU1400-1AA10-1FA0
<ul> <li>of the supplied holder</li> </ul>	3SU1550-0AA10-0AA0
<ul> <li>of the supplied actuator</li> </ul>	3SU1000-4BF11-0AA0
Enclosure	
shape of the enclosure front	round
number of command points	1
Actuator	
principle of operation of the actuating element	latching, 90° (10:30 h/13:30 h)
product extension optional light source	No
color of the actuating element	silver
material of the actuating element	metal
shape of the actuating element	Key
outer diameter of the actuating element	29.5 mm
number of contact modules	1
number of switching positions	2
switch position for key distraction	O+I
actuating angle	
• clockwise	90°
lock make	RONIS
key number	SB30
Front ring	
product component front ring	Yes
design of the front ring	Standard
material of the front ring	plastic
color of the front ring	black
Holder	
material of the holder	Plastic
General technical data	
product function positive opening	Yes
product component light source	No
insulation voltage rated value	500 V
degree of pollution	3

Anna africhana afrika a na 19 na	ACIDO
type of voltage of the operating voltage	AC/DC
surge voltage resistance rated value	6 kV
protection class IP	IP66, IP67, IP69(IP69K)
of the terminal	IP20, clamping screw tightened
degree of protection NEMA rating	1, 2, 3, 3R, 4, 4X, 12, 13
shock resistance	
• according to IEC 60068-2-27	sinusoidal half-wave 15g / 11 ms
for railway applications according to EN 61373	Category 1, Class B
operating frequency maximum	1 800 1/h
mechanical service life (operating cycles) typical	1 000 000
electrical endurance (operating cycles) typical	10 000 000
thermal current	10 A
reference code according to IEC 81346-2	S
continuous current of the C characteristic MCB	10 A; for a short-circuit current smaller than 400 A
continuous current of the quick DIAZED fuse link	10 A
continuous current of the DIAZED fuse link gG	10 A
Substance Prohibitance (Date)	10/01/2014
operating voltage	
• rated value	5 500 V
• at AC	
— at 50 Hz rated value	5 500 V
— at 60 Hz rated value	5 500 V
at DC rated value	5 500 V
Power Electronics	
contact reliability	One maloperation per 100 million (17 V, 5 mA), one maloperation per 10 million (5 V, 1 mA)
Auxiliary circuit	(0 4, 1 1144)
design of the contact of auxiliary contacts	Silver alloy
number of NC contacts for auxiliary contacts	1
number of NO contacts for auxiliary contacts	1
Connections/ Terminals	
type of electrical connection  • of modules and accessories	Screw-type terminal
type of electrical connection • of modules and accessories	Screw-type terminal
type of electrical connection	
type of electrical connection	Screw-type terminal  2x (0.5 0.75 mm²)  2x (1.0 1.5 mm²)
type of electrical connection  • of modules and accessories  type of connectable conductor cross-sections	2x (0.5 0.75 mm²) 2x (1.0 1.5 mm²)
type of electrical connection	2x (0.5 0.75 mm²) 2x (1.0 1.5 mm²) 2x (0.5 1.5 mm²)
type of electrical connection	2x (0.5 0.75 mm²) 2x (1.0 1.5 mm²) 2x (0.5 1.5 mm²) 2x (1,0 1,5 mm²)
type of electrical connection	2x (0.5 0.75 mm²) 2x (1.0 1.5 mm²) 2x (0.5 1.5 mm²)
type of electrical connection	2x (0.5 0.75 mm²) 2x (1.0 1.5 mm²) 2x (0.5 1.5 mm²) 2x (1,0 1,5 mm²) 2x (18 14)
type of electrical connection	2x (0.5 0.75 mm²) 2x (1.0 1.5 mm²) 2x (0.5 1.5 mm²) 2x (1,0 1,5 mm²) 2x (18 14) 1 1.2 N·m
type of electrical connection	2x (0.5 0.75 mm²) 2x (1.0 1.5 mm²) 2x (0.5 1.5 mm²) 2x (1,0 1,5 mm²) 2x (18 14) 1 1.2 N·m
type of electrical connection	2x (0.5 0.75 mm²) 2x (1.0 1.5 mm²) 2x (0.5 1.5 mm²) 2x (1,0 1,5 mm²) 2x (18 14) 1 1.2 N·m
type of electrical connection	2x (0.5 0.75 mm²) 2x (1.0 1.5 mm²) 2x (0.5 1.5 mm²) 2x (1,0 1,5 mm²) 2x (18 14) 1 1.2 N·m 0.8 0.9 N·m
type of electrical connection	2x (0.5 0.75 mm²) 2x (1.0 1.5 mm²) 2x (0.5 1.5 mm²) 2x (1,0 1,5 mm²) 2x (18 14) 1 1.2 N·m 0.8 0.9 N·m
type of electrical connection	2x (0.5 0.75 mm²) 2x (1.0 1.5 mm²) 2x (0.5 1.5 mm²) 2x (1,0 1,5 mm²) 2x (18 14) 1 1.2 N·m 0.8 0.9 N·m
type of electrical connection	2x (0.5 0.75 mm²) 2x (1.0 1.5 mm²) 2x (0.5 1.5 mm²) 2x (1,0 1,5 mm²) 2x (18 14) 1 1.2 N·m 0.8 0.9 N·m  -25 +70 °C -40 +80 °C 3M6, 3S2, 3B2, 3C3, 3K6 (with relative air humidity of 10 95%, no
type of electrical connection	2x (0.5 0.75 mm²) 2x (1.0 1.5 mm²) 2x (0.5 1.5 mm²) 2x (1,0 1,5 mm²) 2x (18 14) 1 1.2 N·m 0.8 0.9 N·m  -25 +70 °C -40 +80 °C 3M6, 3S2, 3B2, 3C3, 3K6 (with relative air humidity of 10 95%, no
type of electrical connection	2x (0.5 0.75 mm²) 2x (1.0 1.5 mm²) 2x (0.5 1.5 mm²) 2x (1,0 1,5 mm²) 2x (1,0 1,5 mm²) 2x (18 14) 1 1.2 N·m 0.8 0.9 N·m  -25 +70 °C -40 +80 °C  3M6, 3S2, 3B2, 3C3, 3K6 (with relative air humidity of 10 95%, no condensation in operation permitted for all devices behind front panel)
type of electrical connection	2x (0.5 0.75 mm²) 2x (1.0 1.5 mm²) 2x (0.5 1.5 mm²) 2x (1,0 1,5 mm²) 2x (18 14) 1 1.2 N·m 0.8 0.9 N·m  -25 +70 °C -40 +80 °C 3M6, 3S2, 3B2, 3C3, 3K6 (with relative air humidity of 10 95%, no condensation in operation permitted for all devices behind front panel)  Yes
type of electrical connection         • of modules and accessories  type of connectable conductor cross-sections         • solid with core end processing         • solid without core end processing         • finely stranded with core end processing         • finely stranded without core end processing         • for AWG cables  tightening torque of the screws in the bracket tightening torque for auxiliary contacts with screw-type terminals  Ambient conditions  ambient temperature         • during operation         • during storage environmental category during operation according to IEC 60721  Environmental Product Declaration(EPD) Global Warming Potential [CO2 eq] total	2x (0.5 0.75 mm²) 2x (1.0 1.5 mm²) 2x (0.5 1.5 mm²) 2x (1,0 1,5 mm²) 2x (18 14) 1 1.2 N·m 0.8 0.9 N·m  -25 +70 °C -40 +80 °C 3M6, 3S2, 3B2, 3C3, 3K6 (with relative air humidity of 10 95%, no condensation in operation permitted for all devices behind front panel)  Yes 0.787 kg
type of electrical connection         • of modules and accessories  type of connectable conductor cross-sections         • solid with core end processing         • solid without core end processing         • finely stranded with core end processing         • finely stranded without core end processing         • for AWG cables  tightening torque of the screws in the bracket  tightening torque for auxiliary contacts with screw-type terminals  Ambient conditions  ambient temperature         • during operation         • during storage  environmental category during operation according to IEC 60721  Environmental Product Declaration(EPD)  Global Warming Potential [CO2 eq] total  Global Warming Potential [CO2 eq] during manufacturing  Global Warming Potential [CO2 eq] during operation  global warming potential [CO2 eq] after end of life	2x (0.5 0.75 mm²) 2x (1.0 1.5 mm²) 2x (0.5 1.5 mm²) 2x (1,0 1,5 mm²) 2x (18 14) 1 1.2 N·m 0.8 0.9 N·m  -25 +70 °C -40 +80 °C 3M6, 3S2, 3B2, 3C3, 3K6 (with relative air humidity of 10 95%, no condensation in operation permitted for all devices behind front panel)  Yes 0.787 kg 0.566 kg
type of electrical connection         • of modules and accessories  type of connectable conductor cross-sections         • solid with core end processing         • solid without core end processing         • finely stranded with core end processing         • finely stranded without core end processing         • for AWG cables  tightening torque of the screws in the bracket  tightening torque for auxiliary contacts with screw-type terminals  Ambient conditions  ambient temperature         • during operation         • during storage  environmental category during operation according to IEC 60721  Environmental Product Declaration(EPD)  Global Warming Potential [CO2 eq] total  Global Warming Potential [CO2 eq] during manufacturing Global Warming Potential [CO2 eq] during operation	2x (0.5 0.75 mm²) 2x (1.0 1.5 mm²) 2x (0.5 1.5 mm²) 2x (1,0 1,5 mm²) 2x (18 14) 1 1.2 N·m 0.8 0.9 N·m  -25 +70 °C -40 +80 °C 3M6, 3S2, 3B2, 3C3, 3K6 (with relative air humidity of 10 95%, no condensation in operation permitted for all devices behind front panel)  Yes 0.787 kg 0.566 kg 0.235 kg
type of electrical connection         • of modules and accessories  type of connectable conductor cross-sections         • solid with core end processing         • solid without core end processing         • finely stranded with core end processing         • finely stranded without core end processing         • for AWG cables  tightening torque of the screws in the bracket  tightening torque for auxiliary contacts with screw-type terminals  Ambient conditions  ambient temperature         • during operation         • during storage  environmental category during operation according to IEC 60721  Environmental Product Declaration(EPD)  Global Warming Potential [CO2 eq] total  Global Warming Potential [CO2 eq] during manufacturing  Global Warming Potential [CO2 eq] during operation  global warming potential [CO2 eq] after end of life	2x (0.5 0.75 mm²) 2x (1.0 1.5 mm²) 2x (0.5 1.5 mm²) 2x (1,0 1,5 mm²) 2x (18 14) 1 1.2 N·m 0.8 0.9 N·m  -25 +70 °C -40 +80 °C 3M6, 3S2, 3B2, 3C3, 3K6 (with relative air humidity of 10 95%, no condensation in operation permitted for all devices behind front panel)  Yes 0.787 kg 0.566 kg 0.235 kg
type of electrical connection         • of modules and accessories  type of connectable conductor cross-sections         • solid with core end processing         • solid without core end processing         • finely stranded with core end processing         • finely stranded without core end processing         • for AWG cables  tightening torque of the screws in the bracket tightening torque for auxiliary contacts with screw-type terminals  Ambient conditions  ambient temperature         • during operation         • during storage environmental category during operation according to IEC 60721  Environmental Product Declaration(EPD) Global Warming Potential [CO2 eq] total Global Warming Potential [CO2 eq] during manufacturing Global Warming Potential [CO2 eq] after end of life Installation/ mounting/ dimensions	2x (0.5 0.75 mm²) 2x (1.0 1.5 mm²) 2x (0.5 1.5 mm²) 2x (1,0 1,5 mm²) 2x (18 14) 1 1.2 N·m 0.8 0.9 N·m  -25 +70 °C -40 +80 °C 3M6, 3S2, 3B2, 3C3, 3K6 (with relative air humidity of 10 95%, no condensation in operation permitted for all devices behind front panel)  Yes 0.787 kg 0.566 kg 0.235 kg
type of electrical connection         • of modules and accessories  type of connectable conductor cross-sections         • solid with core end processing         • solid without core end processing         • finely stranded with core end processing         • finely stranded without core end processing         • for AWG cables  tightening torque of the screws in the bracket tightening torque for auxiliary contacts with screw-type terminals  Ambient conditions  ambient temperature         • during operation         • during storage environmental category during operation according to IEC 60721  Environmental Product Declaration(EPD) Global Warming Potential [CO2 eq] total Global Warming Potential [CO2 eq] during manufacturing Global Warming Potential [CO2 eq] after end of life Installation/ mounting/ dimensions fastening method	2x (0.5 0.75 mm²) 2x (1.0 1.5 mm²) 2x (0.5 1.5 mm²) 2x (1,0 1,5 mm²) 2x (1,0 1,5 mm²) 2x (18 14) 1 1.2 N·m 0.8 0.9 N·m  -25 +70 °C -40 +80 °C 3M6, 3S2, 3B2, 3C3, 3K6 (with relative air humidity of 10 95%, no condensation in operation permitted for all devices behind front panel)  Yes 0.787 kg 0.566 kg 0.235 kg -0.015 kg
type of electrical connection         • of modules and accessories  type of connectable conductor cross-sections         • solid with core end processing         • solid without core end processing         • finely stranded with core end processing         • finely stranded without core end processing         • for AWG cables  tightening torque of the screws in the bracket  tightening torque for auxiliary contacts with screw-type terminals  Ambient conditions  ambient temperature         • during operation         • during storage  environmental category during operation according to IEC 60721  Environmental Product Declaration(EPD)  Global Warming Potential [CO2 eq] total  Global Warming Potential [CO2 eq] during manufacturing  Global Warming Potential [CO2 eq] during operation  global warming potential [CO2 eq] after end of life  Installation/ mounting/ dimensions  fastening method         • of modules and accessories	2x (0.5 0.75 mm²) 2x (1.0 1.5 mm²) 2x (0.5 1.5 mm²) 2x (1,0 1,5 mm²) 2x (1,0 1,5 mm²) 2x (18 14) 1 1.2 N·m 0.8 0.9 N·m  -25 +70 °C -40 +80 °C 3M6, 3S2, 3B2, 3C3, 3K6 (with relative air humidity of 10 95%, no condensation in operation permitted for all devices behind front panel)  Yes 0.787 kg 0.566 kg 0.235 kg -0.015 kg
type of electrical connection	2x (0.5 0.75 mm²) 2x (1.0 1.5 mm²) 2x (0.5 1.5 mm²) 2x (1,0 1,5 mm²) 2x (1,0 1,5 mm²) 2x (18 14) 1 1.2 N·m 0.8 0.9 N·m  -25 +70 °C -40 +80 °C 3M6, 3S2, 3B2, 3C3, 3K6 (with relative air humidity of 10 95%, no condensation in operation permitted for all devices behind front panel)  Yes 0.787 kg 0.566 kg 0.235 kg -0.015 kg  Front plate mounting 40 mm
type of electrical connection         • of modules and accessories  type of connectable conductor cross-sections         • solid with core end processing         • solid without core end processing         • finely stranded with core end processing         • finely stranded without core end processing         • for AWG cables  tightening torque of the screws in the bracket  tightening torque for auxiliary contacts with screw-type terminals  Ambient conditions  ambient temperature         • during operation         • during storage environmental category during operation according to IEC 60721  Environmental Product Declaration(EPD) Global Warming Potential [CO2 eq] during manufacturing Global Warming Potential [CO2 eq] during operation global warming Potential [CO2 eq] after end of life Installation/ mounting/ dimensions fastening method         • of modules and accessories height width	2x (0.5 0.75 mm²) 2x (1.0 1.5 mm²) 2x (0.5 1.5 mm²) 2x (1,0 1,5 mm²) 2x (18 14) 1 1.2 N·m 0.8 0.9 N·m  -25 +70 °C -40 +80 °C 3M6, 3S2, 3B2, 3C3, 3K6 (with relative air humidity of 10 95%, no condensation in operation permitted for all devices behind front panel)  Yes 0.787 kg 0.566 kg 0.235 kg -0.015 kg  Front plate mounting 40 mm 30 mm
type of electrical connection	2x (0.5 0.75 mm²) 2x (1.0 1.5 mm²) 2x (0.5 1.5 mm²) 2x (1,0 1,5 mm²) 2x (18 14) 1 1.2 N·m 0.8 0.9 N·m  -25 +70 °C -40 +80 °C 3M6, 3S2, 3B2, 3C3, 3K6 (with relative air humidity of 10 95%, no condensation in operation permitted for all devices behind front panel)  Yes 0.787 kg 0.566 kg 0.235 kg -0.015 kg  Front plate mounting 40 mm 30 mm round

mounting height	49.4 mm
installation width	29.5 mm
installation depth	71.7 mm

#### Approvals Certificates

**General Product Approval** 

Declaration of Conformity



Confirmation









**Declaration of Conformity** 

**Test Certificates** 

Marine / Shipping



Type Test Certificates/Test Report

Special Test Certificate







Marine / Shipping

other

Environment



Confirmation

Environmental Confirmations

#### Further information

Siemens has decided to exit the Russian market (see here).

https://press.siemens.com/global/en/pressrelease/siemens-wind-down-russian-business

Siemens is working on the renewal of the current EAC certificates.

Please contact your local Siemens office on the status of validity of the EAC certification if you intend to import or offer to supply these products to an EAC relevant market (other than the sanctioned EAEU member states Russia or Belarus).

Information on the packaging

https://support.industry.siemens.com/cs/ww/en/view/109813875

Information- and Downloadcenter (Catalogs, Brochures,...)

https://www.siemens.com/ic10

Industry Mall (Online ordering system)

https://mall.industry.siemens.com/mall/en/en/Catalog/product?mlfb=3SU1100-4BF11-1FA0

Cax online generator

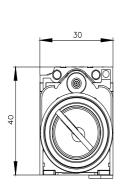
http://support.automation.siemens.com/WW/CAXorder/default.aspx?lang=en&mlfb=3SU1100-4BF11-1FA0

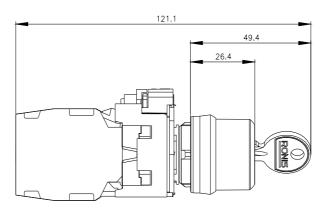
Service&Support (Manuals, Certificates, Characteristics, FAQs,...)

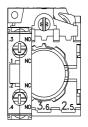
https://support.industry.siemens.com/cs/ww/en/ps/3SU1100-4BF11-1FA0

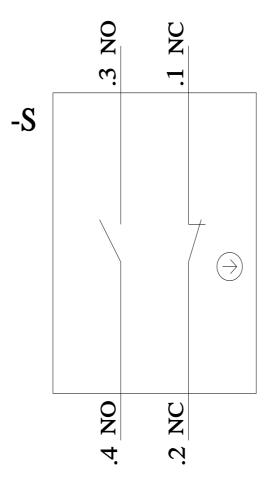
Image database (product images, 2D dimension drawings, 3D models, device circuit diagrams, EPLAN macros, ...)

http://www.automation.siemens.com/bilddb/cax\_de.aspx?mlfb=3SU1100-4BF11-1FA0&lang=en









last modified: 11/8/2023 🖸

