3SU1100-0AB30-1FA0

Data sheet



Pushbutton, 22 mm, round, plastic, yellow, pushbutton, flat, momentary contact type, with holder 1 NO+1 NC, screw terminal,

product brand name	SIRIUS ACT
product designation	Pushbuttons
design of the product	Complete unit
product type designation	3SU1
product line	Plastic, black, 22 mm
manufacturer's article number	riddic, black, 22 mm
of supplied contact module at position 1	3SU1400-1AA10-1FA0
of the supplied holder	3SU1550-0AA10-0AA0
of the supplied includer of the supplied actuator	3SU1000-0AB30-0AA0
number of command points	1
Actuator	
	Dutton flat
design of the actuating element	Button, flat
principle of operation of the actuating element	momentary contact type
product extension optional light source	No
color of the actuating element	yellow
material of the actuating element	plastic
shape of the actuating element	round
outer diameter of the actuating element	29.45 mm
number of contact modules	1
Front ring	
product component front ring	Yes
design of the front ring	Standard
material of the front ring	plastic
color of the front ring	black
Holder	
material of the holder	Plastic
Display	
number of LED modules	0
General technical data	
product function positive opening	Yes
product component light source	No
insulation voltage rated value	500 V
degree of pollution	3
type of voltage of the operating voltage	AC/DC
surge voltage resistance rated value	6 kV
protection class IP	IP66, IP67, IP69(IP69K)
of the terminal	IP20, clamping screw tightened
degree of protection NEMA rating	1, 2, 3, 3R, 4, 4X, 12, 13
shock resistance	
• according to IEC 60068-2-27	sinusoidal half-wave 15g / 11 ms
<u> </u>	-

width shape of the installation opening	30 mm round
height	40 mm
of modules and accessories	Front plate mounting
fastening method	front plate mounting
Installation/ mounting/ dimensions	
global warming potential [CO2 eq] after end of life	-0.015 kg
Global Warming Potential [CO2 eq] during operation	0.235 kg
Global Warming Potential [CO2 eq] during manufacturing	0.566 kg
	0.787 kg
Global Warming Potential [CO2 eq] total	
Environmental Product Declaration(EPD)	Yes
Environmental footprint	Section Section in Sportation portraited for all devices bening from parties)
environmental category during operation according to IEC 60721	3M6, 3S2, 3B2, 3C3, 3K6 (with relative air humidity of 10 95%, no condensation in operation permitted for all devices behind front panel)
during storage	-40 +80 °C
during operation	-25 +70 °C
ambient temperature	
Ambient conditions	
tightening torque with screw-type terminals	0.8 0.9 N·m
tightening torque of the screws in the bracket	1 1.2 N·m
Innery stranded without core end processing for AWG cables	2x (1,0 1,5 mmr) 2x (18 14)
finely stranded with core end processing finely stranded without core end processing	2x (1,0 1,5 mm²)
finely stranded with core end processing	2x (0.5 1.5 mm²)
solid with core end processing solid without core end processing	2x (1.0 1.5 mm²)
solid with core end processing	2x (0.5 0.75 mm²)
type of connectable conductor cross-sections	Colon type terminal
of modules and accessories	Screw-type terminals Screw-type terminals
type of electrical connection	screw-type terminals
Connections/ Terminals	
number of NO contacts for auxiliary contacts	1
number of NC contacts for auxiliary contacts	1
design of the contact of auxiliary contacts	Silver alloy
Auxiliary circuit	(, -, -, -, -, -, -, -, -, -, -, -, -,
contact reliability	One maloperation per 100 million (17 V, 5 mA), one maloperation per 10 million (5 V, 1 mA)
Power Electronics	One melanoration not 400 III (47.) / 5 A)
at DC rated value	5 500 V
— at 60 Hz rated value	5 500 V
— at 50 Hz rated value	5 500 V
• at AC	
operating voltage	
Substance Prohibitance (Date)	10/01/2014
continuous current of the DIAZED fuse link gG	10 A
continuous current of the quick DIAZED fuse link	10 A
continuous current of the C characteristic MCB	10 A; for a short-circuit current smaller than 400 A
reference code according to IEC 81346-2	S
thermal current	10 A
electrical endurance (operating cycles) typical	10 000 000
mechanical service life (operating cycles) typical	10 000 000
operating frequency maximum	3 600 1/h
for railway applications according to EN 61373	Category 1, Class B





Confirmation







Declaration of Conformity

Test Certificates

Marine / Shipping



Special Test Certificate

Type Test Certificates/Test Report







Marine / Shipping

other

Environment



Confirmation

Environmental Confirmations

Further information

Siemens has decided to exit the Russian market (see here).

https://press.siemens.com/global/en/pressrelease/siemens-wind-down-russian-business

Siemens is working on the renewal of the current EAC certificates.

Please contact your local Siemens office on the status of validity of the EAC certification if you intend to import or offer to supply these products to an EAC relevant market (other than the sanctioned EAEU member states Russia or Belarus).

Information on the packaging

https://support.industry.siemens.com/cs/ww/en/view/109813875

Information- and Downloadcenter (Catalogs, Brochures,...)

https://www.siemens.com/ic10

Industry Mall (Online ordering system)

https://mall.industry.siemens.com/mall/en/en/Catalog/product?mlfb=3SU1100-0AB30-1FA0

Cax online generator

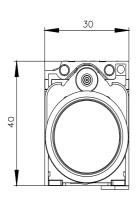
 $\underline{\text{http://support.automation.siemens.com/WW/CAXorder/default.aspx?lang=en\&mlfb=3SU1100-0AB30-1FA0}\\$

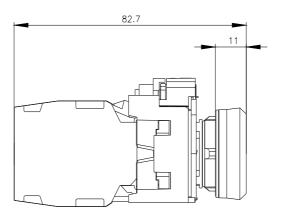
Service&Support (Manuals, Certificates, Characteristics, FAQs,...)

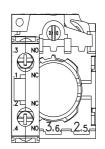
https://support.industry.siemens.com/cs/ww/en/ps/3SU1100-0AB30-1FA0

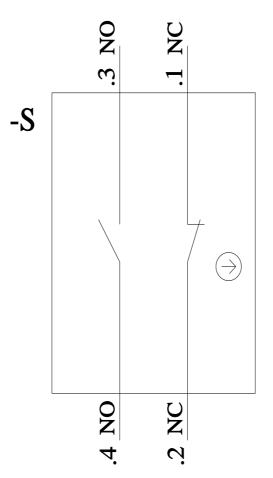
Image database (product images, 2D dimension drawings, 3D models, device circuit diagrams, EPLAN macros, ...)

http://www.automation.siemens.com/bilddb/cax_de.aspx?mlfb=3SU1100-0AB30-1FA0&lang=en









last modified: 11/8/2023 🖸

