SIEMENS

Data sheet 3SE5312-3SF13



Safety position switch with tumbler Locking force 2600 N 5 directions of approaches Spring-locked Escape release from the front Magnet voltage 230 V AC Monitoring actuator 2 NC/1 NO Monitoring magnet 2 NC/1 NO LED display yellow/green Supplied without actuator. Actuator 3SE5000-0AV0. please order separately

product brand name	SIRIUS
product designation	Mechanical safety switches
design of the product	with separate actuator and with tumbler
product type designation	3SE5
manufacturer's article number of the optional actuators	3SE5000-0AV01 standard actuator, 3SE5000-0AV02 actuator with vertical fixing, 3SE5000-0AV03 actuator with transverse fixing, 3SE5000-0AV04 radius actuator, approach from left, 3SE5000-0AV05 universal actuator, 3SE5000-0AV06 radius actuator, approach from right, 3SE5000-0AV07 Heavy Duty actuator, 3SE5000-0AW42 actuator with vertical fixing, stainless steel socket, 3SE5000-0AW43 actuator with transverse fixing, stainless steel socket, 3SE5000-0AW51 stainless steel actuator, 3SE5000-0AW52 stainless steel actuator with vertical fixing, 3SE5000-0AW53 stainless steel actuator with transverse fixing
suitability for use safety switch	Yes
General technical data	
product function positive opening	Yes
locking force	2 600 N
according to EN ISO 14119	2 000 N
insulation voltage rated value	250 V
degree of pollution	class 3
surge voltage resistance rated value	4 kV
protection class IP	IP65/IP67
shock resistance	30g / 11 ms
according to IEC 60068-2-27	30g / 11 ms
vibration resistance	0.35 mm / 5g
according to IEC 60068-2-6	0.35 mm/5g
mechanical service life (operating cycles) typical	1 000 000
thermal current	10 A
material of the enclosure of the switch head	metal
reference code according to IEC 81346-2	В
continuous current of the C characteristic MCB	1 A; for a short-circuit current smaller than 400 A
continuous current of the quick DIAZED fuse link	10 A; for a short-circuit current smaller than 400 A
continuous current of the DIAZED fuse link gG	6 A; for a short-circuit current smaller than 400 A
repeat accuracy	0.05 mm
Substance Prohibitance (Date)	10/01/2011
SVHC substance name	Blei - 7439-92-1 Bleimonoxid (Bleioxid) - 1317-36-8
minimum actuating force in directions of actuation	30 N
length of the sensor	185 mm
width of the sensor	54 mm
Ambient conditions	
ambient temperature	
 during operation 	-25 +60 °C

during storage	-40 +80 °C	
explosion protection category for dust	none	
consumed active power of magnet coil	4 W	
operational current at AC-15		
at 24 V rated value	6 A	
• at 120 V rated value	6 A	
at 240 V rated value	3 A	
operational current at DC-13		
at 24 V rated value	3 A	
at 125 V rated value	0.55 A	
• at 250 V rated value	0.27 A	
Enclosure		
design of the housing	special design	
material of the enclosure	metal	
coating of the enclosure	cathodic dip coating	
design of the housing according to standard	No	
Drive Head		
design of the actuating element	5 directions of approach	
design of the switching function	positive opening	
number of directions of actuation	5	
circuit principle	slow-action contacts	
number of switching contacts safety-related	4	
cable entry type	3x (M20 x 1.5)	
locking mechanism design	spring-actuated lock (closed-circuit principle) escape rel	ease from the front
Installation/ mounting/ dimensions	opining detaction room (crosses arrown prints pro) accepts to	
mounting position	any	
mounting position fastening method	any screw fixing	
fastening method	any screw fixing	
fastening method Connections/ Terminals	screw fixing	
fastening method Connections/ Terminals type of electrical connection	-	
fastening method Connections/ Terminals type of electrical connection type of connectable conductor cross-sections	screw fixing screw-type terminals	
fastening method Connections/ Terminals type of electrical connection type of connectable conductor cross-sections • solid	screw fixing screw-type terminals 1x (0.5 1.5 mm²), 2x (0.5 0.75 mm²)	
fastening method Connections/ Terminals type of electrical connection type of connectable conductor cross-sections • solid • finely stranded with core end processing	screw fixing screw-type terminals 1x (0.5 1.5 mm²), 2x (0.5 0.75 mm²) 1x (0.5 1.5 mm²), 2x (0.5 0.75 mm²)	
fastening method Connections/ Terminals type of electrical connection type of connectable conductor cross-sections • solid • finely stranded with core end processing • for AWG cables solid	screw fixing screw-type terminals 1x (0.5 1.5 mm²), 2x (0.5 0.75 mm²) 1x (0.5 1.5 mm²), 2x (0.5 0.75 mm²) 1x (20 16), 2x (20 18)	
fastening method Connections/ Terminals type of electrical connection type of connectable conductor cross-sections • solid • finely stranded with core end processing • for AWG cables solid • for AWG cables stranded	screw fixing screw-type terminals 1x (0.5 1.5 mm²), 2x (0.5 0.75 mm²) 1x (0.5 1.5 mm²), 2x (0.5 0.75 mm²)	
fastening method Connections/ Terminals type of electrical connection type of connectable conductor cross-sections • solid • finely stranded with core end processing • for AWG cables solid • for AWG cables stranded Supply voltage	screw fixing screw-type terminals 1x (0.5 1.5 mm²), 2x (0.5 0.75 mm²) 1x (0.5 1.5 mm²), 2x (0.5 0.75 mm²) 1x (20 16), 2x (20 18) 1x (20 16), 2x (20 18)	
fastening method Connections/ Terminals type of electrical connection type of connectable conductor cross-sections • solid • finely stranded with core end processing • for AWG cables solid • for AWG cables stranded Supply voltage type of voltage of the supply voltage of the optional LED display	screw fixing screw-type terminals 1x (0.5 1.5 mm²), 2x (0.5 0.75 mm²) 1x (0.5 1.5 mm²), 2x (0.5 0.75 mm²) 1x (20 16), 2x (20 18)	
fastening method Connections/ Terminals type of electrical connection type of connectable conductor cross-sections • solid • finely stranded with core end processing • for AWG cables solid • for AWG cables stranded Supply voltage type of voltage of the supply voltage of the optional LED display supply voltage	screw fixing screw-type terminals 1x (0.5 1.5 mm²), 2x (0.5 0.75 mm²) 1x (0.5 1.5 mm²), 2x (0.5 0.75 mm²) 1x (20 16), 2x (20 18) 1x (20 16), 2x (20 18) AC	
fastening method Connections/ Terminals type of electrical connection type of connectable conductor cross-sections	screw fixing screw-type terminals 1x (0.5 1.5 mm²), 2x (0.5 0.75 mm²) 1x (0.5 1.5 mm²), 2x (0.5 0.75 mm²) 1x (20 16), 2x (20 18) 1x (20 16), 2x (20 18) AC 230 V	
fastening method Connections/ Terminals type of electrical connection type of connectable conductor cross-sections • solid • finely stranded with core end processing • for AWG cables solid • for AWG cables stranded Supply voltage type of voltage of the supply voltage of the optional LED display supply voltage • of LED supply voltage of magnet coil	screw fixing screw-type terminals 1x (0.5 1.5 mm²), 2x (0.5 0.75 mm²) 1x (0.5 1.5 mm²), 2x (0.5 0.75 mm²) 1x (20 16), 2x (20 18) 1x (20 16), 2x (20 18) AC 230 V 230 V	
fastening method Connections/ Terminals type of electrical connection type of connectable conductor cross-sections • solid • finely stranded with core end processing • for AWG cables solid • for AWG cables stranded Supply voltage type of voltage of the supply voltage of the optional LED display supply voltage • of LED supply voltage of magnet coil design of the interface for safety-related communication	screw fixing screw-type terminals 1x (0.5 1.5 mm²), 2x (0.5 0.75 mm²) 1x (0.5 1.5 mm²), 2x (0.5 0.75 mm²) 1x (20 16), 2x (20 18) 1x (20 16), 2x (20 18) AC 230 V	
fastening method Connections/ Terminals type of electrical connection type of connectable conductor cross-sections • solid • finely stranded with core end processing • for AWG cables solid • for AWG cables stranded Supply voltage type of voltage of the supply voltage of the optional LED display supply voltage • of LED supply voltage of magnet coil design of the interface for safety-related communication Communication/ Protocol	screw fixing screw-type terminals 1x (0.5 1.5 mm²), 2x (0.5 0.75 mm²) 1x (0.5 1.5 mm²), 2x (0.5 0.75 mm²) 1x (20 16), 2x (20 18) 1x (20 16), 2x (20 18) AC 230 V 230 V without	
fastening method Connections/ Terminals type of electrical connection type of connectable conductor cross-sections	screw fixing screw-type terminals 1x (0.5 1.5 mm²), 2x (0.5 0.75 mm²) 1x (0.5 1.5 mm²), 2x (0.5 0.75 mm²) 1x (20 16), 2x (20 18) 1x (20 16), 2x (20 18) AC 230 V 230 V	
fastening method Connections/ Terminals type of electrical connection type of connectable conductor cross-sections	screw fixing screw-type terminals 1x (0.5 1.5 mm²), 2x (0.5 0.75 mm²) 1x (0.5 1.5 mm²), 2x (0.5 0.75 mm²) 1x (20 16), 2x (20 18) 1x (20 16), 2x (20 18) AC 230 V 230 V without	
fastening method Connections/ Terminals type of electrical connection type of connectable conductor cross-sections	screw fixing screw-type terminals 1x (0.5 1.5 mm²), 2x (0.5 0.75 mm²) 1x (0.5 1.5 mm²), 2x (0.5 0.75 mm²) 1x (20 16), 2x (20 18) 1x (20 16), 2x (20 18) AC 230 V 230 V without 1 000 000	
fastening method Connections/ Terminals type of electrical connection type of connectable conductor cross-sections	screw fixing screw-type terminals 1x (0.5 1.5 mm²), 2x (0.5 0.75 mm²) 1x (0.5 1.5 mm²), 2x (0.5 0.75 mm²) 1x (20 16), 2x (20 18) 1x (20 16), 2x (20 18) AC 230 V 230 V without	
fastening method Connections/ Terminals type of electrical connection type of connectable conductor cross-sections	screw fixing screw-type terminals 1x (0.5 1.5 mm²), 2x (0.5 0.75 mm²) 1x (0.5 1.5 mm²), 2x (0.5 0.75 mm²) 1x (20 16), 2x (20 18) 1x (20 16), 2x (20 18) AC 230 V 230 V without 1 000 000	
fastening method Connections/ Terminals type of electrical connection type of connectable conductor cross-sections	screw fixing screw-type terminals 1x (0.5 1.5 mm²), 2x (0.5 0.75 mm²) 1x (0.5 1.5 mm²), 2x (0.5 0.75 mm²) 1x (20 16), 2x (20 18) 1x (20 16), 2x (20 18) AC 230 V 230 V without 1 000 000	Functional Safety/Safety of Ma- chinery





Confirmation





Type Examination Certificate

Declaration of Conformity	Test Certificates	other	
---------------------------	-------------------	-------	--





Further information

Siemens has decided to exit the Russian market (see here).

https://press.siemens.com/global/en/pressrelease/siemens-wind-down-russian-business

Siemens is working on the renewal of the current EAC certificates.

Please contact your local Siemens office on the status of validity of the EAC certification if you intend to import or offer to supply these products to an EAC relevant market (other than the sanctioned EAEU member states Russia or Belarus).

Information on the packaging

https://support.industry.siemens.com/cs/ww/en/view/109813875

Information- and Downloadcenter (Catalogs, Brochures,...)

https://www.siemens.com/ic10

Industry Mall (Online ordering system)

https://mall.industry.siemens.com/mall/en/en/Catalog/product?mlfb=3SE5312-3SF13

Cax online generator

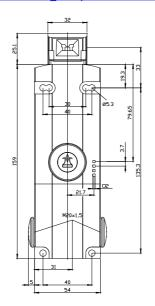
http://support.automation.siemens.com/WW/CAXorder/default.aspx?lang=en&mlfb=3SE5312-3SF13

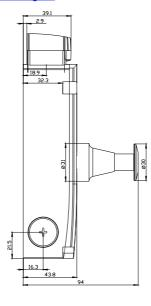
Service&Support (Manuals, Certificates, Characteristics, FAQs,...)

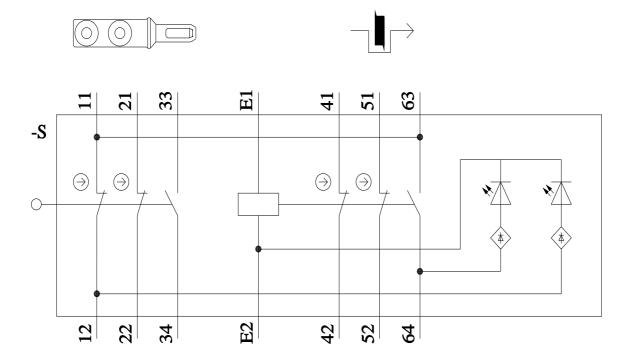
https://support.industry.siemens.com/cs/ww/en/ps/3SE5312-3SF13

 $Image\ database\ (product\ images,\ 2D\ dimension\ drawings,\ 3D\ models,\ device\ circuit\ diagrams,\ EPLAN\ macros,\ ...)$

http://www.automation.siemens.com/bilddb/cax_de.aspx?mlfb=3SE5312-3SF13&lang=en







last modified: 9/5/2023 🖸