SIEMENS

Data sheet

3SE5212-0KE10



Position switch Metal enclosure according to EN 50047, 31 mm Device connection 1 x (M20 x 1.5) 1 NO/2 NC slow-action contacts Roller lever with plastic roller 13 mm

product brand name	SIRIUS
product designation	Mechanical position switches
product type designation	3SE5
manufacturer's article number	
 of the supplied actuator head for position switches 	<u>3SE5000-0AE10</u>
 of the supplied switching contacts 	<u>3SE5000-0KA00</u>
 of the supplied empty enclosure with cover 	<u>3SE5212-0AC05</u>
suitability for use safety switch	Yes
General technical data	
product function positive opening	Yes
insulation voltage rated value	400 V
degree of pollution	class 3
surge voltage resistance rated value	6 kV
protection class IP	IP66/IP67
shock resistance	
 according to IEC 60068-2-27 	30g / 11 ms
vibration resistance	
 according to IEC 60068-2-6 	0.35 mm/5g
mechanical service life (operating cycles) typical	15 000 000
electrical endurance (operating cycles) at AC-15 at 230 V typical	100 000
thermal current	10 A
material of the enclosure of the switch head	metal
reference code according to IEC 81346-2	В
continuous current of the C characteristic MCB	1 A; for a short-circuit current smaller than 400 A
continuous current of the quick DIAZED fuse link	10 A; for a short-circuit current smaller than 400 A
continuous current of the DIAZED fuse link gG	6 A
active principle	mechanical
repeat accuracy	0.05 mm
Substance Prohibitance (Date)	07/01/2006
SVHC substance name	Imidazolidin-2-thion - 96-45-7
minimum actuating force in directions of actuation	10 N
length of the sensor	94.4 mm
width of the sensor	31 mm
Ambient conditions	
ambient temperature	
during operation	-25 +85 °C
during storage	-40 +90 °C
explosion protection category for dust	none
design of the switching contact	mechanical

operating frequency rated value	50 60 Hz
number of NC contacts for auxiliary contacts	2
number of NO contacts for auxiliary contacts	1
operational current at AC-15	
 at 24 V rated value 	6 A
 at 120 V rated value 	6 A
at 240 V rated value	6 A
 at 400 V rated value 	4 A
operational current at DC-13	
at 24 V rated value	3 A
at 125 V rated value	0.55 A
at 250 V rated value	0.27 A
 at 400 V rated value 	0.12 A
Enclosure	0.127
design of the housing	block, narrow
material of the enclosure	metal
coating of the enclosure	cathodic dip coating
design of the housing according to standard Drive Head	Yes
design of the actuating element	Roller lever, metal lever, plastic roller
standard-compliant actuator head	EN 50047, design E
shape of the switch head	roller
design of the switching function	positive opening
circuit principle	slow-action contacts
number of switching contacts safety-related	2
cable entry type	1x (M20 x 1.5)
Installation/ mounting/ dimensions	
mounting position	any
mounting position fastening method	any screw fixing
mounting position	
mounting position fastening method	
mounting position fastening method Connections/ Terminals	screw fixing
mounting position fastening method Connections/ Terminals type of electrical connection	screw fixing
mounting position fastening method Connections/ Terminals type of electrical connection type of connectable conductor cross-sections	screw-type terminals
mounting position fastening method Connections/ Terminals type of electrical connection type of connectable conductor cross-sections • solid • finely stranded with core end processing • for AWG cables solid	screw fixing screw-type terminals 1x (0.5 1.5 mm²), 2x (0.5 0.75 mm²)
mounting position fastening method Connections/ Terminals type of electrical connection type of connectable conductor cross-sections • solid • finely stranded with core end processing	screw fixing screw-type terminals 1x (0.5 1.5 mm ²), 2x (0.5 0.75 mm ²) 1x (0.5 1.5 mm ²), 2x (0.5 0.75 mm ²)
mounting position fastening method Connections/ Terminals type of electrical connection type of connectable conductor cross-sections • solid • finely stranded with core end processing • for AWG cables solid	screw fixing screw-type terminals 1x (0.5 1.5 mm²), 2x (0.5 0.75 mm²) 1x (0.5 1.5 mm²), 2x (0.5 0.75 mm²) 1x (20 16), 2x (20 18) 1x (20 16), 2x (20 18)
mounting position fastening method Connections/ Terminals type of electrical connection type of connectable conductor cross-sections • solid • finely stranded with core end processing • for AWG cables solid • for AWG cables stranded	screw fixing screw-type terminals 1x (0.5 1.5 mm²), 2x (0.5 0.75 mm²) 1x (0.5 1.5 mm²), 2x (0.5 0.75 mm²) 1x (20 16), 2x (20 18) 1x (20 16), 2x (20 18)
mounting position fastening method Connections/ Terminals type of electrical connection type of connectable conductor cross-sections • solid • finely stranded with core end processing • for AWG cables solid • for AWG cables stranded design of the interface for safety-related communica	screw fixing screw-type terminals 1x (0.5 1.5 mm²), 2x (0.5 0.75 mm²) 1x (0.5 1.5 mm²), 2x (0.5 0.75 mm²) 1x (20 16), 2x (20 18) 1x (20 16), 2x (20 18)
mounting position fastening method Connections/ Terminals type of electrical connection type of connectable conductor cross-sections • solid • finely stranded with core end processing • for AWG cables solid • for AWG cables stranded design of the interface for safety-related communica Communication/ Protocol	screw fixing screw-type terminals 1x (0.5 1.5 mm²), 2x (0.5 0.75 mm²) 1x (0.5 1.5 mm²), 2x (0.5 0.75 mm²) 1x (20 16), 2x (20 18) 1x (20 16), 2x (20 18) 1x (20 16), 2x (20 18)
mounting position fastening method Connections/ Terminals type of electrical connection type of connectable conductor cross-sections • solid • finely stranded with core end processing • for AWG cables solid • for AWG cables solid • for AWG cables stranded design of the interface for safety-related communica Communication/ Protocol design of the interface Certificates/ approvals	screw fixing screw-type terminals 1x (0.5 1.5 mm²), 2x (0.5 0.75 mm²) 1x (0.5 1.5 mm²), 2x (0.5 0.75 mm²) 1x (20 16), 2x (20 18) 1x (20 16), 2x (20 18) 1x (20 16), 2x (20 18)
mounting position fastening method Connections/ Terminals type of electrical connection type of connectable conductor cross-sections • solid • finely stranded with core end processing • for AWG cables solid • for AWG cables stranded design of the interface for safety-related communica Communication/ Protocol design of the interface	screw fixing screw-type terminals 1x (0.5 1.5 mm²), 2x (0.5 0.75 mm²) 1x (0.5 1.5 mm²), 2x (0.5 0.75 mm²) 1x (20 16), 2x (20 18) 1x (20 16), 2x (20 18) 1x (20 16), 2x (20 18)
mounting position fastening method Connections/ Terminals type of electrical connection type of connectable conductor cross-sections • solid • finely stranded with core end processing • for AWG cables solid • for AWG cables stranded design of the interface for safety-related communica Communication/ Protocol design of the interface Certificates/ approvals General Product Approval	screw fixing screw-type terminals 1x (0.5 1.5 mm²), 2x (0.5 0.75 mm²) 1x (0.5 1.5 mm²), 2x (0.5 0.75 mm²) 1x (20 16), 2x (20 18) 1x (20 16), 2x (20 18) without
mounting position fastening method Connections/ Terminals type of electrical connection type of connectable conductor cross-sections • solid • finely stranded with core end processing • for AWG cables solid • for AWG cables stranded design of the interface for safety-related communica Communication/ Protocol design of the interface Certificates/ approvals General Product Approval	screw fixing screw-type terminals 1x (0.5 1.5 mm²), 2x (0.5 0.75 mm²) 1x (0.5 1.5 mm²), 2x (0.5 0.75 mm²) 1x (20 16), 2x (20 18) 1x (20 16), 2x (20 18) without
mounting position fastening method Connections/ Terminals type of electrical connection type of connectable conductor cross-sections • solid • finely stranded with core end processing • for AWG cables solid • for AWG cables stranded design of the interface for safety-related communica Communication/ Protocol design of the interface Certificates/ approvals General Product Approval	screw fixing screw-type terminals 1x (0.5 1.5 mm²), 2x (0.5 0.75 mm²) 1x (0.5 1.5 mm²), 2x (0.5 0.75 mm²) 1x (20 16), 2x (20 18) 1x (20 16), 2x (20 18) without
mounting position fastening method Connections/ Terminals type of electrical connection type of connectable conductor cross-sections • solid • finely stranded with core end processing • for AWG cables solid • for AWG cables solid • for AWG cables stranded design of the interface for safety-related communica Communication/ Protocol design of the interface Certificates/ approvals	screw fixing screw-type terminals 1x (0.5 1.5 mm²), 2x (0.5 0.75 mm²) 1x (0.5 1.5 mm²), 2x (0.5 0.75 mm²) 1x (20 16), 2x (20 18) 1x (20 16), 2x (20 18) without
mounting position fastening method Connections/ Terminals type of electrical connection type of connectable conductor cross-sections • solid • finely stranded with core end processing • for AWG cables solid • for AWG cables stranded design of the interface for safety-related communica Communication/ Protocol design of the interface Certificates/ approvals General Product Approval	screw fixing screw-type terminals 1x (0.5 1.5 mm²), 2x (0.5 0.75 mm²) 1x (0.5 1.5 mm²), 2x (0.5 0.75 mm²) 1x (20 16), 2x (20 18) 1x (20 16), 2x (20 18) without
mounting position fastening method Connections/ Terminals type of electrical connection type of connectable conductor cross-sections • solid • finely stranded with core end processing • for AWG cables solid • for AWG cables stranded design of the interface for safety-related communica Communication/ Protocol design of the interface Certificates/ approvals General Product Approval	screw fixing screw-type terminals 1x (0.5 1.5 mm²), 2x (0.5 0.75 mm²) 1x (0.5 1.5 mm²), 2x (0.5 0.75 mm²) 1x (20 16), 2x (20 18) 1x (20 16), 2x (20 18) without
mounting position fastening method Connections/ Terminals type of electrical connection type of connectable conductor cross-sections • solid • finely stranded with core end processing • for AWG cables solid • for AWG cables stranded design of the interface for safety-related communica Communication/ Protocol design of the interface Certificates/ approvals General Product Approval General Product Ap- Test Certificates	screw fixing screw-type terminals 1x (0.5 1.5 mm²), 2x (0.5 0.75 mm²) 1x (0.5 1.5 mm²), 2x (0.5 0.75 mm²) 1x (20 16), 2x (20 18) 1x (20 16), 2x (20 18) without
mounting position fastening method Connections/ Terminals type of electrical connection type of connectable conductor cross-sections • solid • finely stranded with core end processing • for AWG cables solid • for AWG cables stranded design of the interface for safety-related communica Communication/ Protocol design of the interface Certificates/ approvals General Product Approval	screw fixing screw-type terminals 1x (0.5 1.5 mm²), 2x (0.5 0.75 mm²) 1x (0.5 1.5 mm²), 2x (0.5 0.75 mm²) 1x (20 16), 2x (20 18) 1x (20 16), 2x (20 18) without
mounting position fastening method Connections/ Terminals type of electrical connection type of connectable conductor cross-sections • solid • finely stranded with core end processing • for AWG cables solid • for AWG cables stranded design of the interface for safety-related communica Communication/ Protocol design of the interface Certificates/ approvals General Product Approval General Product Approval Test Certificates	screw fixing screw-type terminals 1x (0.5 1.5 mm²), 2x (0.5 0.75 mm²) 1x (0.5 1.5 mm²), 2x (0.5 0.75 mm²) 1x (20 16), 2x (20 18) 1x (20 16), 2x (20 18) without
mounting position fastening method Connections/ Terminals type of electrical connection type of connectable conductor cross-sections • solid • finely stranded with core end processing • for AWG cables solid • for AWG cables stranded design of the interface for safety-related communica Communication/ Protocol design of the interface Certificates/ approvals General Product Approval General Product Approval Test Certificates	screw fixing screw-type terminals 1x (0.5 1.5 mm²), 2x (0.5 0.75 mm²) 1x (0.5 1.5 mm²), 2x (0.5 0.75 mm²) 1x (20 16), 2x (20 18) 1x (20 16), 2x (20 18) 1x (20 16), 2x (20 18) without
mounting position fastening method Connections/ Terminals type of electrical connection type of connectable conductor cross-sections • solid • finely stranded with core end processing • for AWG cables solid • for AWG cables stranded design of the interface for safety-related communica Communication/ Protocol design of the interface Certificates/ approvals General Product Approval Second Product Approval Test Certificates Type Test Certific-	screw fixing screw-type terminals 1x (0.5 1.5 mm²), 2x (0.5 0.75 mm²) 1x (0.5 1.5 mm²), 2x (0.5 0.75 mm²) 1x (20 16), 2x (20 18) 1x (20 16), 2x (20 18) 1x (20 16), 2x (20 18) without
mounting position fastening method Connections/ Terminals type of electrical connection type of connectable conductor cross-sections • solid • finely stranded with core end processing • for AWG cables solid • for AWG cables stranded design of the interface for safety-related communica Communication/ Protocol design of the interface Certificates/ approvals General Product Approval General Product Approval Test Certificates	screw fixing screw-type terminals 1x (0.5 1.5 mm²), 2x (0.5 0.75 mm²) 1x (0.5 1.5 mm²), 2x (0.5 0.75 mm²) 1x (20 16), 2x (20 18) 1x (20 16), 2x (20 18) 1x (20 16), 2x (20 18) without

Siemens has decided to exit the Russian market (see here).

https://press.siemens.com/global/en/pressrelease/siemens-wind-down-russian-business

Siemens is working on the renewal of the current EAC certificates. Please contact your local Siemens office on the status of validity of the EAC certification if you intend to import or offer to supply these products to an EAC relevant market (other than the sanctioned EAEU member states Russia or Belarus).

Information on the packaging

https://support.industry.siemens.com/cs/ww/en/view/109813875

Information- and Downloadcenter (Catalogs, Brochures,...)

https://www.siemens.com/ic10

Industry Mall (Online ordering system) https://mall.industry.siemens.com/mall/en/en/Catalog/product?mlfb=3SE5212-0KE10

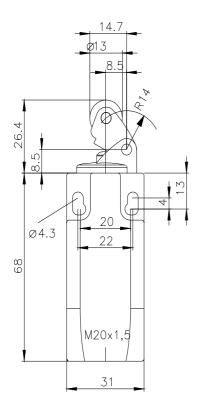
Cax online generator

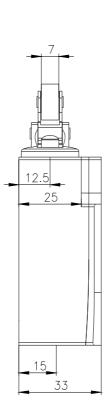
http://support.automation.siemens.com/WW/CAXorder/default.aspx?lang=en&mlfb=3SE5212-0KE10

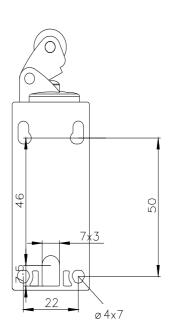
Service&Support (Manuals, Certificates, Characteristics, FAQs,...)

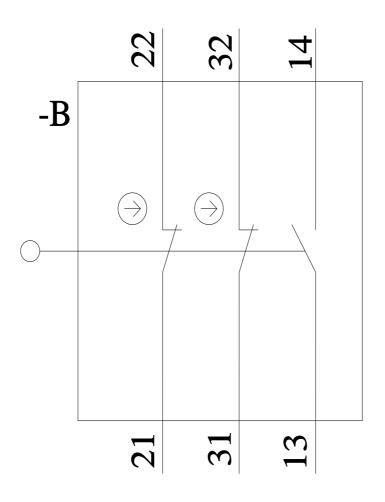
https://supp t.industry.siemens.com/cs/ww/en/ps/3SE5212-0KE10

Image database (product images, 2D dimension drawings, 3D models, device circuit diagrams, EPLAN macros, ...) http://www.automation.siemens.com/bilddb/cax_de.aspx?mlfb=3SE5212-0KE10&lang=en









last modified:

9/5/2023 🖸