SIEMENS

Data sheet

3SE5112-0BH60



Position switch Metal enclosure 40 mm according to EN 50041 Device connection 1x (M20 x 1.5) 1 NO/1 NC slow-action contacts Rotary actuator right/left adjustable with adjustable-length Metal lever 100 mm long and with positive fit (grid hole) and plastic roller 19 mm

product brand name	SIRIUS
product designation	Mechanical position switches
product type designation	3SE5
manufacturer's article number	
 of the supplied basic switch 	<u>3SE5112-0BA00</u>
 of the supplied actuator head for position switches 	<u>3SE5000-0AH00</u>
 of the supplied operating lever 	<u>3SE5000-0AA60</u>
 of the supplied switching contacts 	<u>3SE5000-0BA00</u>
 of the supplied empty enclosure with cover 	<u>3SE5112-0AA00</u>
suitability for use safety switch	Yes
General technical data	
product function positive opening	Yes
insulation voltage rated value	400 V
degree of pollution	class 3
surge voltage resistance rated value	6 kV
protection class IP	IP66/IP67
shock resistance	
 according to IEC 60068-2-27 	30g / 11 ms
vibration resistance according to IEC 60068-2-6	0.35 mm/5g
mechanical service life (operating cycles) typical	15 000 000
electrical endurance (operating cycles) at AC-15 at 230 V typical	100 000
thermal current	10 A
material of the enclosure of the switch head	plastic
reference code according to IEC 81346-2	В
continuous current of the C characteristic MCB	1 A; for a short-circuit current smaller than 400 A
continuous current of the quick DIAZED fuse link	10 A; for a short-circuit current smaller than 400 A
continuous current of the DIAZED fuse link gG	6 A
active principle	mechanical
repeat accuracy	0.05 mm
Substance Prohibitance (Date)	07/01/2006
minimum actuating torque in directions of actuation	0.25 N·m
length of the sensor	192 mm
width of the sensor	40 mm
Ambient conditions	
ambient temperature	
 during operation 	-25 +85 °C
during storage	-40 +90 °C
explosion protection category for dust	none
design of the switching contact	mechanical

operating frequency rated value		50 60 Hz		
number of NC contacts for auxiliary contacts	1			
number of NO contacts for auxiliary contacts	1			
operational current at AC-15				
at 24 V rated value	6 A			
 at 125 V rated value 	6 A			
 at 240 V rated value 	6 A			
at 400 V rated value	4 A			
operational current at DC-13				
• at 24 V rated value	3 A			
 at 125 V rated value 	0.55 A			
 at 250 V rated value 	0.27 A			
at 400 V rated value	0.12 A			
Enclosure				
design of the housing	block, narrow			
material of the enclosure	metal			
coating of the enclosure	cathodic dip coating			
design of the housing according to standard	Yes	Yes		
Drive Head				
design of the actuating element	Adjustable twist lever, adjustable-length metal lever with latching, plastic roller 19 mm			
standard-compliant actuator head	EN 50041, design A			
shape of the switch head	roller			
design of the switching function	positive opening			
circuit principle	slow-action contacts			
number of switching contacts safety-related	1			
cable entry type	1x (M20 x 1.5)			
Installation/ mounting/ dimensions				
mounting position	any			
fastening method	screw fixing			
Connections/ Terminals				
type of electrical connection	screw-type terminals			
type of connectable conductor cross-sections				
• solid	1x (0.5 1.5 mm²), 2x (0.5 0.75 mm²)			
 finely stranded with core end processing 	1x (0.5 1.5 mm²), 2x (0.5 0.75 mm²)			
 for AWG cables solid 	1x (20 16), 2x (20 18)			
 for AWG cables stranded 	1x (20 16), 2x (20 18)			
design of the interface for safety-related communication	without			
Communication/ Protocol				
design of the interface	without			
Certificates/ approvals				
General Product Approval		Functional Safety/Safety of Ma- chinery		
Confirma CCC		<u>Type Examination Cer-</u> tificate		
Declaration of Conformity Test Certific UK CC Type Test C ates/Test R	ertific- Confirmation			
UK CE Type Test C ates/Test R EG-Konf.				

Further information

Siemens has decided to exit the Russian market (see here). https://press.siemens.com/global/en/pressrelease/siemens-wind-down-russian-business Siemens is working on the renewal of the current EAC certificates. Please contact your local Siemens office on the status of validity of the EAC certification if you intend to import or offer to supply these products to an

Subject to change without notice © Copyright Siemens

EAC relevant market (other than the sanctioned EAEU member states Russia or Belarus). Information on the packaging

https://support.industry.siemens.com/cs/ww/en/view/109813875

Information- and Downloadcenter (Catalogs, Brochures,...)

https://www.siemens.com/ic10

Industry Mall (Online ordering system)

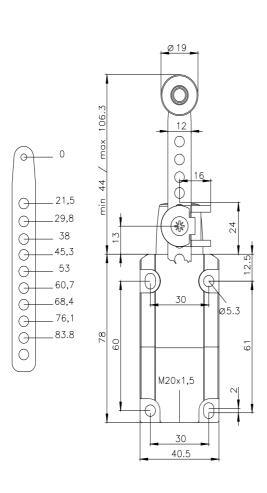
https://mall.industry.siemens.com/mall/en/en/Catalog/product?mlfb=3SE5112-0BH60

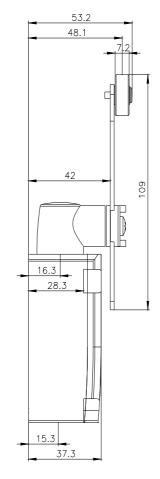
Cax online generator

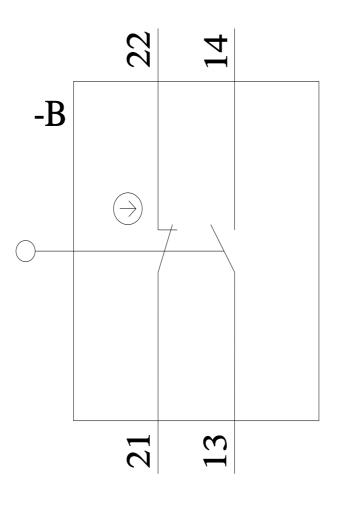
rt.automation.siemens.com/WW/CAXorder/default.aspx?lang=en&mlfb=3SE5112-0BH60 http://suppo

Service&Support (Manuals, Certificates, Characteristics, FAQs,...) https://support.industry.siemens.com/cs/ww/en/ps/3SE5112-0BH60

Image database (product images, 2D dimension drawings, 3D models, device circuit diagrams, EPLAN macros, ...) http://www.automation.siemens.com/bilddb/cax_de.aspx?mlfb=3SE5112-0BH60&lang=en







last modified:

1/26/2022 🖸