3RP2505-2BW30-0AX0

Data sheet



Timing relay, Multifunction with painted PCB 2 change-over contacts, 27 functions 7 time ranges (0.05 s...100 h) 12-240 V AC/DC at 50/60 Hz AC with LED Spring-type terminal (push-in)

product brand name	SIRIUS
product designation	timing relay
design of the product	27 functions
product type designation	3RP25
General technical data	
product feature protective coating on printed-circuit board	Yes; acc. to IPC-A-610
product component	
 relay output 	Yes
semi-conductor output	No
product extension required remote control	No
product extension optional remote control	No
power loss [W] maximum	2 W
insulation voltage for overvoltage category III according to IEC 60664 with degree of pollution 3 rated value	300 V
test voltage for isolation test	2.5 kV
degree of pollution	3
surge voltage resistance rated value	4 000 V
protection class IP	IP20
shock resistance according to IEC 60068-2-27	11g / 15 ms
mechanical service life (operating cycles) typical	10 000 000
electrical endurance (operating cycles) at AC-15 at 230 V typical	100 000
adjustable time	0.05 s 100 h
relative setting accuracy relating to full-scale value	5 %; +/-
thermal current	5 A
minimum ON period	35 ms
recovery time	250 ms
reference code according to IEC 81346-2	K
relative repeat accuracy	1 %; +/-
influence of the surrounding temperature	1% in the whole temperature range to the set runtime
power supply influence	1% in the whole voltage range to the set runtime
Substance Prohibitance (Date)	09/12/2014
SVHC substance name	Blei - 7439-92-1 Bleimonoxid (Bleioxid) - 1317-36-8
Control circuit/ Control	
type of voltage of the control supply voltage	AC/DC
control supply voltage 1 at AC	
● at 50 Hz	12 240 V
● at 60 Hz	12 240 V
control supply voltage frequency 1	50 60 Hz
control supply voltage 1	

-1.00	40 040 //
• at DC	12 240 V
operating range factor control supply voltage rated value at DC	
initial value initial value	0.8
• full-scale value	1.1
operating range factor control supply voltage rated value at	
AC at 50 Hz	
• initial value	0.8
full-scale value	1.1
operating range factor control supply voltage rated value at	
AC at 60 Hz	0.0
initial valuefull-scale value	0.8 1.1
	1.1
inrush current peak • at 24 V	0.3 A
• at 240 V	5 A
duration of inrush current peak	
• at 24 V	0.3 ms
• at 240 V	0.5 ms
Switching Function	
switching function	
ON-delay	Yes
ON-delay/instantaneous contact	Yes
passing make contact	Yes
passing make contact/instantaneous contact	Yes
OFF delay	No
switching function	
 flashing symmetrically with interval start/instantaneous 	Yes
 flashing symmetrically with interval start 	Yes
 flashing symmetrically with pulse start/instantaneous 	Yes
 flashing symmetrically with pulse start 	Yes
 flashing asymmetrically with interval start 	No
flashing asymmetrically with pulse start	No
switching function	
 star-delta circuit with delay time 	No
star-delta circuit	Yes
switching function with control signal	
additive ON-delay	Yes
passing break contact	Yes
passing break contact/instantaneous	Yes
OFF delay	Yes
OFF delay/instantaneous Pulsa delayed	Yes
pulse delayed pulse delayed/instantaneous	Yes
pulse shaping	Yes
pulse-shaping pulse-shaping/instantaneous	Yes Yes
pulse-shaping/instantaneousadditive ON-delay/instantaneous	Yes
ON-delay/OFF-delay/instantaneous	Yes
passing make contact	Yes
passing make contact passing make contact/instantaneous contact	Yes
switching function of interval relay with control signal	
retrotriggerable with deactivated control	Yes
signal/instantaneous contact	
 retrotriggerable with switched-on control signal 	Yes
 retrotriggerable with switched-on control signal/instantaneous contact 	Yes
retriggerable with deactivated control signal	Yes
design of the control terminal non-floating	Yes
Short-circuit protection	
design of the fuse link for short-circuit protection of the auxiliary switch required	fuse gL/gG: 4 A
Auxiliary circuit	

material of switching contacts	AgSnO2
number of NC contacts	/ igonoz
delayed switching	0
instantaneous contact number of NO contacts	0
	0
delayed switching instantaneous contact	0
instantaneous contact number of CO contacts	O
	2
delayed switchinginstantaneous contact	0
operational current of auxiliary contacts at AC-15	Ü
• at 24 V	3 A
• at 250 V	3 A
operational current of auxiliary contacts at DC-13	37
• at 24 V	1.A
• at 125 V	0.2 A
• at 250 V	0.1 A
operating frequency with 3RT2 contactor maximum	5 000 1/h
contact reliability of auxiliary contacts	one incorrect switching operation of 100 million switching operations (17 V, 5
Contact renability of auxiliary contacts	mA)
contact rating of auxiliary contacts according to UL	R300 / B300
switching capacity current with inductive load	0.01 3 A
Inputs/ Outputs	
product function	
at the relay outputs switchover delayed/without delay	Yes
• non-volatile	No
Electromagnetic compatibility	
EMC emitted interference according to IEC 61812-1	ambience A (industrial sector)
EMC immunity according to IEC 61812-1	corresponds to degree of severity 3
conducted interference	
 due to burst according to IEC 61000-4-4 	2 kV network connection / 1 kV control connection
• due to conductor-earth surge according to IEC 61000-4-5	2 kV
due to conductor-conductor surge according to IEC	1 kV
61000-4-5	
field-based interference according to IEC 61000-4-3	10 V/m
electrostatic discharge according to IEC 61000-4-2	4 kV contact discharge / 8 kV air discharge
Safety related data	
category according to EN 954-1	none
protection class IP on the front according to IEC 60529	IP20
type of insulation	Basic insulation
Connections/ Terminals	
product component removable terminal for auxiliary and control circuit	Yes
type of electrical connection for auxiliary and control circuit	spring-loaded terminals (push-in)
type of connectable conductor cross-sections	
• solid	0.5 4 mm²
 finely stranded with core end processing 	0.5 2.5 mm²
finely stranded without core end processing	0.5 4 mm²
• for AWG cables solid	20 12
 for AWG cables stranded 	20 12
connectable conductor cross-section	
• solid	0.5 4 mm²
 finely stranded with core end processing 	0.5 4 mm²
 finely stranded without core end processing 	0.5 4 mm²
AWG number as coded connectable conductor cross section	
• solid	20 12
• stranded	20 14
Installation/ mounting/ dimensions	
mounting position	any
fastening method	screw and snap-on mounting onto 35 mm DIN rail
height	100 mm

width	22.5 mm	
depth	90 mm	
required spacing		
 with side-by-side mounting 		
— forwards	0 mm	
— backwards	0 mm	
— upwards	0 mm	
— downwards	0 mm	
— at the side	0 mm	
 for grounded parts 		
— forwards	0 mm	
— backwards	0 mm	
— upwards	0 mm	
— at the side	0 mm	
— downwards	0 mm	
for live parts		
— forwards	0 mm	
— backwards	0 mm	
— upwards	0 mm	
— downwards	0 mm	
— at the side	0 mm	
Ambient conditions		
installation altitude at height above sea level maximum	2 000 m	
ambient temperature		
 during operation 	-25 +60 °C	
during storage	-40 +85 °C	
during transport	-40 +85 °C	
relative humidity during operation	10 95 %	
Approvals Certificates		
General Product Approval	EMC Declaration of Conformity	

Confirmation











Test Certificates

Marine / Shipping

Type Test Certificates/Test Report











Marine / Shipping

other



Confirmation

Further information

Siemens has decided to exit the Russian market (see here).

https://press.siemens.com/global/en/pressrelease/siemens-wind-down-russian-business

Siemens is working on the renewal of the current EAC certificates.

Please contact your local Siemens office on the status of validity of the EAC certification if you intend to import or offer to supply these products to an EAC relevant market (other than the sanctioned EAEU member states Russia or Belarus).

Information on the packaging

https://support.industry.siemens.com/cs/ww/en/view/109813875

Information- and Downloadcenter (Catalogs, Brochures,...)

https://www.siemens.com/ic10

Industry Mall (Online ordering system)

https://mall.industry.siemens.com/mall/en/en/Catalog/product?mlfb=3RP2505-2BW30-0AX0

Cax online generator

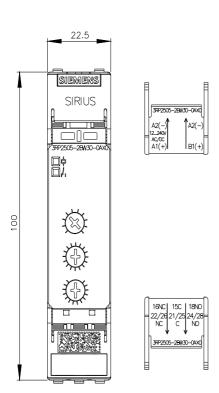
Service&Support (Manuals, Certificates, Characteristics, FAQs,...)

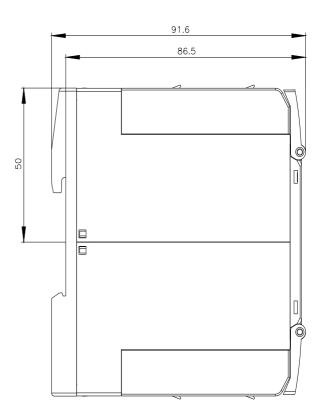
https://support.industry.siemens.com/cs/ww/en/ps/3RP2505

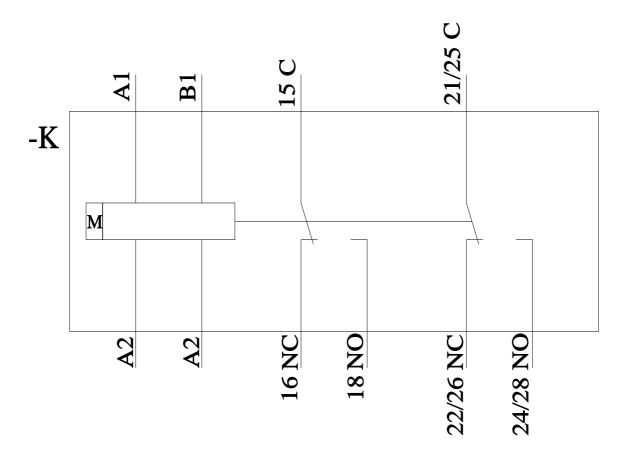
Image database (product images, 2D dimension drawings, 3D models, device circuit diagrams, EPLAN macros, ...) http://www.automation.siemens.com/bilddb/cax de.aspx?mlfb=3RP2505-2BW30-0AX0&lang=en

Characteristic: Derating

https://support.industry.siemens.com/cs/ww/en/ps/3RP2505-2BW30-0AX0/manual







last modified: 8/11/2023 🖸