SIEMENS

Data sheet 3RP2505-2BB30



Timing relay, Multifunction 2 change-over contacts, 27 functions 7 time ranges (0.05 s...100 h) 24 V AC/DC at 50/60 Hz AC with LED Spring-type terminal (pushin)

product brand name	SIRIUS
product designation	timing relay
design of the product	27 functions
product type designation	3RP25
General technical data	
product component	
 relay output 	Yes
semi-conductor output	No
product extension required remote control	No
product extension optional remote control	No
power loss [W] maximum	2 W
insulation voltage for overvoltage category III according to IEC 60664 with degree of pollution 3 rated value	300 V
test voltage for isolation test	2.5 kV
degree of pollution	3
surge voltage resistance rated value	4 000 V
protection class IP	IP20
shock resistance according to IEC 60068-2-27	11g / 15 ms
mechanical service life (operating cycles) typical	10 000 000
electrical endurance (operating cycles) at AC-15 at 230 V typical	100 000
adjustable time	0.05 s 100 h
relative setting accuracy relating to full-scale value	5 %; +/-
thermal current	5 A
minimum ON period	35 ms
recovery time	150 ms
reference code according to IEC 81346-2	K
relative repeat accuracy	1 %; +/-
influence of the surrounding temperature	1% in the whole temperature range to the set runtime
power supply influence	1% in the whole voltage range to the set runtime
Substance Prohibitance (Date)	09/12/2014
SVHC substance name	Blei - 7439-92-1 Bleimonoxid (Bleioxid) - 1317-36-8
Control circuit/ Control	
type of voltage of the control supply voltage	AC/DC
control supply voltage 1 at AC	
• at 50 Hz rated value	24 V
at 60 Hz rated value	24 V
control supply voltage frequency 1	50 60 Hz
control supply voltage 1	
 at DC rated value 	24 V

operating range factor control supply voltage rated value at DC	
• initial value	0.85
• full-scale value	1.1
operating range factor control supply voltage rated value at AC at 50 Hz	
• initial value	0.85
full-scale value	1.1
operating range factor control supply voltage rated value at AC at 60 Hz	
initial value	0.85
full-scale value	1.1
inrush current peak	
• at 24 V	2 A
duration of inrush current peak	1 ms
Switching Function	
switching function	
ON-delay	Yes
 ON-delay/instantaneous contact 	Yes
passing make contact	Yes
 passing make contact/instantaneous contact 	Yes
OFF delay	No
switching function	
 flashing symmetrically with interval start/instantaneous 	Yes
 flashing symmetrically with interval start 	Yes
 flashing symmetrically with pulse start/instantaneous 	Yes
flashing symmetrically with pulse start	Yes
flashing asymmetrically with interval start	No
flashing asymmetrically with pulse start	No
switching function	
star-delta circuit with delay time	No Van
star-delta circuit switching function with control signal	Yes
additive ON-delay	Yes
passing break contact	Yes
passing break contact/instantaneous	Yes
OFF delay	Yes
OFF delay/instantaneous	Yes
pulse delayed	Yes
pulse delayed/instantaneous	Yes
• pulse-shaping	Yes
pulse-shaping/instantaneous	Yes
additive ON-delay/instantaneous	Yes
ON-delay/OFF-delay/instantaneous	Yes
passing make contact	Yes
passing make contact/instantaneous contact	Yes
switching function of interval relay with control signal	
 retrotriggerable with deactivated control signal/instantaneous contact 	Yes
 retrotriggerable with switched-on control signal 	Yes
 retrotriggerable with switched-on control signal/instantaneous contact 	Yes
retriggerable with deactivated control signal	Yes
design of the control terminal non-floating	Yes
Short-circuit protection	
design of the fuse link for short-circuit protection of the auxiliary switch required	fuse gL/gG: 4 A
Auxiliary circuit	
material of switching contacts	AgSnO2
number of NC contacts	
delayed switching	0

instantaneous contact	0		
number of NO contacts			
delayed switching	0		
instantaneous contact	0		
number of CO contacts			
 delayed switching 	2		
• instantaneous contact	0		
operational current of auxiliary contacts at AC-15			
• at 24 V	3 A		
● at 250 V	3 A		
operational current of auxiliary contacts at DC-13			
• at 24 V	1 A		
● at 125 V	0.2 A		
• at 250 V	0.1 A		
operating frequency with 3RT2 contactor maximum	5 000 1/h		
contact reliability of auxiliary contacts	one incorrect switching operation of 100 million switching operations (17 V, 5		
	mA)		
contact rating of auxiliary contacts according to UL	R300 / B300		
switching capacity current with inductive load	0.01 3 A		
Inputs/ Outputs			
product function			
 at the relay outputs switchover delayed/without delay 	Yes		
non-volatile	No		
Electromagnetic compatibility			
EMC emitted interference according to IEC 61812-1	ambience A (industrial sector)		
EMC immunity according to IEC 61812-1	corresponds to degree of severity 3		
conducted interference			
 due to burst according to IEC 61000-4-4 	2 kV network connection / 1 kV control connection		
 due to conductor-earth surge according to IEC 61000-4-5 	2 kV		
 due to conductor-conductor surge according to IEC 61000-4-5 	1 kV		
field-based interference according to IEC 61000-4-3	10 V/m		
electrostatic discharge according to IEC 61000-4-2	4 kV contact discharge / 8 kV air discharge		
Safety related data			
category according to EN 954-1	none		
protection class IP on the front according to IEC 60529	IP20		
type of insulation	Basic insulation		
Connections/ Terminals			
product component removable terminal for auxiliary and control circuit	Yes		
type of electrical connection for auxiliary and control circuit	spring-loaded terminals (push-in)		
type of connectable conductor cross-sections			
• solid	0.5 4 mm²		
 finely stranded with core end processing 	0.5 2.5 mm²		
 finely stranded without core end processing 	0.5 4 mm²		
 for AWG cables solid 	20 12		
for AWG cables stranded	20 12		
connectable conductor cross-section			
• solid	0.5 4 mm²		
 finely stranded with core end processing 	0.5 2.5 mm ²		
finely stranded without core end processing	0.5 4 mm²		
AWG number as coded connectable conductor cross section			
• solid	20 12		
• stranded	20 12		
Installation/ mounting/ dimensions			
mounting position	any		
fastening method	screw and snap-on mounting onto 35 mm DIN rail		
height	100 mm		
width	22.5 mm		
depth	90 mm		
required spacing			

General Product Approval		EMC	Declaration of Con-
Approvals Certificates			
relative humidity during operation	10 95 %		
during transport	-40 +85 °C		
during storage	-40 +85 °C		
during operation	-25 +60 °C		
ambient temperature			
installation altitude at height above sea level maximum	2 000 m		
Ambient conditions			
— at the side	0 mm		
— downwards	0 mm		
— upwards	0 mm		
— backwards	0 mm		
— forwards	0 mm		
for live parts			
— downwards	0 mm		
— at the side	0 mm		
— upwards	0 mm		
— backwards	0 mm		
— forwards	0 mm		
for grounded parts	O MM		
— downwards — at the side	0 mm 0 mm		
— upwards	0 mm		
— backwards	0 mm		
— forwards	0 mm		
 with side-by-side mounting 			

Confirmation

General Product Approval









EMC



formity

Declaration of Conformity

Test Certificates

Marine / Shipping



Type Test Certificates/Test Report









Marine / Shipping

other





Confirmation

Siemens has decided to exit the Russian market (see here).

 $\underline{\text{https://press.siemens.com/global/en/pressrelease/siemens-wind-down-russian-business}}$

Siemens is working on the renewal of the current EAC certificates.

Please contact your local Siemens office on the status of validity of the EAC certification if you intend to import or offer to supply these products to an EAC relevant market (other than the sanctioned EAEU member states Russia or Belarus).

Information on the packaging

com/cs/ww/en/view/109813875

Information- and Downloadcenter (Catalogs, Brochures,...)

Industry Mall (Online ordering system)

https://mall.industry.siemens.com/mall/en/en/Catalog/product?mlfb=3RP2505-2BB30

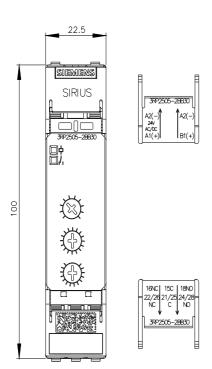
Cax online generator

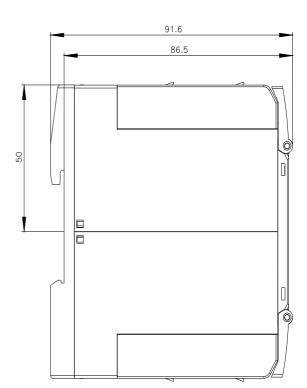
iemens.com/WW/CAXorder/default.aspx?lang=en&mlfb=3RP2505-2BB30

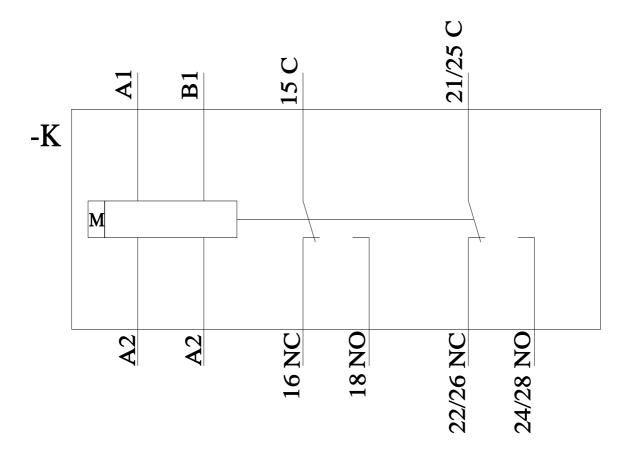
Service&Support (Manuals, Certificates, Characteristics, FAQs,...)

Image database (product images, 2D dimension drawings, 3D models, device circuit diagrams, EPLAN macros, ...) http://www.automation.siemens.com/bilddb/cax de.aspx?mlfb=3RP2505-2BB30&lang=en

Characteristic: Derating
https://support.industry.siemens.com/cs/ww/en/ps/3RP2505-2BB30/manual







last modified: 8/7/2023 🖸