SIEMENS

Data sheet



SIRIUS motor starter M200D AS-i communication: AS-Interface reversing starter standard mechanical switching AC-3, 5.5 kW / 400 V 1.5 A...12.00 A electronic overload protection thermistor: thermoclick / PTC without brake contact 4 DI / 1 DO AS-i Han Q4/2 - Han Q8/0

product brand name	SIRIUS
product designation	Motor starters
design of the product	reversing starter
product type designation	M200D
product function	
on-site operation	No
 control circuit interface to parallel wiring 	No
insulation voltage rated value	500 V
degree of pollution	3
surge voltage resistance rated value	6 000 V
maximum permissible voltage for protective separation	
 between main and auxiliary circuit 	400 V
 between control and auxiliary circuit 	24 V
protection class IP	IP65
shock resistance	12g / 11 ms
mechanical service life (operating cycles) of the main contacts typical	10 000 000
type of assignment	1
certificate of suitability	CE
Substance Prohibitance (Date)	07/01/2006
SVHC substance name	Blei - 7439-92-1 Bleimonoxid (Bleioxid) - 1317-36-8 2,2',6,6'-Tetrabrom-4,4'-isopropylidendi - 79-94-7
product function	
direct start	No
reverse starting	Yes
product component motor brake output	No
product feature	
 brake control with 230 V AC 	No
 brake control with 400 V AC 	No
 brake control with 24 V DC 	No
 brake control with 180 V DC 	No
 brake control with 500 V DC 	No
product extension braking module for brake control	No
product function short circuit protection	Yes
design of short-circuit protection	circuit-breakers
maximum short-circuit current breaking capacity (Icu)	
• at 400 V rated value	50 000 A
at 500 V rated value	50 000 A
EMC emitted interference according to IEC 60947-1	CISPR11, ambience A (industrial sector)
EMC immunity according to IEC 60947-1	corresponds to degree of severity 3, ambience A (industrial sector)

conducted interference	
due to burst according to IEC 61000-4-4	2 kV network connection / 1 kV control connection
due to conductor-earth surge according to IEC 61000-4-5	2 kV
due to conductor-conductor surge according to IEC	1 kV
61000-4-5	
touch protection against electrical shock	finger-safe
Main circuit	
number of poles for main current circuit	3
design of the switching contact	electromechanical
adjustable current response value current of the current- dependent overload release	1.5 12 A
type of the motor protection	full motor protection
operating voltage rated value	200 440 V
operational current	
 at AC at 400 V rated value 	12 A
at AC-3 at 400 V rated value	12 A
operating power	
• at AC-3	
— at 400 V rated value	5.5 kW
— at 500 V rated value	5 500 W
• at AC-3e	
— at 400 V rated value	6 kW
— at 500 V rated value	5.5 kW
product function	
digital inputs parameterizable	Yes
digital outputs parameterizable	Yes
number of digital inputs	4
number of sockets	
 for digital output signals 	1
for digital input signals	4
number of digital outputs	1
Supply voltage	
type of voltage of the supply voltage	DC
supply voltage 1 at DC	24 V
supply voltage 1 at DC rated value	30 V
minimum permissible	26.5 V
maximum permissible	31.6 V
Control circuit/ Control	
type of voltage of the control supply voltage	DC
control supply voltage at DC rated value	20.4 28.8 V
control supply voltage 1	
at DC rated value	24 V
at DC rated value	20.4 28.8 V
• at DC	20.4 28.8 V
control current at DC	
 in standby mode of operation 	100 mA
during operation	0.6 A
power loss [W] in auxiliary and control circuit	
 in switching state OFF with bypass circuit 	2.0736 W
 in switching state ON with bypass circuit 	4.1184 W
Response times	
ON-delay time	85 ms
OFF-delay time	65 ms
mounting position	vertical, horizontal, flat
• recommended	horizontal
fastening method	screw fixing
	215 mm
height	
height width	294 mm
	294 mm 159 mm
width	

ambient temperature	
during operation	-25 +55 °C
during storage	-40 +70 °C
	-40 +70 °C
during transport relative humidity during operation	10 95 %
protocol is supported	10 93 /0
•	No
PROFIBUS DP protocol PROFINET protocol	No
PROFINET protocol design of the interface	INU
	Yes
AS-Interface protocol DROFINET protocol	
PROFINET protocol PROFINES PRopretocol	No No
PROFIBUS DP protocol Product function bus communication	
product function bus communication	Yes
protocol is supported AS-Interface protocol	Yes
product function control circuit interface with IO link	No Months
type of electrical connection of the communication interface	M12 plug
type of electrical connection	I 100 00570 HAN 04/0
for main current circuit	plug according to ISO 23570, HAN Q4/2
for auxiliary and control circuit	connector
type of electrical connection	
1 for digital input signals	M12 socket
1 for digital output signals	M12 socket
2 for digital input signals	M12 socket
3 for digital input signals	M12 socket
4 for digital input signals	M12 socket
type of electrical connection	
at the manufacturer-specific device interface	optical interface
for device addressing	M12 plug
for supply voltage line-side	M12 plug
full-load current (FLA) for 3-phase AC motor at 480 V rated value	11 A
yielded mechanical performance [hp]	
• for 3-phase AC motor	
— at 220/230 V rated value	3 hp
— at 460/480 V rated value	7.5 hp
— at 575/600 V rated value	10 hp
operating voltage at AC at 60 Hz according to CSA and UL rated value	600 V
Partification approvale	

Certificates/ approvals

General Product Approval



Confirmation









Declaration of Conformity

Test Certificates

other





Type Test Certificates/Test Report



<u>Confirmation</u> <u>Transport</u>

Transport Information

Dangerous Good

Further information

Siemens has decided to exit the Russian market (see here).

https://press.siemens.com/global/en/pressrelease/siemens-wind-down-russian-business

Siemens is working on the renewal of the current EAC certificates.

Please contact your local Siemens office on the status of validity of the EAC certification if you intend to import or offer to supply these products to an EAC relevant market (other than the sanctioned EAEU member states Russia or Belarus).

Information on the packaging

https://support.industry.siemens.com/cs/ww/en/view/109813875

Information- and Downloadcenter (Catalogs, Brochures,...)

https://www.siemens.com/ic10

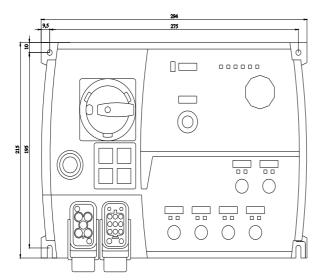
Industry Mall (Online ordering system)

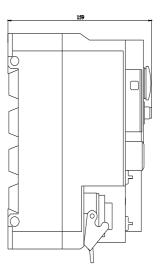
https://mall.industry.siemens.com/mall/en/en/Catalog/product?mlfb=3RK1325-6LS41-1AA0

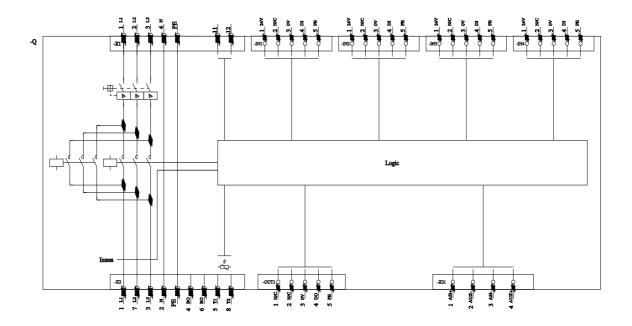
Cax online generator

Service&Support (Manuals, Certificates, Characteristics, FAQs,...) https://support.industry.siemens.com/cs/ww/en/ps/3RK1325-6LS41-1AA0

Image database (product images, 2D dimension drawings, 3D models, device circuit diagrams, EPLAN macros, ...) http://www.automation.siemens.com/bilddb/cax_de.aspx?mlfb=3RK1325-6LS41-1AA0&lang=en







last modified: 10/20/2023 🖸