

SIEMENS

Data sheet

AS-i SlimLine Compact module SC22.5, IP20, analog, 4AI-C/V spring-type terminals 4 x analog input Inputs switchable C/V Overall width 22.5 mm

3RK1207-0CG00-2AA2

product designation design of the product General technical data protection class IP design of the slave type AS-Interface slave profile ID1 code operating voltage according to AS-Interface specification product function suitable for AS-I Power24V protocol is supported AS-Interface protocol consumed current from profile conductors of the AS-Interface • at 30 V maximum • at 24 V with AS-I Power24V maximum type of address setting of AS-i slaves display version • for AS-Interface • according to EN 61346-2 • according to EN 61346-2 • according to DIN 40719 extended according to IEC 204-2 AS-Interface AS-I PT100 IP20 IP20 design of the slave type standard slave S-7.3.E F; Factory setting, changeable F; Factory setting, changeable Ves Protocol is supported AS-Interface protocol Yes 200 mA via front addressing socket K K ACCORDINATION OF THE CONTROL O	
protection class IP design of the slave type AS-Interface slave profile ID1 code operating voltage according to AS-Interface specification product function suitable for AS-i Power24V protocol is supported AS-Interface protocol consumed current from profile conductors of the AS-Interface • at 30 V maximum • at 24 V with AS-i Power24V maximum type of address setting of AS-i slaves display version • for AS-Interface • according to EN 61346-2 K	
protection class IP design of the slave type AS-Interface slave profile ID1 code operating voltage according to AS-Interface specification product function suitable for AS-i Power24V yes protocol is supported AS-Interface protocol consumed current from profile conductors of the AS-Interface • at 30 V maximum • at 24 V with AS-i Power24V maximum type of address setting of AS-i slaves display version • for AS-Interface • according to EN 61346-2 ID20 ID	
design of the slave type AS-Interface slave profile ID1 code operating voltage according to AS-Interface specification product function suitable for AS-i Power24V protocol is supported AS-Interface protocol consumed current from profile conductors of the AS-Interface • at 30 V maximum • at 24 V with AS-i Power24V maximum type of address setting of AS-i slaves display version • for AS-Interface • according to EN 61346-2 standard slave S-7.3.E F; Factory setting, changeable 7 es F; Factory setting, changeable 9 at 20 V Yes 200 mA 200 mA 250 mA type of address setting of AS-i slaves Via front addressing socket LED green/red	
AS-Interface slave profile ID1 code operating voltage according to AS-Interface specification product function suitable for AS-i Power24V protocol is supported AS-Interface protocol consumed current from profile conductors of the AS-Interface • at 30 V maximum • at 24 V with AS-i Power24V maximum type of address setting of AS-i slaves display version • for AS-Interface • according to EN 61346-2 K	
ID1 code operating voltage according to AS-Interface specification product function suitable for AS-i Power24V protocol is supported AS-Interface protocol consumed current from profile conductors of the AS-Interface • at 30 V maximum • at 24 V with AS-i Power24V maximum type of address setting of AS-i slaves display version • for AS-Interface • according to EN 61346-2 F; Factory setting, changeable 7	
operating voltage according to AS-Interface specification product function suitable for AS-i Power24V protocol is supported AS-Interface protocol consumed current from profile conductors of the AS-Interface • at 30 V maximum • at 24 V with AS-i Power24V maximum type of address setting of AS-i slaves display version • for AS-Interface • according to EN 61346-2 K	
product function suitable for AS-i Power24V protocol is supported AS-Interface protocol consumed current from profile conductors of the AS-Interface • at 30 V maximum • at 24 V with AS-i Power24V maximum type of address setting of AS-i slaves display version • for AS-Interface • according to EN 61346-2 Yes 200 mA 200 mA 250 mA type of address setting of AS-i slaves Via front addressing socket LED green/red	
protocol is supported AS-Interface protocol consumed current from profile conductors of the AS-Interface • at 30 V maximum • at 24 V with AS-i Power24V maximum type of address setting of AS-i slaves display version • for AS-Interface • according to EN 61346-2 Yes 200 mA 200 mA via front addressing socket LED green/red	
consumed current from profile conductors of the AS- Interface • at 30 V maximum • at 24 V with AS-i Power24V maximum type of address setting of AS-i slaves display version • for AS-Interface reference code • according to EN 61346-2 K	
Interface • at 30 V maximum • at 24 V with AS-i Power24V maximum type of address setting of AS-i slaves display version • for AS-Interface reference code • according to EN 61346-2 K	
 at 24 V with AS-i Power24V maximum type of address setting of AS-i slaves display version for AS-Interface reference code according to EN 61346-2 K 	
type of address setting of AS-i slaves display version of or AS-Interface reference code o according to EN 61346-2 Via front addressing socket LED green/red K	
display version	
• for AS-Interface reference code • according to EN 61346-2 K	
reference code	
• according to EN 61346-2 K	
• according to DIN 40719 extended according to IEC 204-2 A	
according to IEC 750	
shock resistance 15g / 11 ms (modules) or 10g / 11 ms (modules with device connected	-)
other information An auxiliary external feed (AUX POWER) of between 20 and 30 V DO necessary for supplying the output circuits. The auxiliary feed must complete the supplying the output circuits. The auxiliary feed must complete the supplying the output circuits. The auxiliary feed must complete the supplying the output circuits. The auxiliary feed must complete the supplying the output circuits. The auxiliary feed must complete the supplying the output circuits. The auxiliary feed must complete the supplying the output circuits.	
Digital Inputs	
number of digital inputs 0	
number of digital inputs safety-related 0	
type of connection technology 2- and 4-wire technology	
Sensor supply	
type of voltage supply for power supply AS interface, alternatively U_AUX	
ampacity of the sensor supply for all inputs at ambient temperature 40 °C	
• note 46 mA with supply via AS interface / 500 mA with supply via Uaux	
property of the sensor supply short-circuit and overload Yes resistant	
Digital Outputs	
number of digital outputs 0	
Analog inputs	
number of analog inputs 4	
signal range at the analog input 4 20 mA; +/- 20 mA; 1 5 V; +/- 10 V	
consumed current from external auxiliary voltage maximum 500 mA	

design of the sensor at the analog input is supported resistor temperature sensor	No		
product function input variable parameterizable	Yes		
A/D resolution for analog inputs/outputs	16 bit		
product function smoothing parameterizable	Yes		
set values of the interference frequency for interference voltage suppression	50 / 60 Hz		
Analog outputs			
number of analog outputs	0		
Errors/ accuracies			
relative symmetrical operational limit relating to input range/output range	1 %; full sclae		
relative symmetrical basic error limit relating to input range/output range at 25 °C	0.7 %		
symmetrical temperature error per K relating to input range/output range	0.01 %/K		
relative symmetrical linearity error relating to input range/output range	0.05 %		
relative symmetrical repeat accuracy relating to input range/output range in settled state 25 °C	0.1 %		
Device connector			
ampacity of the interface to the device connector			
• for AS-Interface	2 A		
 for external auxiliary voltage 	4 A		
Installation/ mounting/ dimensions			
fastening method	screw and snap-on mounting		
height	100 mm		
width	22.5 mm		
depth	120 mm		
Ambient conditions			
ambient temperature			
 during operation 	-25 +70 °C		
during storage	-40 +85 °C		
Connections/ Terminals			
type of electrical connection of the inputs and outputs	Spring-loaded terminals		
type of connectable conductor cross-sections			
• solid	1x (0.5 1.5 mm²), 2x (0.5 1.5 mm²)		
 finely stranded with core end processing 	1x (0,25 1,0 mm²), 2x (0,25 1,0 mm²)		
finely stranded without core end processing	1x (0.5 1.5 mm²), 2x (0.5 1.5 mm²)		
for AWG cables solid	1x (20 16), 2x (20 16)		
for AWG cables stranded	1x (20 16), 2x (20 16)		
Certificates/ approvals			
General Product Approval		EMC	Declaration of Con-



Confirmation









Declaration of Conformity

Test Certificates

Marine / Shipping



Type Test Certificates/Test Report









Marine / Shipping

other





Further information

Siemens is working on the renewal of the current EAC certificates.

Please contact your local Siemens office on the status of validity of the EAC certification if you intend to import or offer to supply these products to an EAC relevant market (other than the sanctioned EAEU member states Russia or Belarus).

Siemens has decided to exit the Russian market (see here).

https://press.siemens.com/global/en/pressrelease/siemens-wind-down-russian-business

Information on the packaging

https://support.industry.siemens.com/cs/ww/en/view/109813875

Information- and Downloadcenter (Catalogs, Brochures,...)

https://www.siemens.com/ic10

Industry Mall (Online ordering system)

https://mall.industry.siemens.com/mall/en/en/Catalog/product?mlfb=3RK1207-0CG00-2AA2

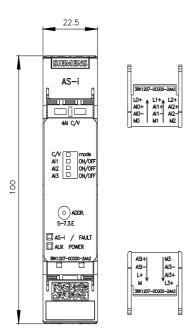
Cax online generator

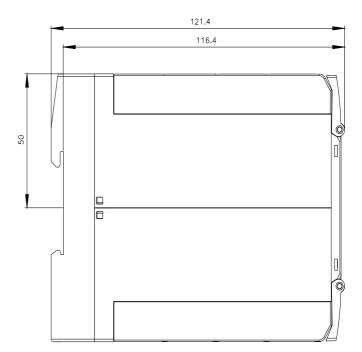
http://support.automation.siemens.com/WW/CAXorder/default.aspx?lang=en&mlfb=3RK1207-0CG00-2AA2

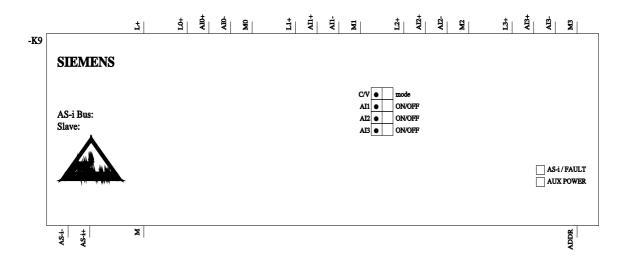
Service&Support (Manuals, Certificates, Characteristics, FAQs,...)

https://support.industry.siemens.com/cs/ww/en/ps/3RK1207-0CG00-2AA2

Image database (product images, 2D dimension drawings, 3D models, device circuit diagrams, EPLAN macros, ...) http://www.automation.siemens.com/bilddb/cax_de.aspx?mlfb=3RK1207-0CG00-2AA2&lang=en







last modified: 8/11/2023 🖸